# Metcom 7

## **COMMERCIAL VERTICAL CLADDING**

#### DETAIL LIST

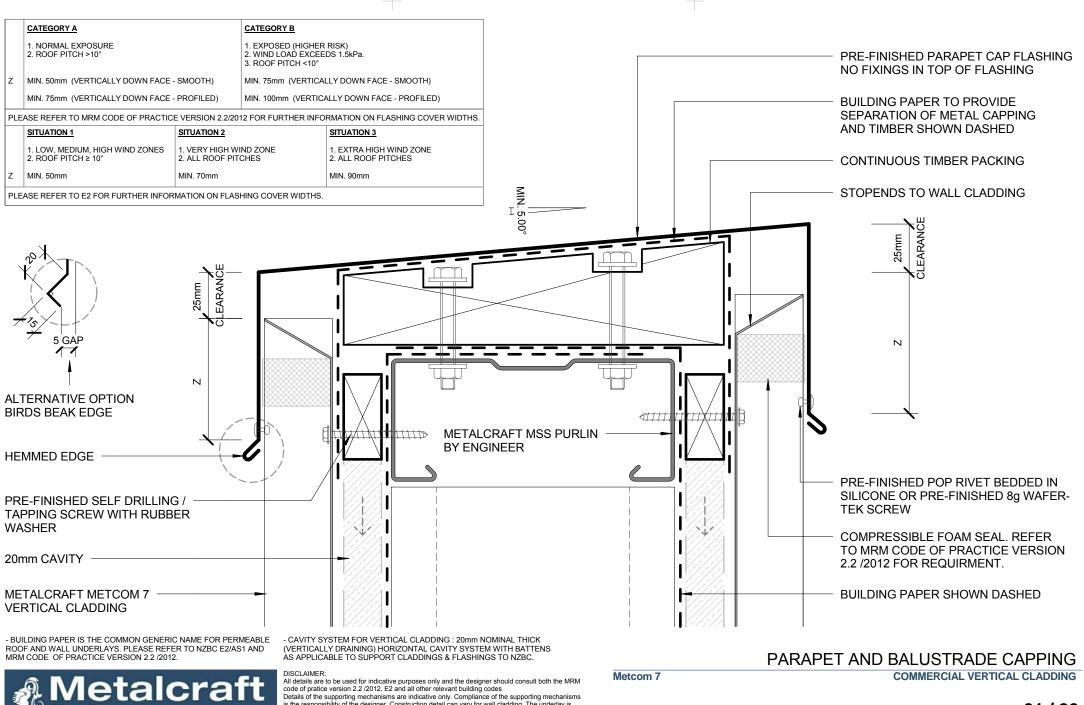
- 00 / 20 COVER SHEET 01 / 20 PARAPET AND BALUSTRADE CAPPING 02/20 SOFFIT 03 / 20 FLUSH WINDOW HEAD FLUSH WINDOW SILL 04 / 20 05/20 FLUSH WINDOW JAMB 06 / 20 RECESSED WINDOW HEAD 07 / 20 **RECESSED WINDOW SILL** 08/20 RECESSED WINDOW JAMB 09/20 **BUTT WINDOW HEAD** 10/20 BUTT WINDOW SILL 11/20 **BUTT WINDOW JAMB** 12/20 **METERBOX HEAD** 13/20 METERBOX SILL 14/20 METERBOX JAMB 15/20 **INTERNAL CORNER** EXTERNAL CORNER 16/20 17/20 SOAKER FLASHING **BOTTOM OF CLADDING (FLUSH)** 18/20 **BOTTOM OF CLADDING (RECESSED)** 19/20
- 20 / 20 **3D WINDOW FLASHINGS**

CVMCM7

0800 ROOFNZ (0800 766 369) www.metalcraftroofing.co.nz

Architectural / Specification Enquiries Ph: 09 274 0408 Mobile: 027 603 1096 Email: Frances.charles@unitedindustries.co.nz



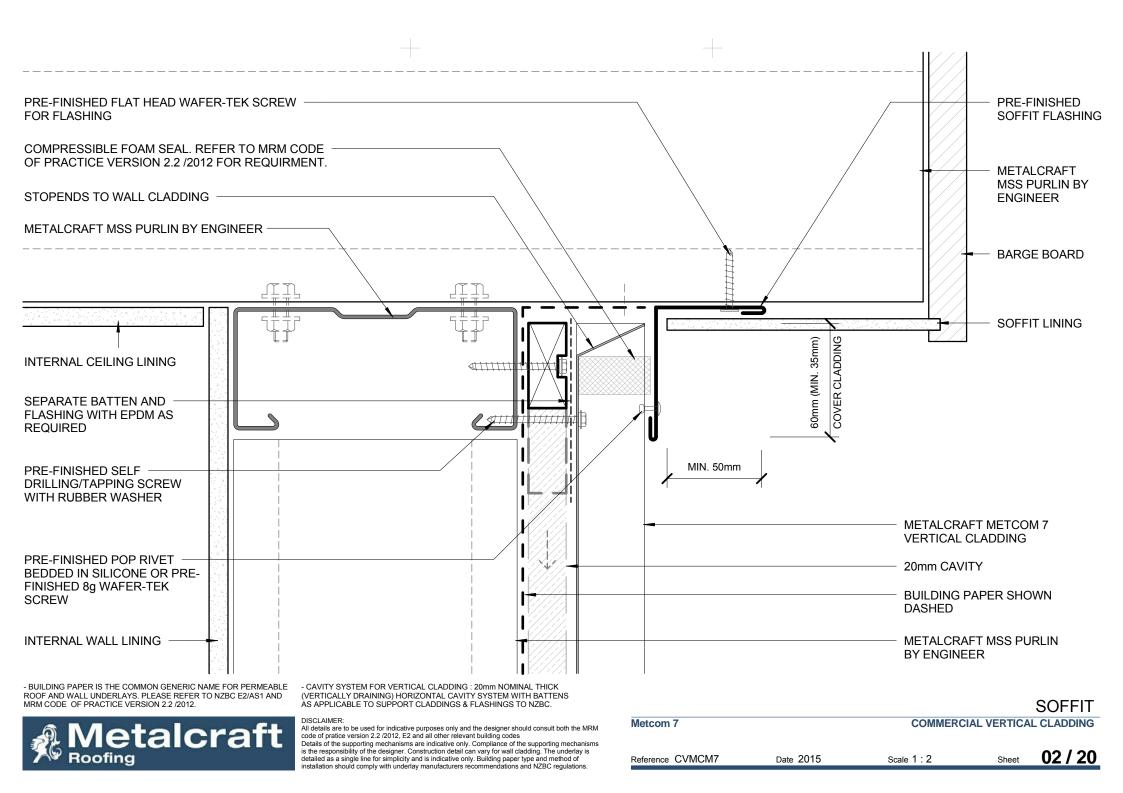


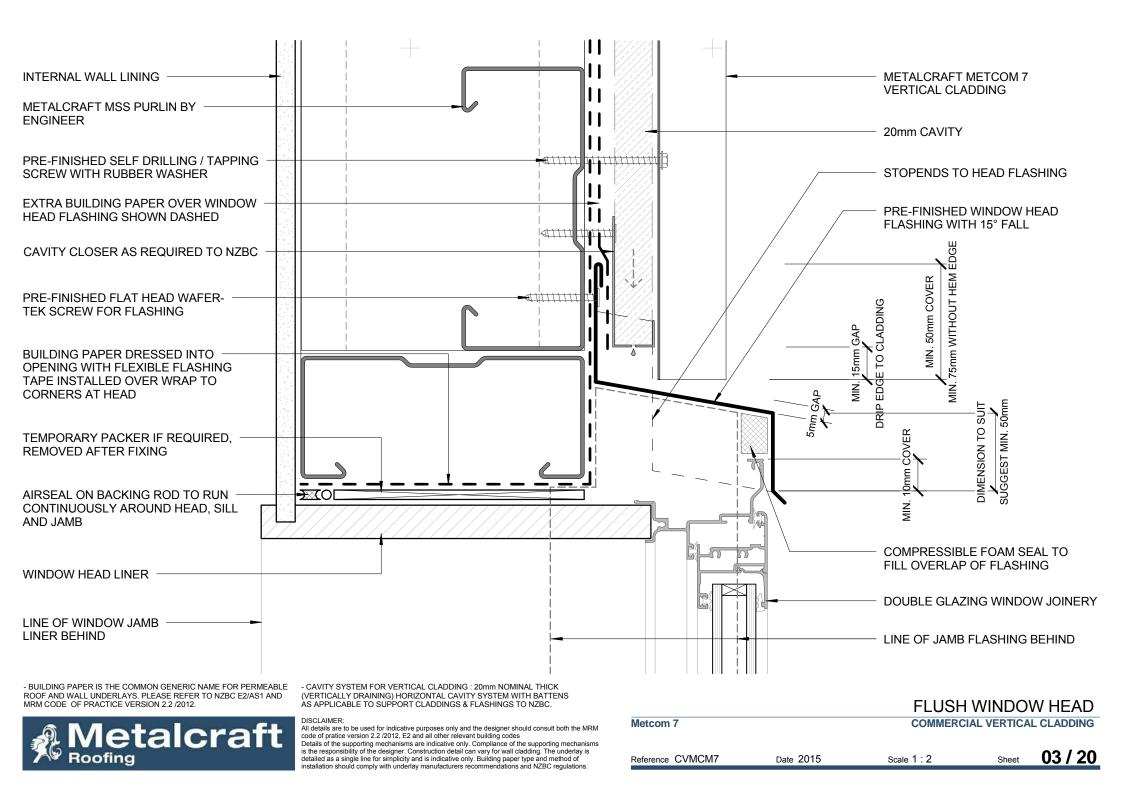
Details of the supporting mechanisms are indicative only. Compliance of the supporting mechanism is the responsibility of the designer. Construction detail can vary for wall cladding. The underlay is detailed as a single line for simplicity and is indicative only. Building paper type and method of installation should comply with underlay manufacturers recommendations and NZBC regulations.

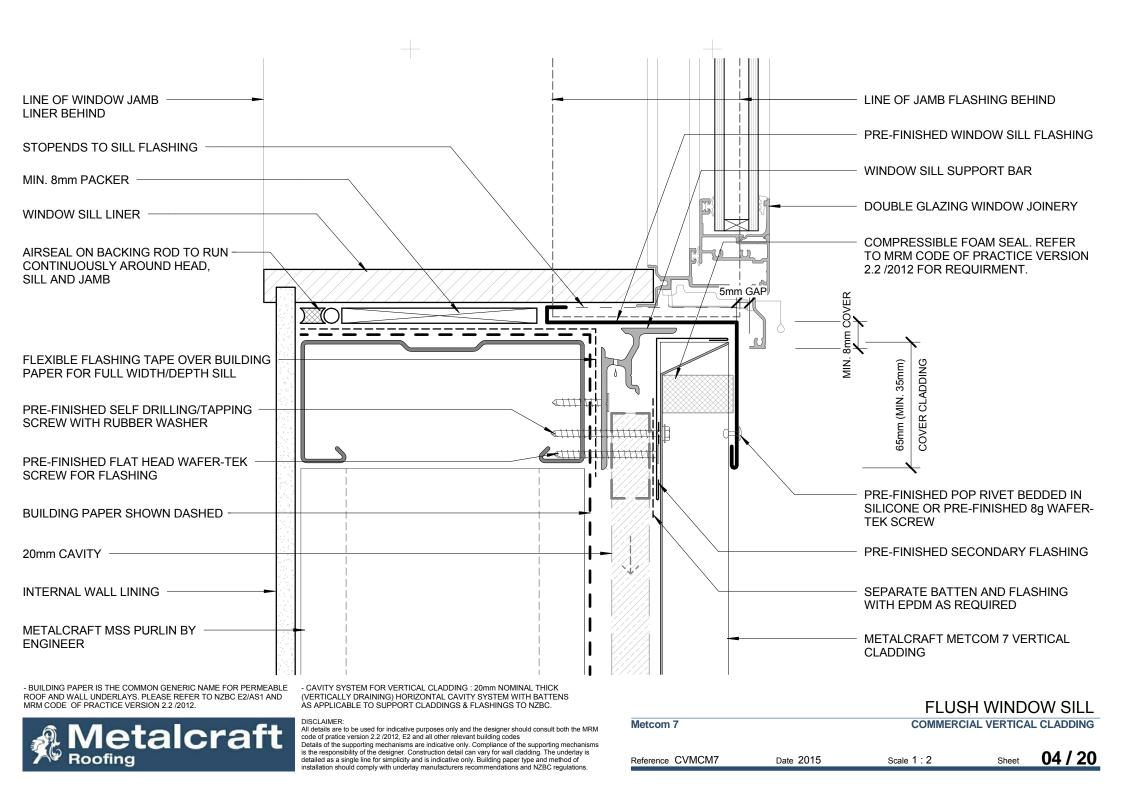
Roofing

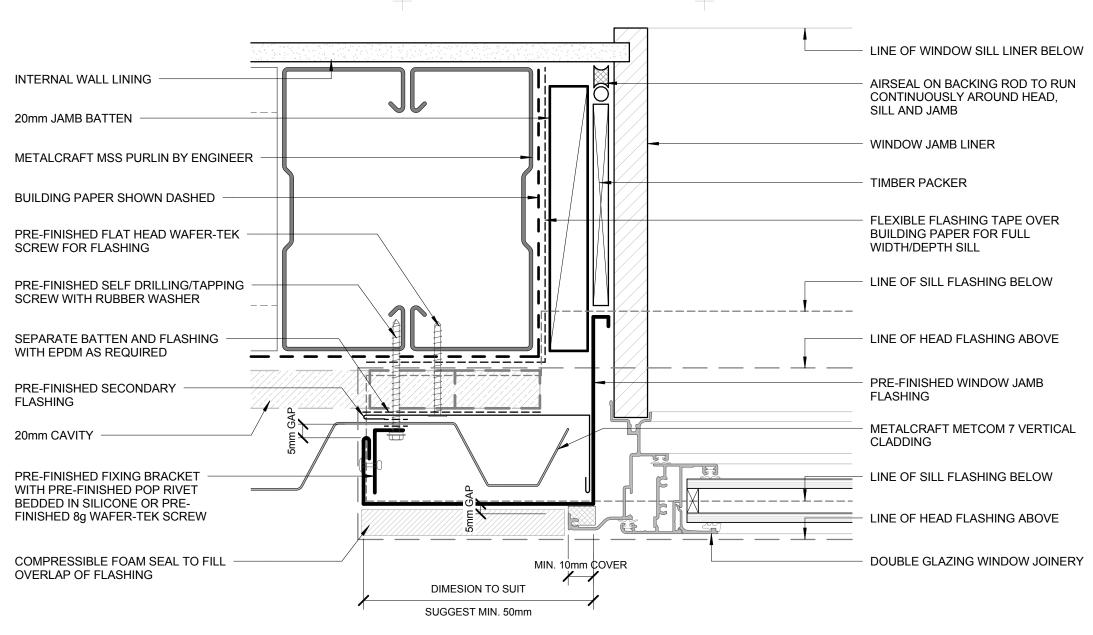
Reference CVMCM7	Date 2015	Scale 1:2	Sheet

01 / 20









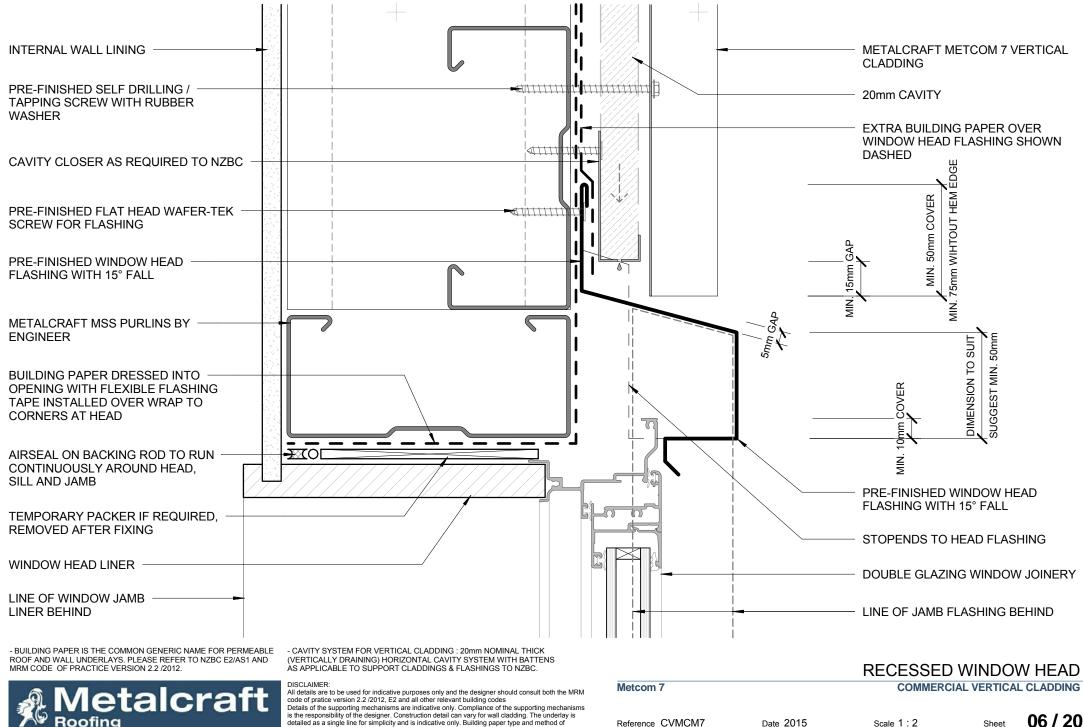
- BUILDING PAPER IS THE COMMON GENERIC NAME FOR PERMEABLE ROOF AND WALL UNDERLAYS. PLEASE REFER TO NZBC E2/AS1 AND MRM CODE OF PRACTICE VERSION 2.2 (2012.

 - CAVITY SYSTEM FOR VERTICAL CLADDING : 20mm NOMINAL THICK (VERTICALLY DRAINING) HORIZONTAL CAVITY SYSTEM WITH BATTENS AS APPLICABLE TO SUPPORT CLADDINGS & FLASHINGS TO NZBC.



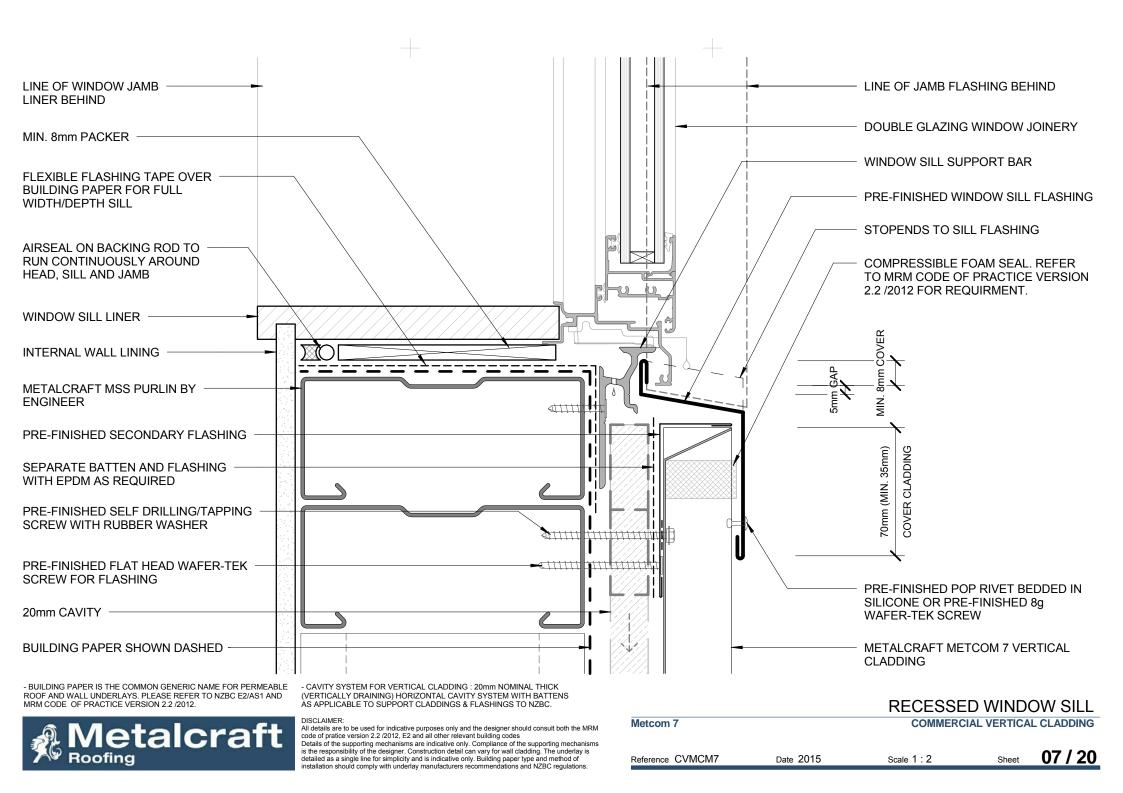
DISCLAIMER: All details are to be used for indicative purposes only and the designer should consult both the MRM code of pratice version 2.2 /2012, E2 and all other relevant building codes Details of the supporting mechanisms are indicative only. Compliance of the supporting mechanisms is the responsibility of the designer. Construction detail can vary for wall cladding. The underlay is detailed as a single line for simplicity and is indicative only. Building paper type and method of installation should comply with underlay manufacturers recommendations and NZBC regulations.

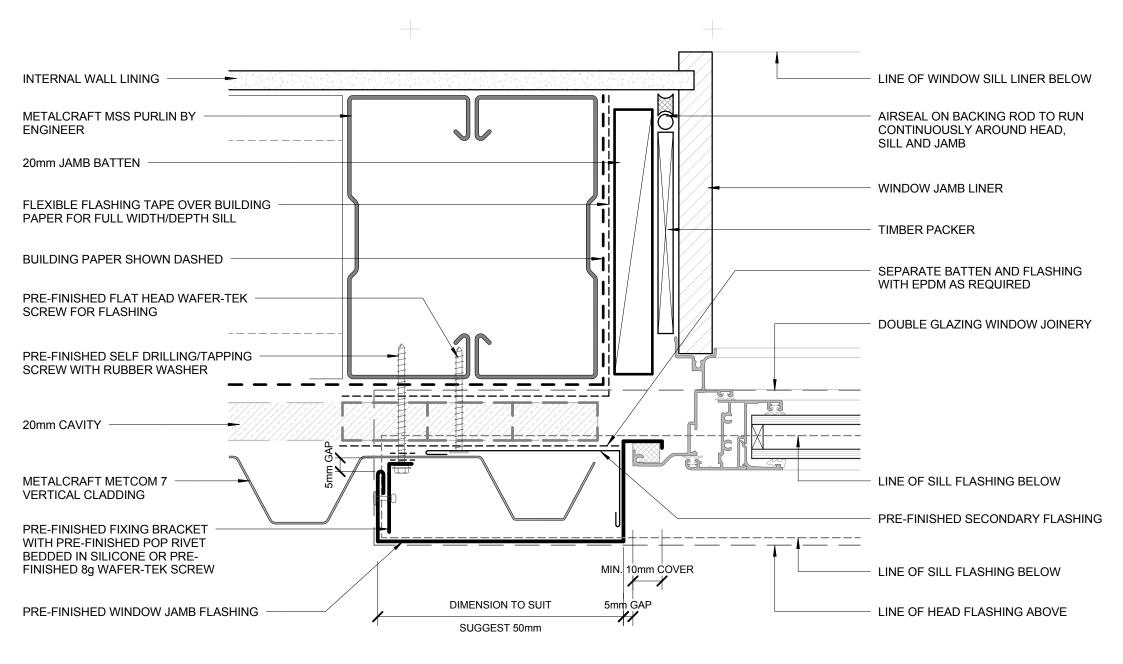
		FLUSH	I WINDO	W JAMB
Metcom 7 COMMERCIAL VERTICAL CLADDING				L CLADDING
Reference CVMCM7	Date 2015	Scale 1 : 2	Sheet	05 / 20



is the responsibility of the designer. Construction detail can vary for wall cladding. The underlay is detailed as a single line for simplicity and is indicative only. Building paper type and method of installation should comply with underlay manufacturers recommendations and NZBC regulations

Scale 1:2	Sheet	06 /





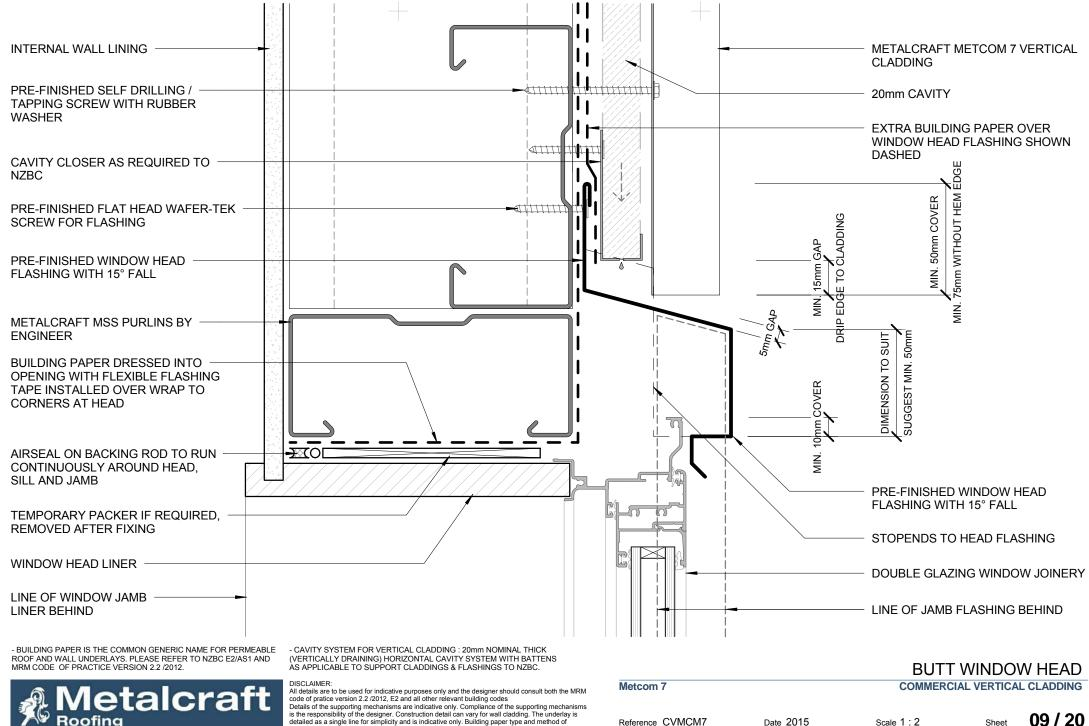
- BUILDING PAPER IS THE COMMON GENERIC NAME FOR PERMEABLE ROOF AND WALL UNDERLAYS. PLEASE REFER TO NZBC E2/AS1 AND MRM CODE OF PRACTICE VERSION 2.2 /2012.  CAVITY SYSTEM FOR VERTICAL CLADDING : 20mm NOMINAL THICK (VERTICALLY DRAINING) HORIZONTAL CAVITY SYSTEM WITH BATTENS AS APPLICABLE TO SUPPORT CLADDINGS & FLASHINGS TO NZBC.

DISCLAIMER:

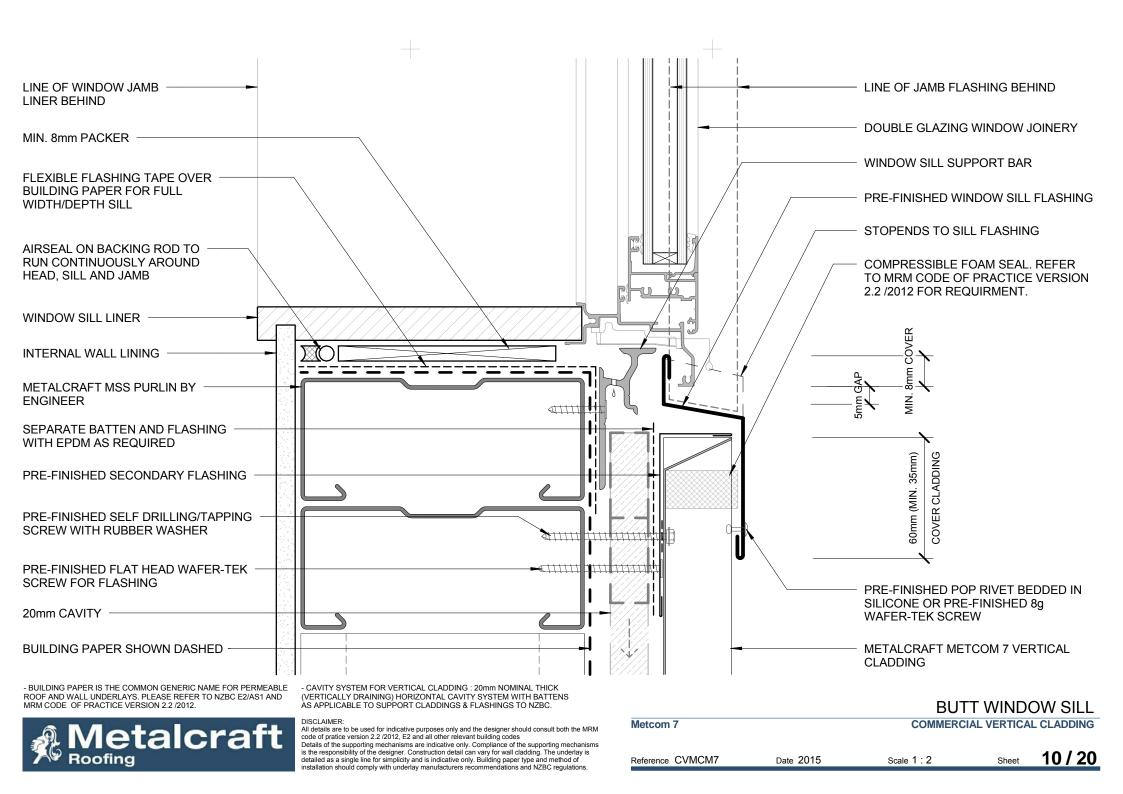


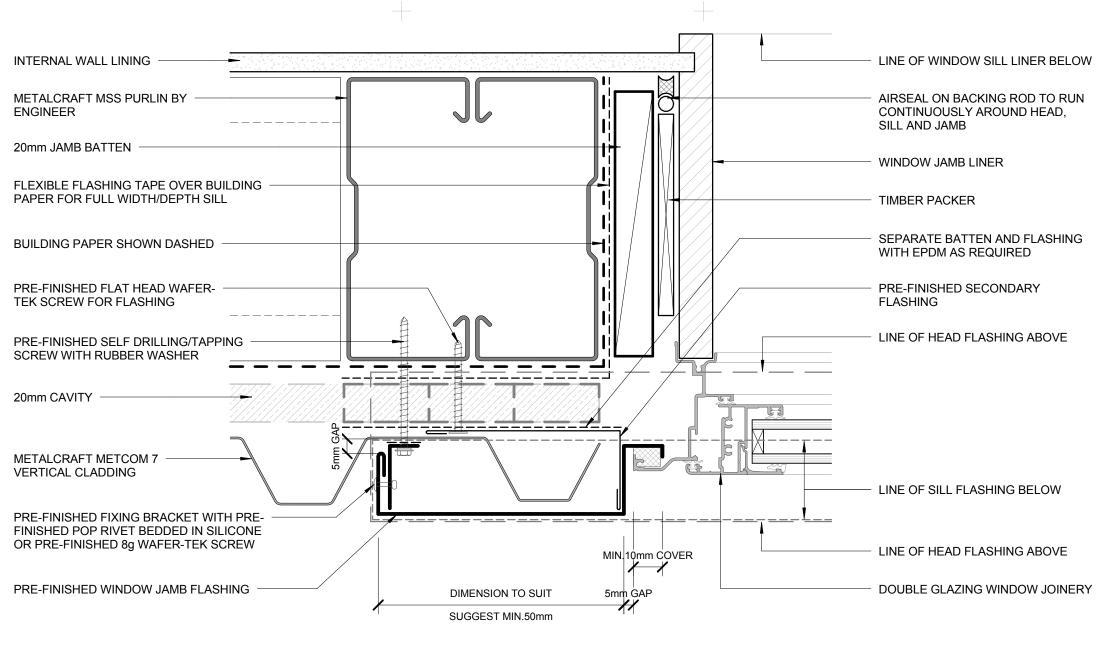
All details are to be used for indicative purposes only and the designer should consult both the MRM code of pratice version 2.2 /2012, E2 and all other relevant building codes Details of the supporting mechanisms are indicative only. Compliance of the supporting mechanisms is the responsibility of the designer. Construction detail can vary for wall cladding. The underlay is detailed as a single line for simplicity and is indicative only. Building paper type and method of installation should comply with underlay manufacturers recommendations and NZBC regulations.

		RECESSED	) WINDO	W JAMB
Metcom 7	COMMERCIAL VERTICAL CLADDING			L CLADDING
Reference CVMCM7	Date 2015	Scale 1 : 2	Sheet	08 / 20



detailed as a single line for simplicity and is indicative only. Building paper type and method of installation should comply with underlay manufacturers recommendations and NZBC regulations



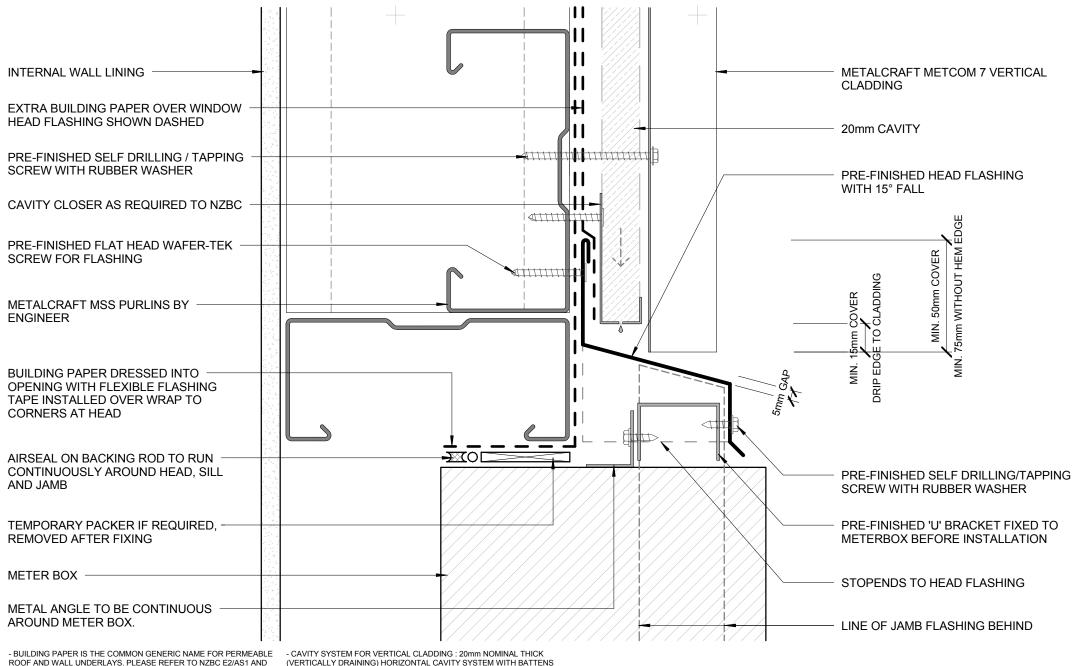


 BUILDING PAPER IS THE COMMON GENERIC NAME FOR PERMEABLE ROOF AND WALL UNDERLAYS. PLEASE REFER TO NZBC E2/AS1 AND MRM CODE OF PRACTICE VERSION 2.2 /2012.  CAVITY SYSTEM FOR VERTICAL CLADDING : 20mm NOMINAL THICK (VERTICALLY DRAINING) HORIZONTAL CAVITY SYSTEM WITH BATTENS AS APPLICABLE TO SUPPORT CLADDINGS & FLASHINGS TO NZBC.



DISCLAIMER: All details are to be used for indicative purposes only and the designer should consult both the MRM code of pratice version 2.2 /2012, E2 and all other relevant building codes Details of the supporting mechanisms are indicative only. Compliance of the supporting mechanisms is the responsibility of the designer. Construction detail can vary for wall cladding. The underlay is detailed as a single line for simplicity and is indicative only. Building paper type and method of installation should comply with underlay manufacturers recommendations and NZBC regulations.

		BUTT	WINDO	w Jamb
Metcom 7		COMMERCIAL VERTICAL CLADDING		
Reference CVMCM7	Date 2015	Scale 1 : 2	Sheet	11 / 20



ROOF AND WALL UNDERLAYS. PLEASE REFER TO NZBC E2/AS1 AND MRM CODE OF PRACTICE VERSION 2.2 /2012.

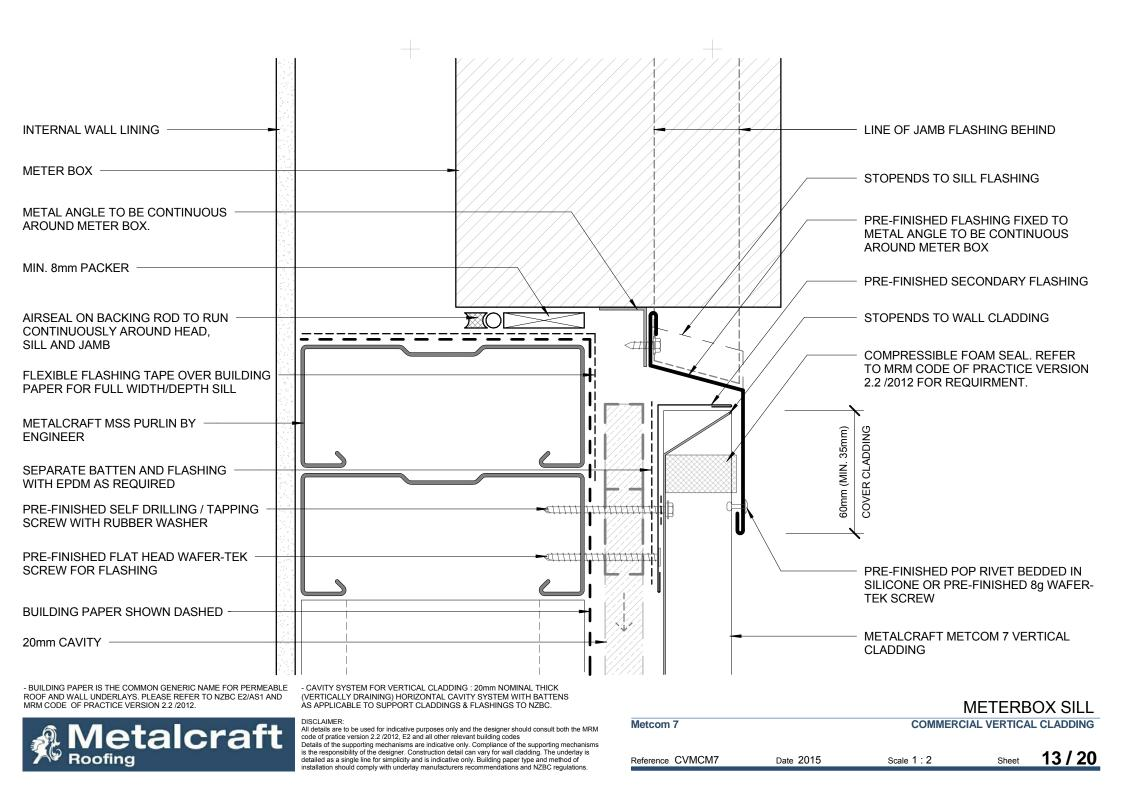


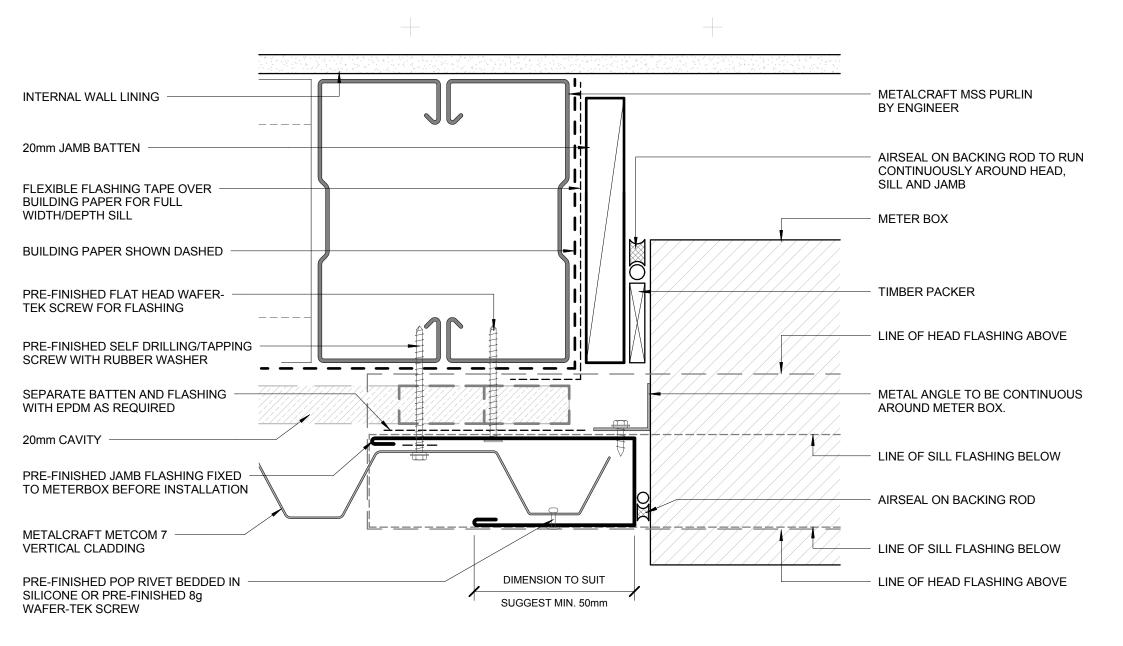
DISCLAIMER: All details are to be used for indicative purposes only and the designer should consult both the MRM code of pratice version 2.2 /2012, E2 and all other relevant building codes

AS APPLICABLE TO SUPPORT CLADDINGS & FLASHINGS TO NZBC.

Details of the supporting mechanisms are indicative only. Compliance of the supporting mechanisms is the responsibility of the designer. Construction detail can vary for wall cladding. The underlay is detailed as a single line for simplicity and is indicative only. Building paper type and method of installation should comply with underlay manufacturers recommendations and NZBC regulations.

		Μ	ETERBO	X HEAD
Metcom 7	COMMERCIAL VERTICAL CLADDING			
Reference CVMCM7	Date 2015	Scale 1:2	Sheet	12 / 20





- BUILDING PAPER IS THE COMMON GENERIC NAME FOR PERMEABLE ROOF AND WALL UNDERLAYS. PLEASE REFER TO NZBC E2/AS1 AND MRM CODE OF PRACTICE VERSION 2.2 /2012.

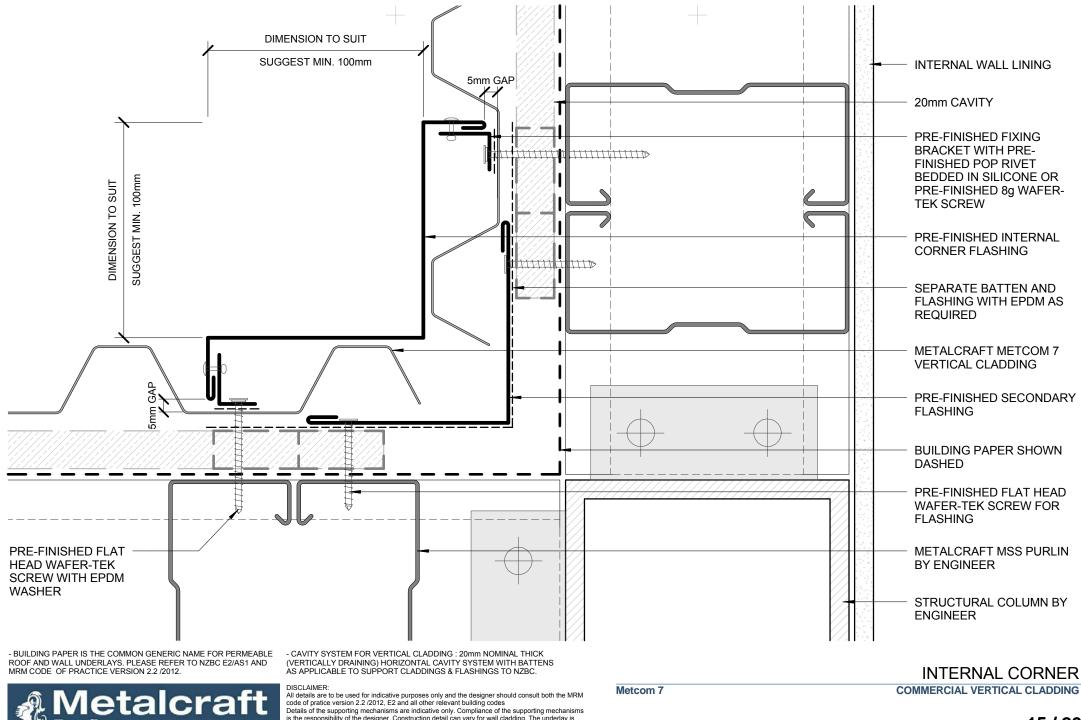
 - CAVITY SYSTEM FOR VERTICAL CLADDING : 20mm NOMINAL THICK (VERTICALLY DRAINING) HORIZONTAL CAVITY SYSTEM WITH BATTENS AS APPLICABLE TO SUPPORT CLADDINGS & FLASHINGS TO NZBC.



DISCLAIMER:

All details are to be used for indicative purposes only and the designer should consult both the MRM code of pratice version 2.2 /2012, E2 and all other relevant building codes Details of the supporting mechanisms are indicative only. Compliance of the supporting mechanisms is the responsibility of the designer. Construction detail can vary for wall cladding. The undertay is detailed as a single line for simplicity and is indicative only. Building poer type and method of installation should comply with underlay manufacturers recommendations and NZBC regulations.

		Μ	IETERBC	DX JAMB
Metcom 7	COMMERCIAL VERTICAL CLADDING			L CLADDING
Reference CVMCM7	Date 2015	Scale 1:2	Sheet	14 / 20

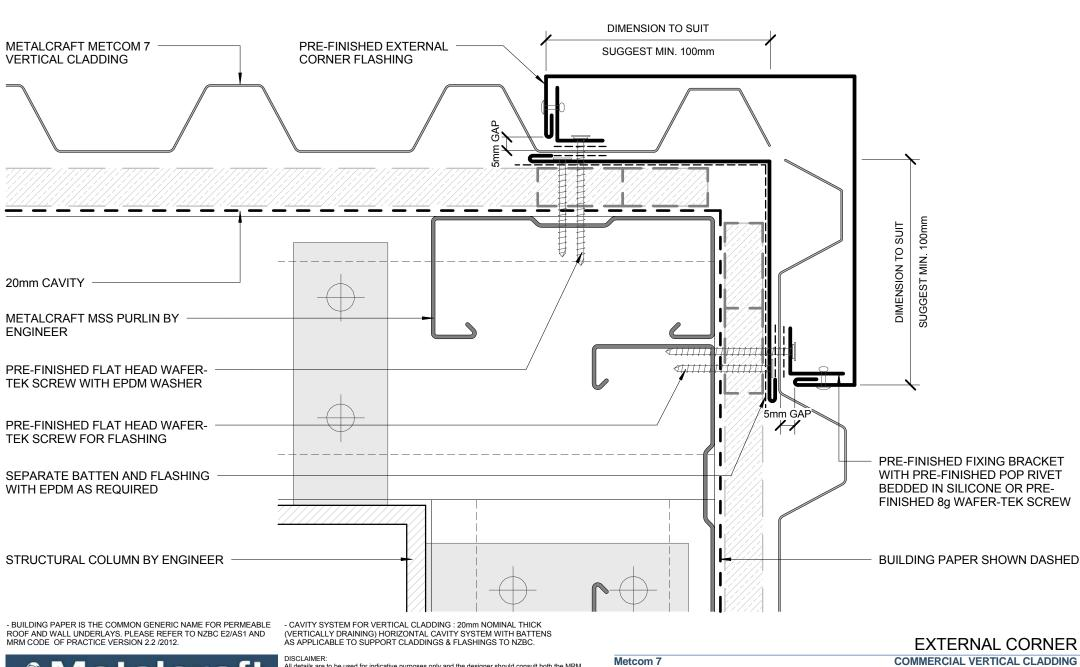


is the responsibility of the designer. Construction detail can vary for wall cladding. The underlay is detailed as a single line for simplicity and is indicative only. Building paper type and method of installation should comply with underlay manufacturers recommendations and NZBC regulations.

Roofing

Reference CVMCM7	Date 2015	Scale 1:2	Sheet	15

/ 20



Reference CVMCM7

Date 2015

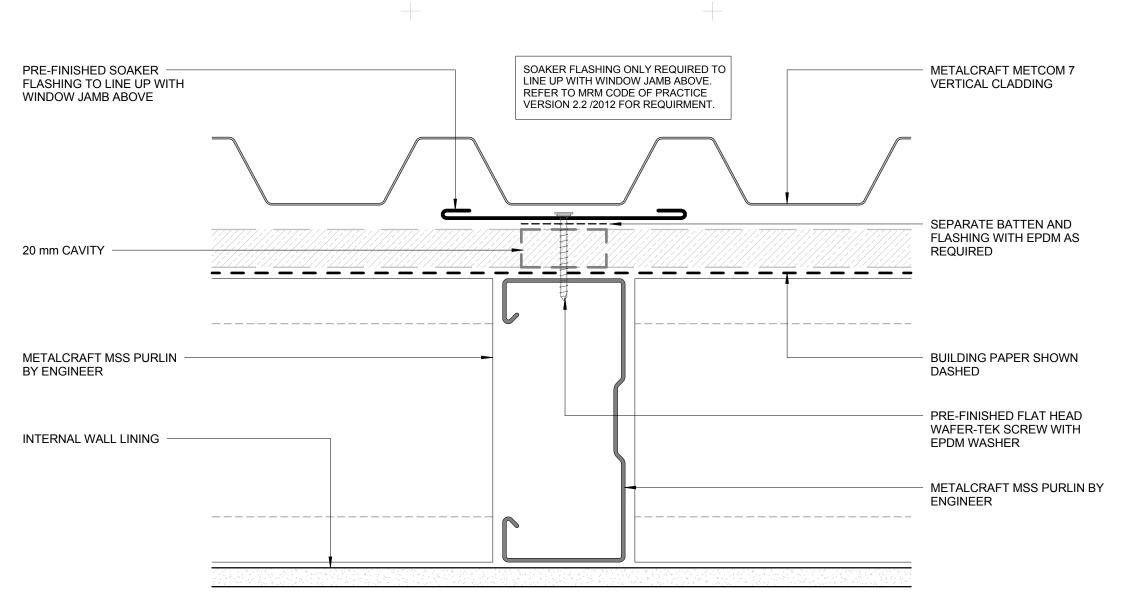
Scale 1:2

16/20

Sheet

DISCLAIMER: All details are to be used for indicative purposes only and the designer should consult both the MRM code of pratice version 2.2 /2012, E2 and all other relevant building codes Details of the supporting mechanisms are indicative only. Compliance of the supporting mechanisms

becals of the supporting mechanisms are microwered by the supporting mechanism is the responsibility of the designer. Construction detail can vary for wall cladding. The underlay is detailed as a single line for simplicity and is indicative only. Building paper type and method of installation should comply with underlay manufacturers recommendations and NZBC regulations.



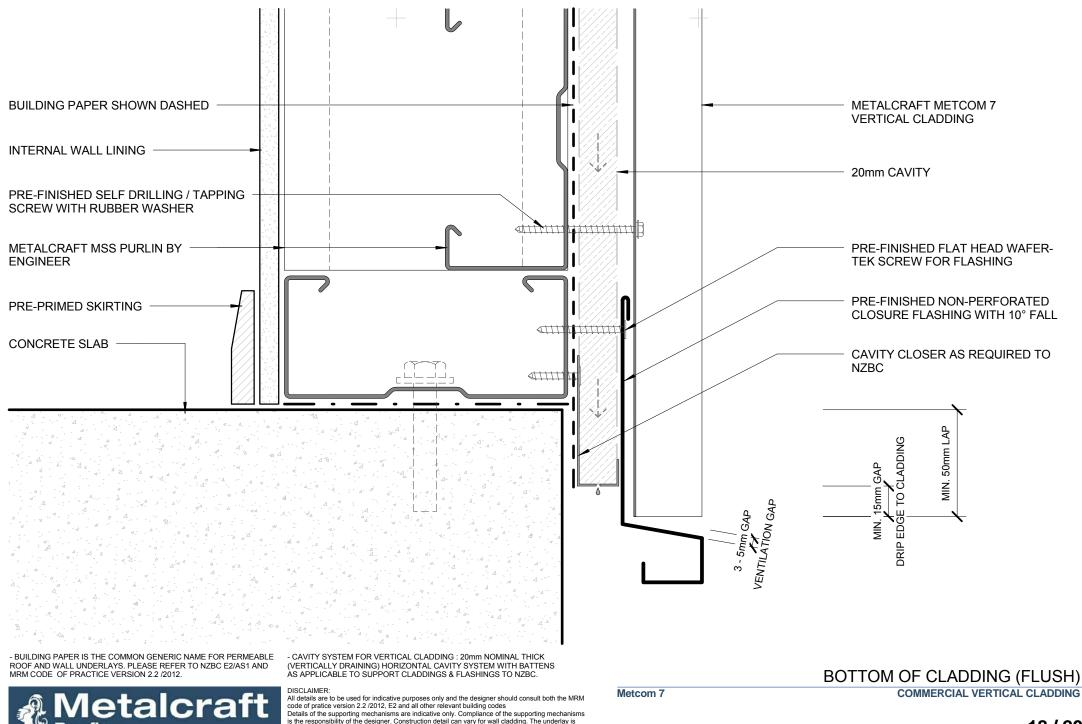
- BUILDING PAPER IS THE COMMON GENERIC NAME FOR PERMEABLE ROOF AND WALL UNDERLAYS. PLEASE REFER TO NZBC E2/AS1 AND MRM CODE OF PRACTICE VERSION 2.2 /2012.

- CAVITY SYSTEM FOR VERTICAL CLADDING : 20mm NOMINAL THICK (VERTICALLY DRAINING) HORIZONTAL CAVITY SYSTEM WITH BATTENS AS APPLICABLE TO SUPPORT CLADDINGS & FLASHINGS TO NZBC.

Metalcraft Roofina

DISCLAIMER: All details are to be used for indicative purposes only and the designer should consult both the MRM code of pratice version 2.2./2012, E2 and all other relevant building codes Details of the supporting mechanisms are indicative only. Compliance of the supporting mechanisms is the responsibility of the designer. Construction detail can vary for wall cladding. The underlay is detailed as a single line for simplicity and is indicative only. Building paper type and method of installation should comply with underlay manufacturers recommendations and NZBC regulations.

		SO	AKER FL	ASHING
Metcom 7		COMMERC	IAL VERTICA	L CLADDING
Reference CVMCM7	Date 2015	Scale 1 : 2	Sheet	17 / 20



Reference CVMCM7

is the responsibility of the designer. Construction detail can vary for wall cladding. The underlay is detailed as a single line for simplicity and is indicative only. Building paper type and method of installation should comply with underlay manufacturers recommendations and NZBC regulations.

Roofing

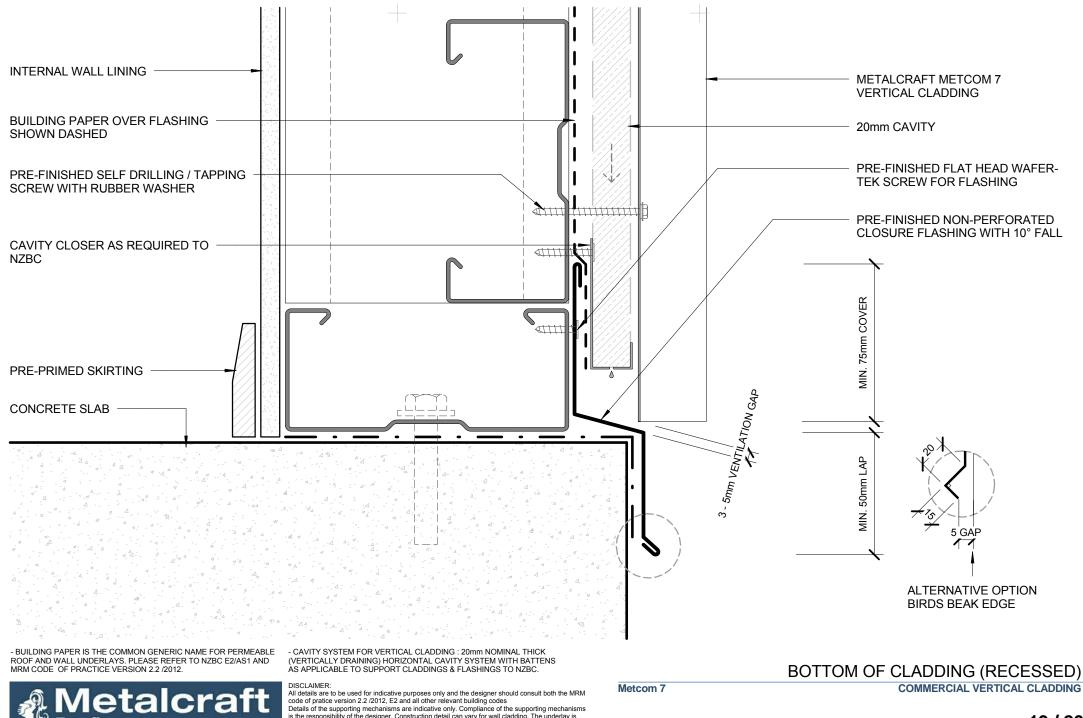
### COMMERCIAL VERTICAL CLADDING

Scale 1:2

Date 2015

18/20

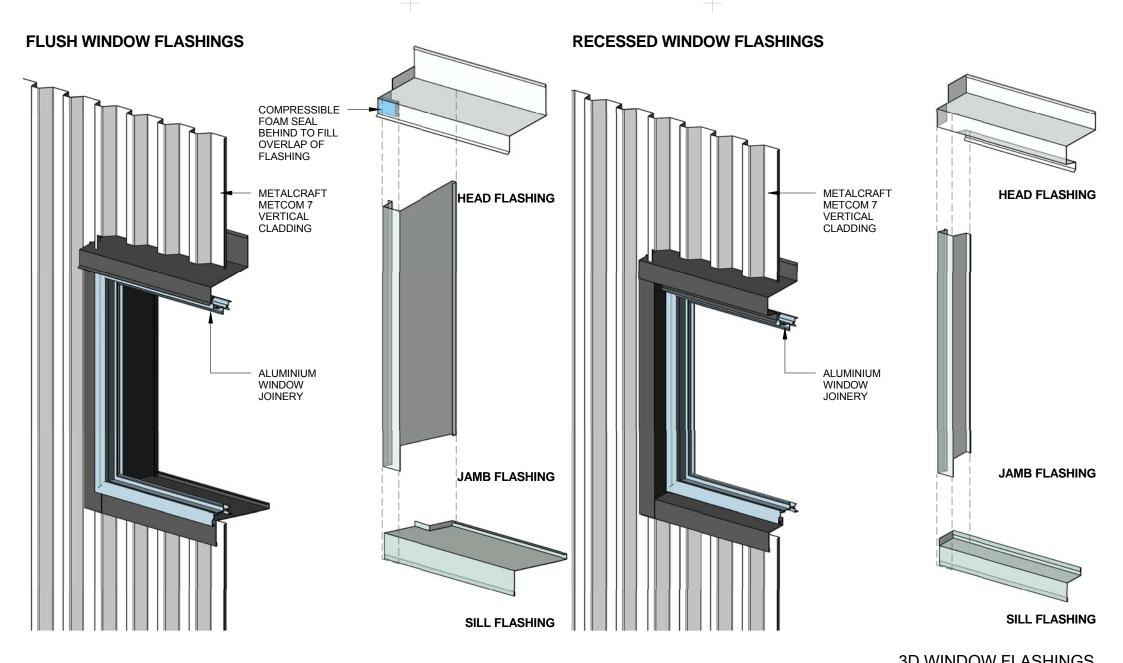
Sheet



Details of the supporting mechanisms are indicative only. Compliance of the supporting mechanism is the responsibility of the designer. Construction detail can vary for wall cladding. The underlay is detailed as a single line for simplicity and is indicative only. Building paper type and method of installation should comply with underlay manufacturers recommendations and NZBC regulations.

Roofing

#### Reference CVMCM7 Date 2015 Scale 1 : 2 Sheet 19 / 20



## Metalcraft

DISCLAIMER: All details are to be used for indicative purposes only and the designer should consult both the MRM code of pratice version 2.2 /2012, E2 and all other relevant building codes Details of the supporting mechanisms are indicative only. Compliance of the supporting mechanisms is the responsibility of the designer. Construction detail can vary for wall cladding. The underlay is detailed as a single line for simplicity and is indicative only. Building paper type and method of installation should comply with underlay manufacturers recommendations and NZBC regulations.

			DOWFLA	
Metcom 7		COMMER	RCIAL VERTICA	L CLADDING
Reference CVMCM7	Date 2015	Scale	Sheet	20 / 20