# **COMMERCIAL HORIZONTAL CLADDING**

### **DETAIL LIST**

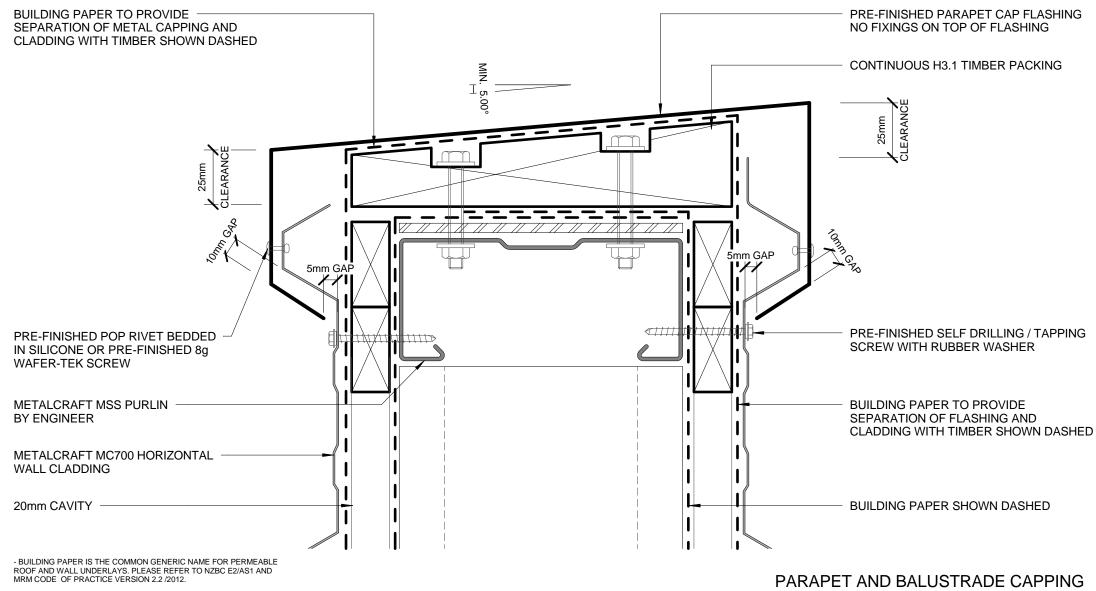
00/23 COVER SHEET 01/23 PARAPET AND BALUSTRADE CAPPING 02/23 SOFFIT 03/23 FLUSH WINDOW HEAD FLUSH WINDOW SILL 04/23 05/23 FLUSH WINDOW JAMB 06/23 RECESSED WINDOW HEAD 07/23 **RECESSED WINDOW SILL** 08/23 RECESSED WINDOW JAMB 09/23 **BUTT WINDOW HEAD** 10/23 BUTT WINDOW SILL 11/23 **BUTT WINDOW JAMB** 12/23 **METERBOX HEAD** 13/23 METERBOX SILL 14/23 **METERBOX JAMB** 15/23 **INTERNAL CORNER** EXTERNAL CORNER 16/23 17/23 INTERNAL CORNER BOX TYPE 18/23 EXTERNAL CORNER BOX TYPE 19/23 SOAKER FLASHING 20/23 VERTICAL BUTT JOINT 21/23 **BOTTOM OF CLADDING (FLUSH)** 22/23 **BOTTOM OF CLADDING (RECESSED)** 23/23 3D WINDOW FLASHINGS

**CHMC700** 

0800 ROOFNZ (0800 766 369) www.metalcraftroofing.co.nz

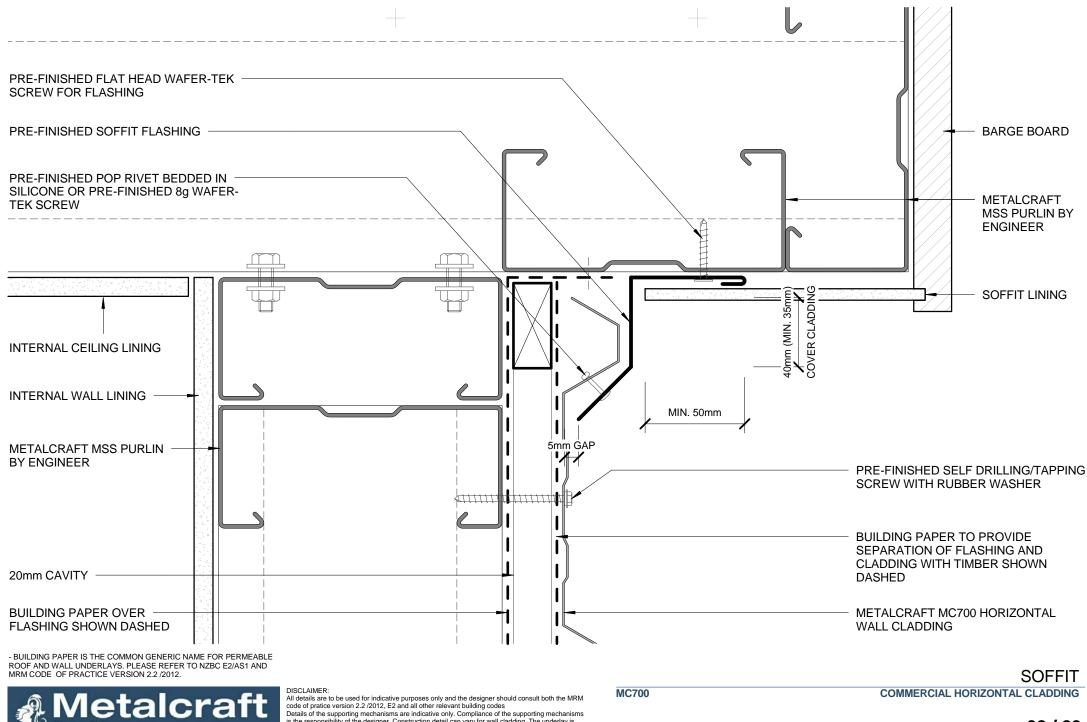
Architectural / Specification Enquiries Ph: 09 274 0408 Mobile: 027 603 1096 Email: Frances.charles@unitedindustries.co.nz





DISCLAIMER: All details are to be used for indicative purposes only and the designer should consult both the MRM code of pratice version 2.2./2012, E2 and all other relevant building codes Details of the supporting mechanisms are indicative only. Compliance of the supporting mechanisms Metalcraft is the responsibility of the designer. Construction detail can vary for wall cladding. The underlay is Roofing detailed as a single line for simplicity and is indicative only. Building paper type and method of installation should comply with underlay manufacturers recommendations and NZBC regulations.

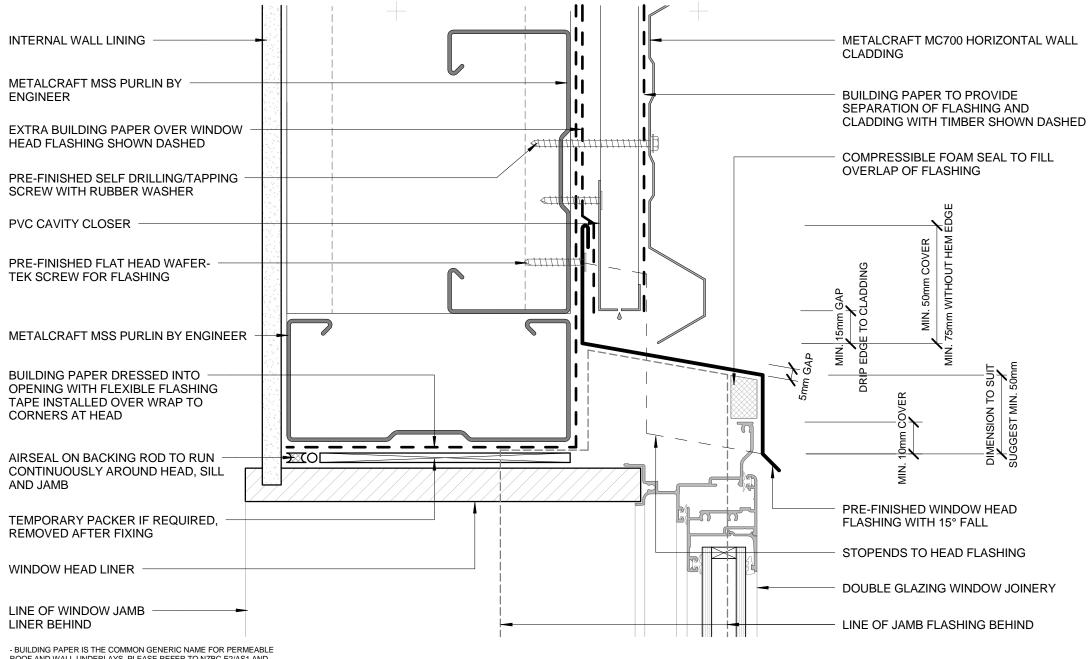
MC700 COMMERCIAL HORIZONTA		ORIZONTAL CLADDING	
Reference CHMC700	Date 2014	Scale 1 : 2	Sheet 01 / 23



is the responsibility of the designer. Construction detail can vary for wall cladding. The underlay is detailed as a single line for simplicity and is indicative only. Building paper type and method of installation should comply with underlay manufacturers recommendations and NZBC regulations.

Roofing

MC700			COMMERCIAL HORIZONTAL CLADDING	
Reference CHMC700	Date 2014	Scale 1:2	Sheet 02/23	





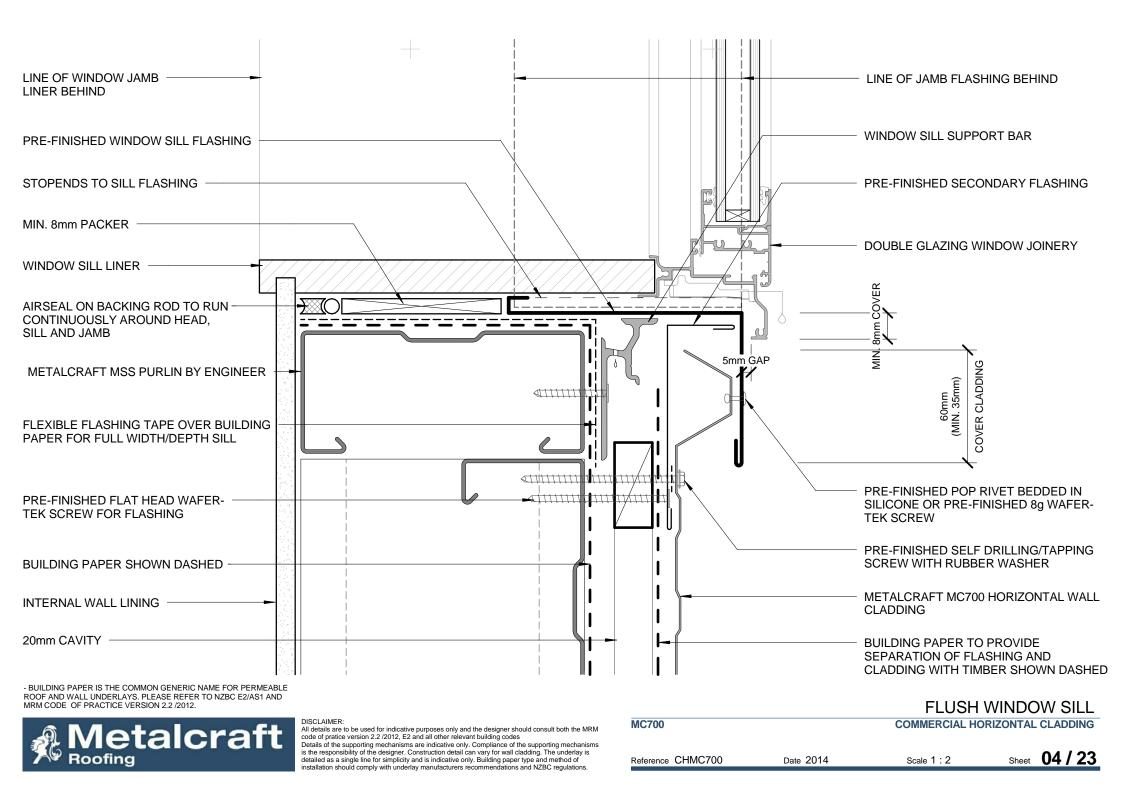
All details are to be used for indicative purposes only and the designer should consult both the MRM code of pratice version 2.2 /2012, E2 and all other relevant building codes Details of the supporting mechanisms are indicative only. Compliance of the supporting mechanisms

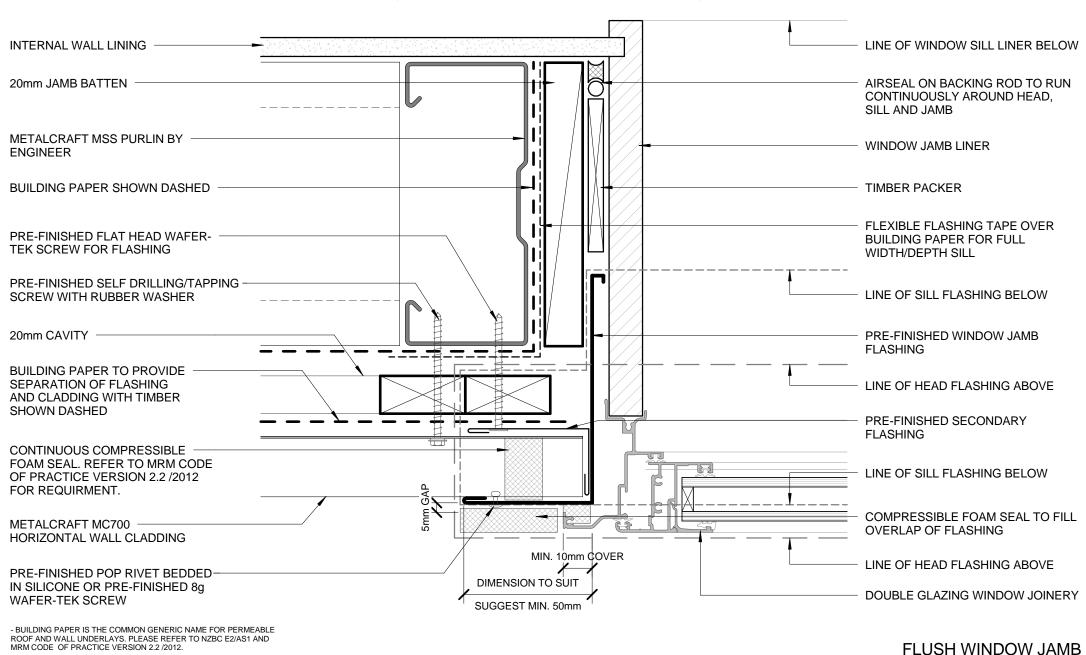
Details of the supporting mechanisms are indicative only. Compliance of the supporting mechanism is the responsibility of the designer. Construction detail can vary for wall cladding. The underlay is detailed as a single line for simplicity and is indicative only. Building paper type and method of installation should comply with underlay manufacturers recommendations and NZBC regulations.

DISCLAIMER:

MC700		COMMERCIAL HORIZONTAL CLADDING	
Reference CHMC700	Date 2014	Scale 1 : 2	Sheet 03 / 23

FILISH WINDOW HEAD





Metalcraft

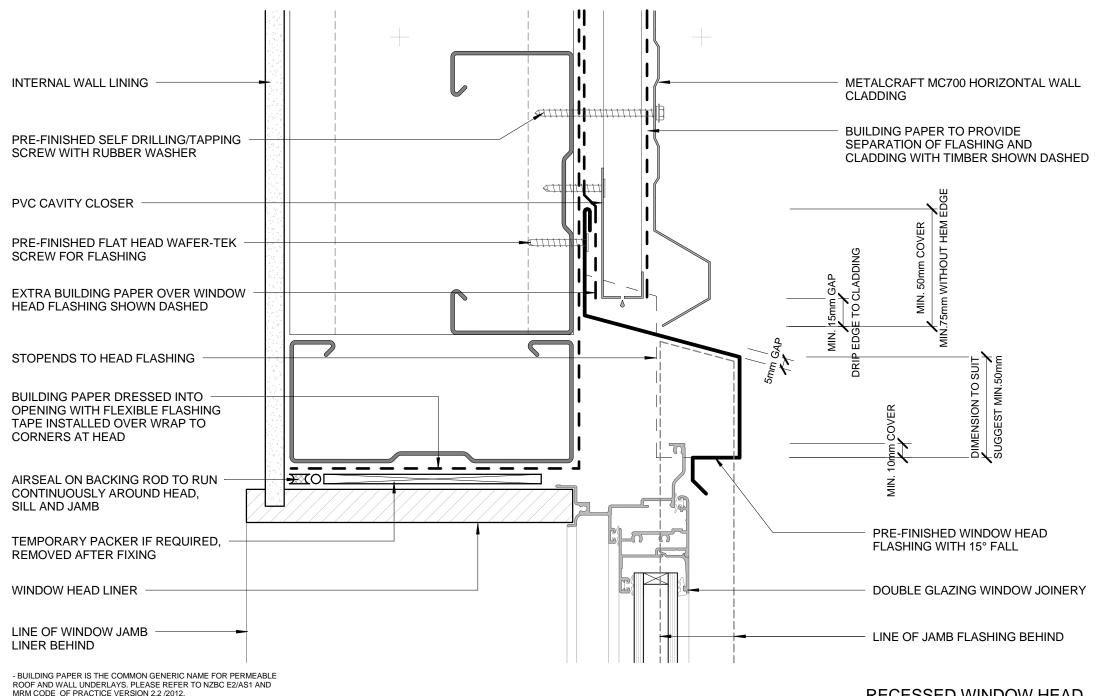
Roofina

All details are to be used for indicative purposes only and the designer should consult both the MRM code of pratice version 2.2 /2012, E2 and all other relevant building codes Details of the supporting mechanisms are indicative only. Compliance of the supporting mechanisms is the responsibility of the designer. Construction detail can vary for wall cladding. The underlay is

is the responsibility of the designer. Construction detail can vary for wall cladding. The underlay is detailed as a single line for simplicity and is indicative only. Building paper type and method of installation should comply with underlay manufacturers recommendations and NZEC regulations.

DISCLAIMER:

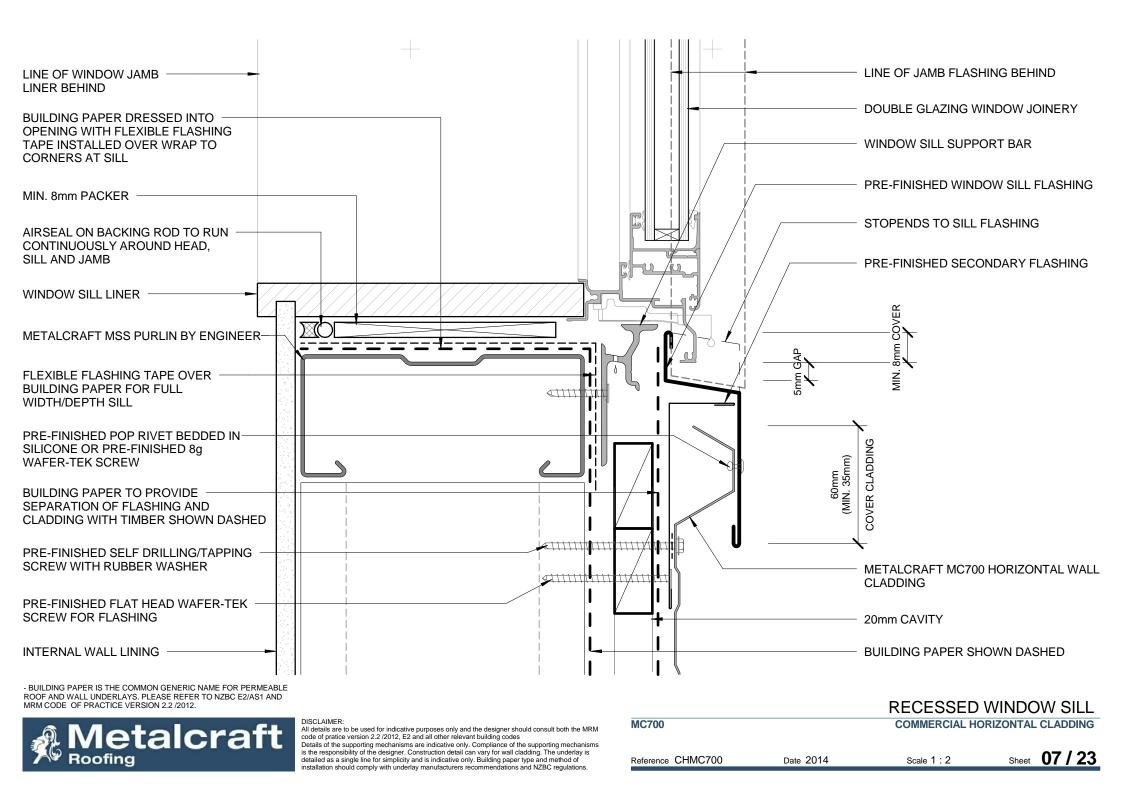
MC700		COMMERCIAL HORIZONTAL CLADDING	
Reference CHMC700	Date 2014	Scale 1 : 2	Sheet 05 / 23

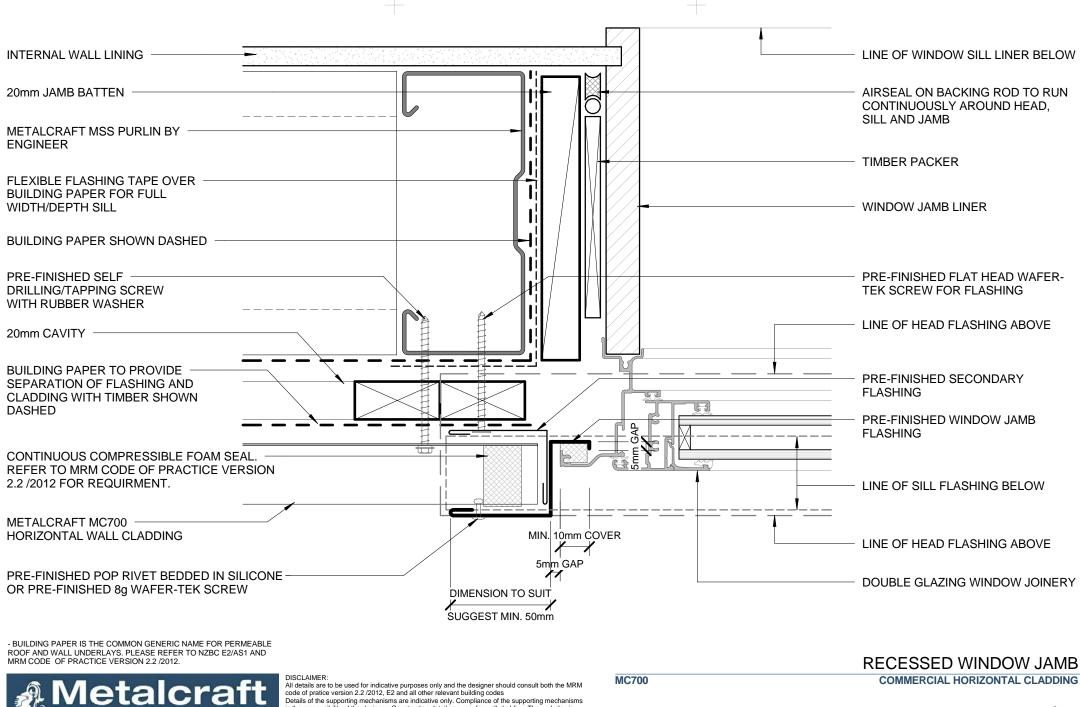


DISCLAIMER: All details are to be used for indicative purposes only and the designer should consult both the MRM code of pratice version 2.2 /2012, E2 and all other relevant building codes

Details of the supporting mechanisms are indicative only. Compliance of the supporting mechanisms is the responsibility of the designer. Construction detail can vary for wall cladding. The underlay is detailed as a single line for simplicity and is indicative only. Building paper type and method of installation should comply with underlay manufacturers recommendations and NZBC regulations.

COMMERCIAL HORIZONTAL CLADDING	
Scale 1 : 2	Sheet 06 / 23

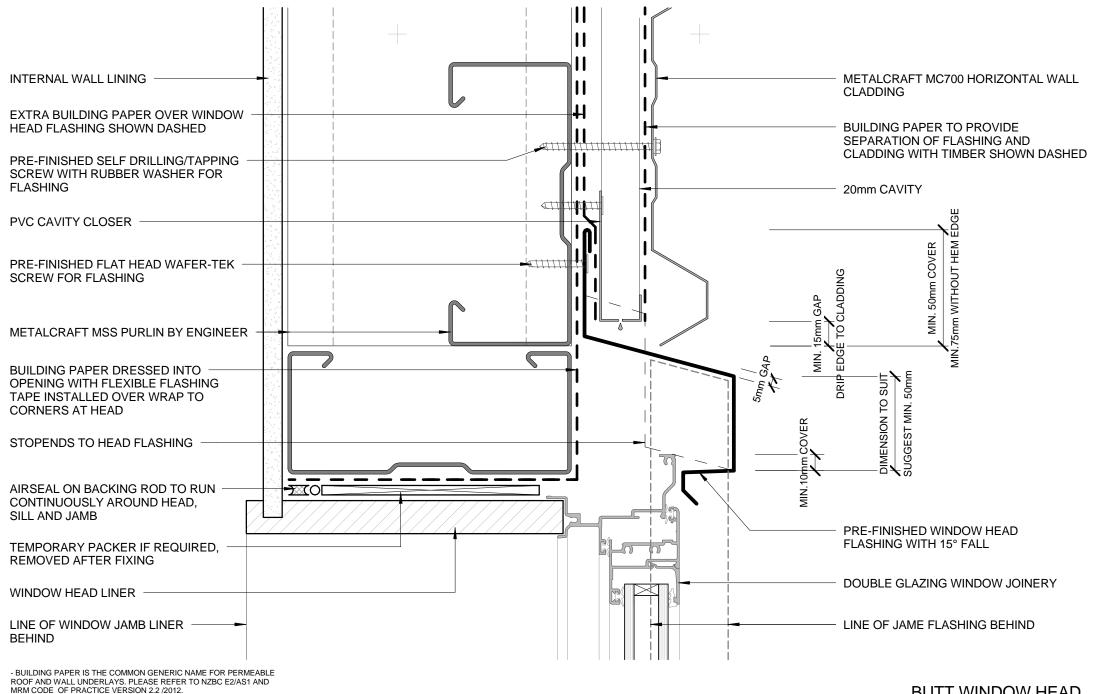




code of pratice version 2.2 /2012, E2 and all other relevant building codes Details of the supporting mechanisms are indicative only. Compliance of the supporting mechanisms is the responsibility of the designer. Construction detail can vary for wall cladding. The underlay is detailed as a single line for simplicity and is indicative only. Building paper type and method of installation should comply with underlay manufacturers recommendations and NZBC regulations.

oofing

MC700		COMMERCIAL HO	DRIZONTAL CLADDING
Reference CHMC700	Date 2014	Scale 1:2	Sheet 08/23

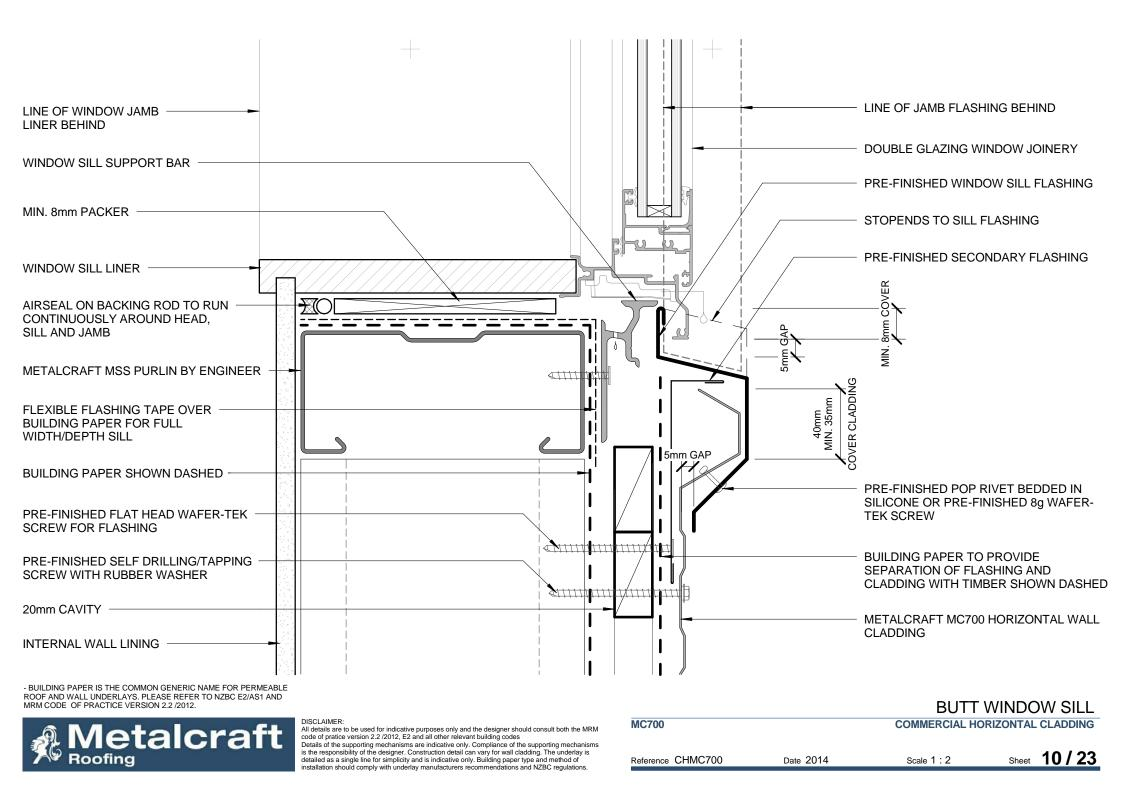


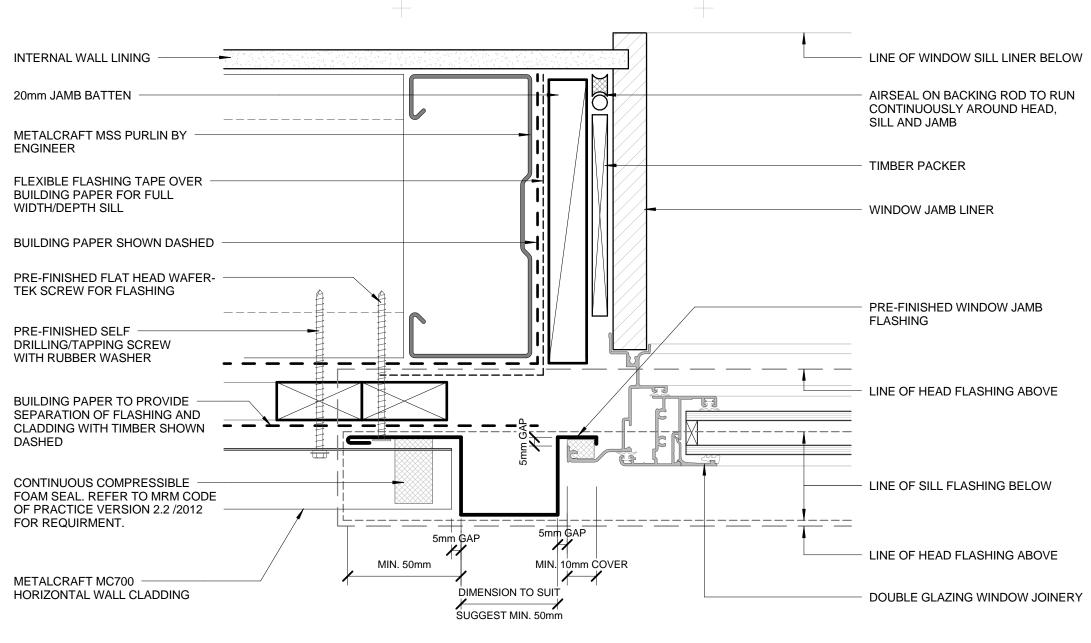
## 

DISCLAIMER: All details are to be used for indicative purposes only and the designer should consult both the MRM code of pratice version 2.2 /2012, E2 and all other relevant building codes

Details of the supporting mechanisms are indicative only. Compliance of the supporting mechanisms is the responsibility of the designer. Construction detail can vary for wall cladding. The underlay is detailed as a single line for simplicity and is indicative only. Building paper type and method of installation should comply with underlay manufacturers recommendations and NZBC regulations.

MC700		COMMERCIAL HORIZONTAL CLADDING	
Reference CHMC700	Date 2014	Scale 1 : 2	Sheet 09/23





- BUILDING PAPER IS THE COMMON GENERIC NAME FOR PERMEABLE ROOF AND WALL UNDERLAYS. PLEASE REFER TO NZBC E2/AS1 AND MRM CODE OF PRACTICE VERSION 2.2 /2012.

### **BUTT WINDOW JAMB**

COMMERCIAL HORIZONTAL CLADDING

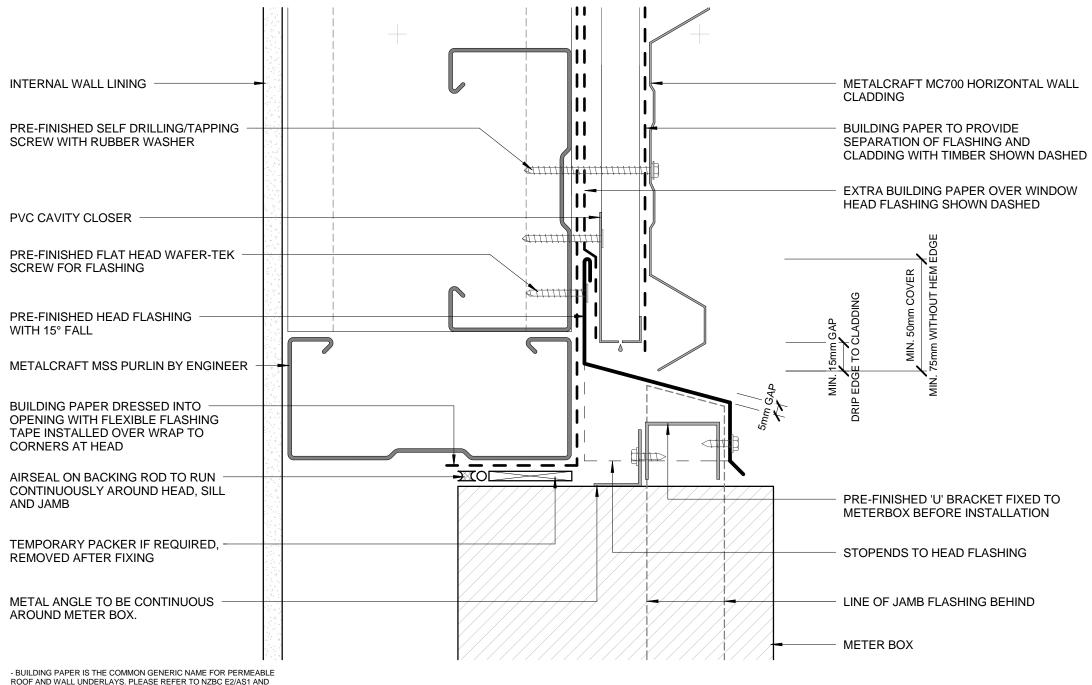


All details are to be used for indicative purposes only and the designer should consult both the MRM code of pratice version 2.2 /2012, E2 and all other relevant building codes Details of the supporting mechanisms are indicative only. Compliance of the supporting mechanisms

beins of me supporting mechanisms are indicated bity. Compliance to the supporting mechanism is the responsibility of the designer. Construction detail can vary for avail cladding. The underlay is detailed as a single line for simplicity and is indicative only. Building paper type and method of installation should comply with underlay manufacturers recommendations and NZEC regulations.

DISCLAIMER:

		OOMMEROIAE NO	
Reference CHMC700	Date 2014	Scale 1:2	Sheet 11/23



MRM CODE OF PRACTICE VERSION 2.2 /2012.

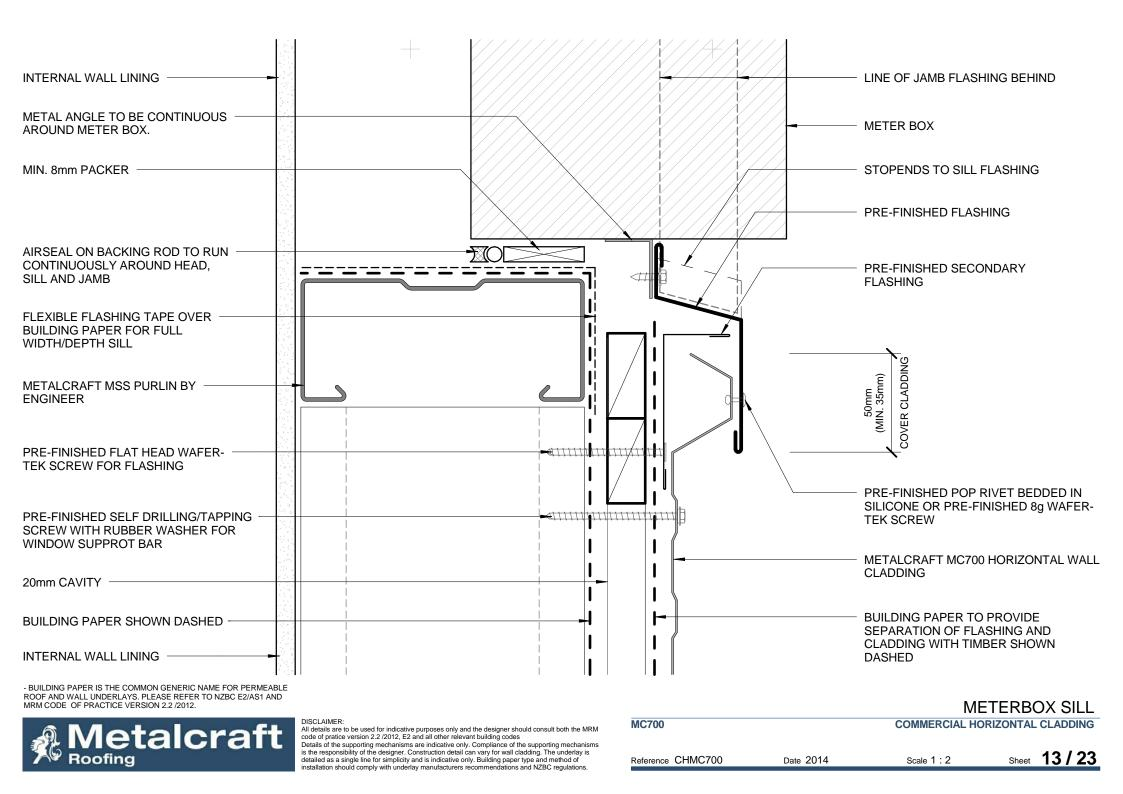


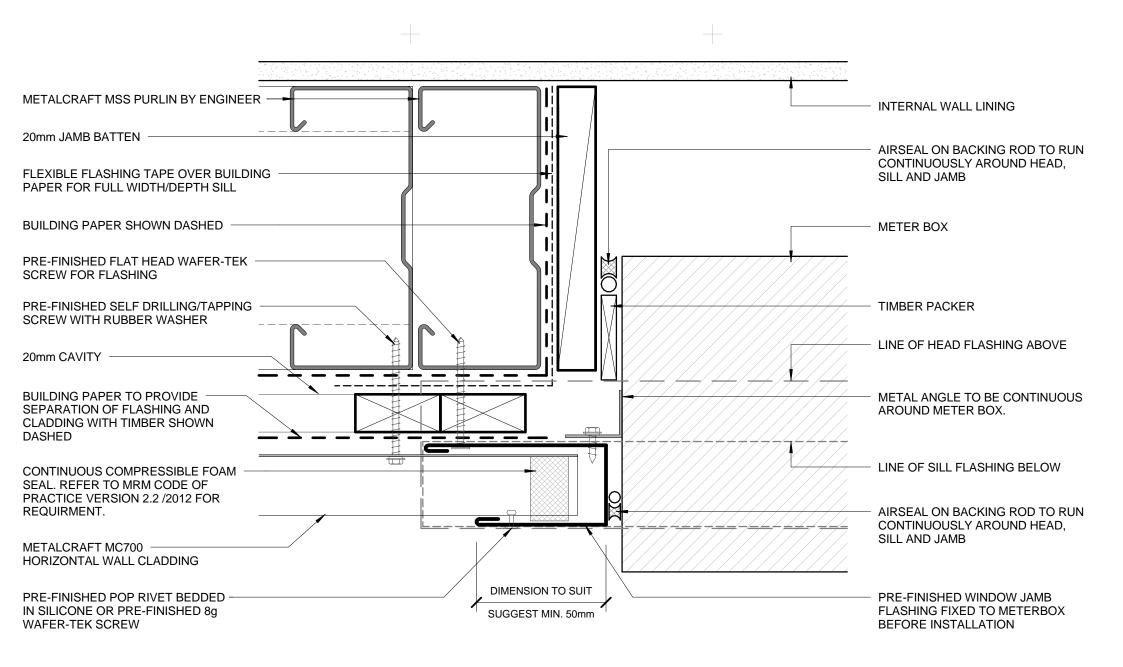
DISCLAIMER: All details are to be used for indicative purposes only and the designer should consult both the MRM code of pratice version 2.2 /2012, E2 and all other relevant building codes

Details of the supporting mechanisms are indicative only. Compliance of the supporting mechanisms is the responsibility of the designer. Construction detail can vary for wall cladding. The underlay is detailed as a single line for simplicity and is indicative only. Building paper type and method of installation should comply with underlay manufacturers recommendations and NZBC regulations.

MC700		COMMERCIAL HORIZONTAL CLADDING	
Reference CHMC700	Date 2014	Scale 1:2	Sheet 12/23

METERBOX HEAD





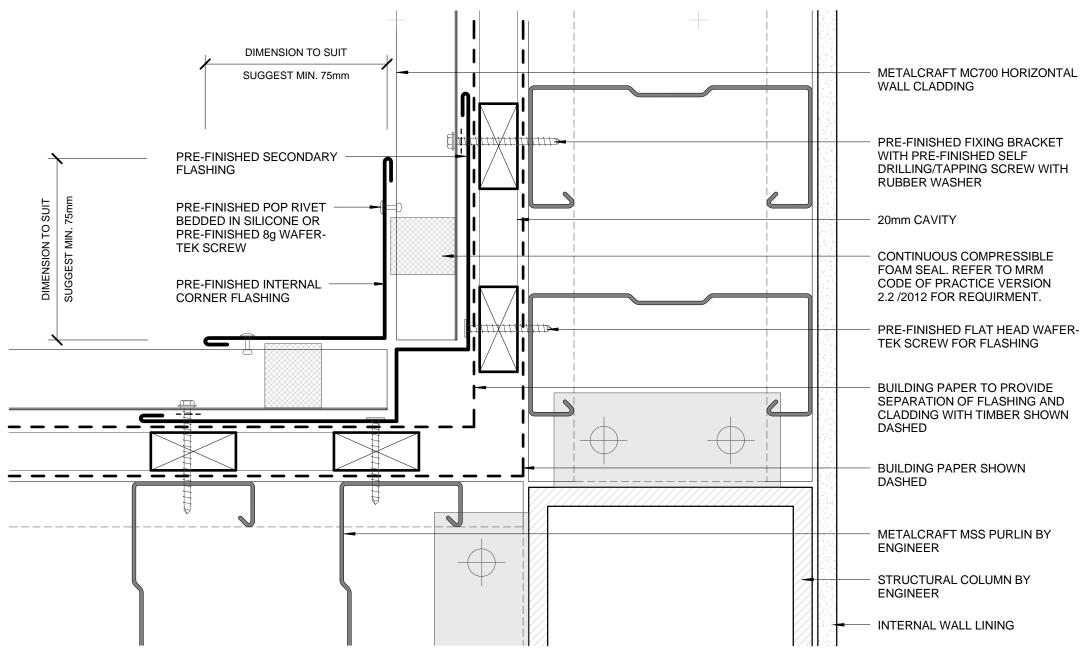
Roofina

# letalcraft

All details are to be used for indicative purposes only and the designer should consult both the MRM code of pratice version 2.2 /2012, E2 and all other relevant building codes Details of the supporting mechanisms are indicative only. Compliance of the supporting mechanisms is the responsibility of the designer. Construction detail can vary for wall cladding. The underlay is detailed as a single line for simplicity and is indicative only. Building paper type and method of installation should comply with underlay manufacturers recommendations and NZBC regulations.

MC700 COMME		COMMERCIAL H	ORIZONTAL CLADDING
Reference CHMC700	Date 2014	Scale 1 : 2	Sheet 14/23

METERBOX JAMB



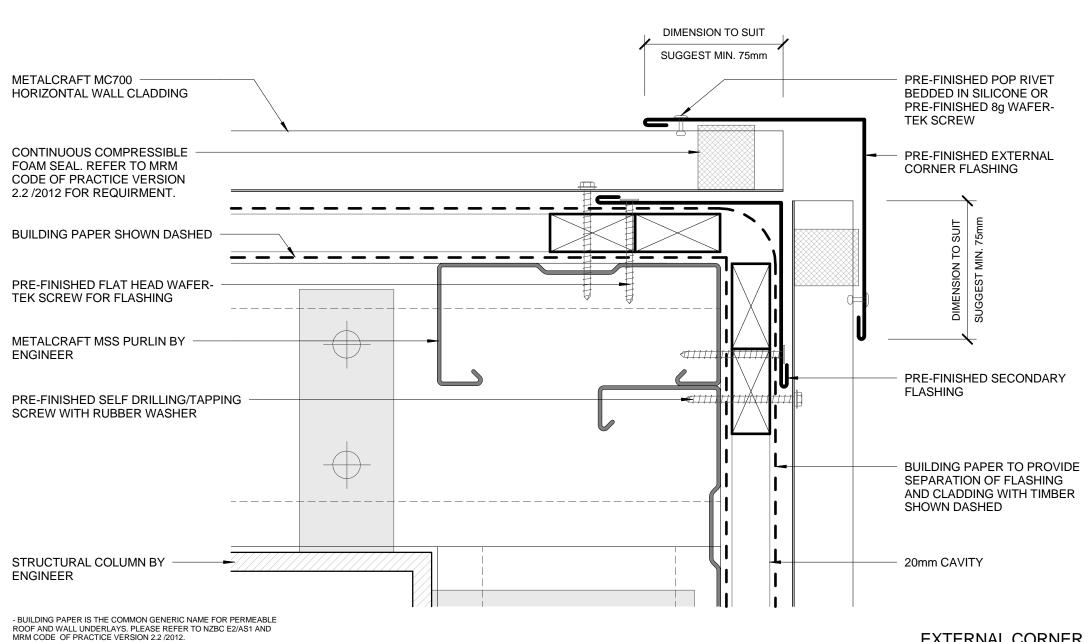


DISCLAIMER: All details are to be used for indicative purposes only and the designer should consult both the MRM code of pratice version 2.2./2012, E2 and all other relevant building codes Details of the supporting mechanisms are indicative only. Compliance of the supporting mechanisms

is the responsibility of the designer. Construction detail can vary for wall cladding. The underlay is detailed as a single line for simplicity and is indicative only. Building paper type and method of installation should comply with underlay manufacturers recommendations and NZBC regulations.

MC700		COMMERCIAL HO	DRIZONTAL	CLADDING
Reference CHMC700	Date 2014	Scale 1:2	Sheet	15/23

INTERNAL CORNER

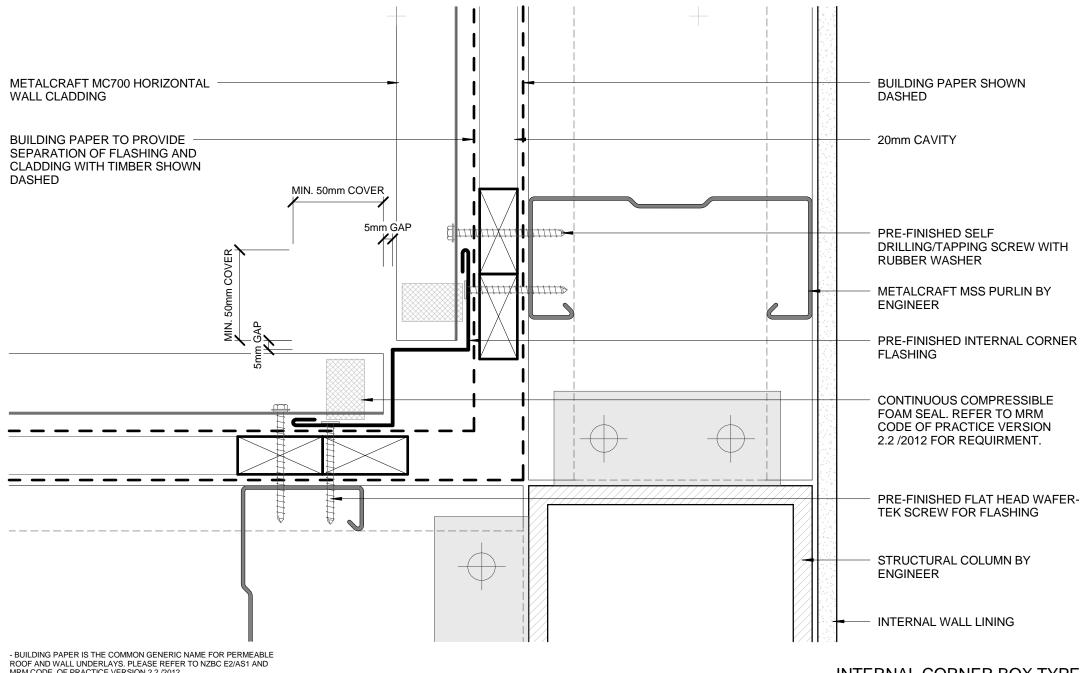




DISCLAIMER: All details are to be used for indicative purposes only and the designer should consult both the MRM code of pratice version 2.2 /2012, E2 and all other relevant building codes Details of the supporting mechanisms are indicative only. Compliance of the supporting mechanisms

Details of the supporting mechanisms are indicative only. Compliance of the supporting mechanism is the responsibility of the designer. Construction detail can vary for wall cladding. The underlay is detailed as a single line for simplicity and is indicative only. Building paper type and method of installation should comply with underlay manufacturers recommendations and NZBC regulations.

MERCIAL HORIZONTAL	
	_ CLADDING
e 1 : 2 Sheet	16 / 23
	e 1 : 2 Sheet



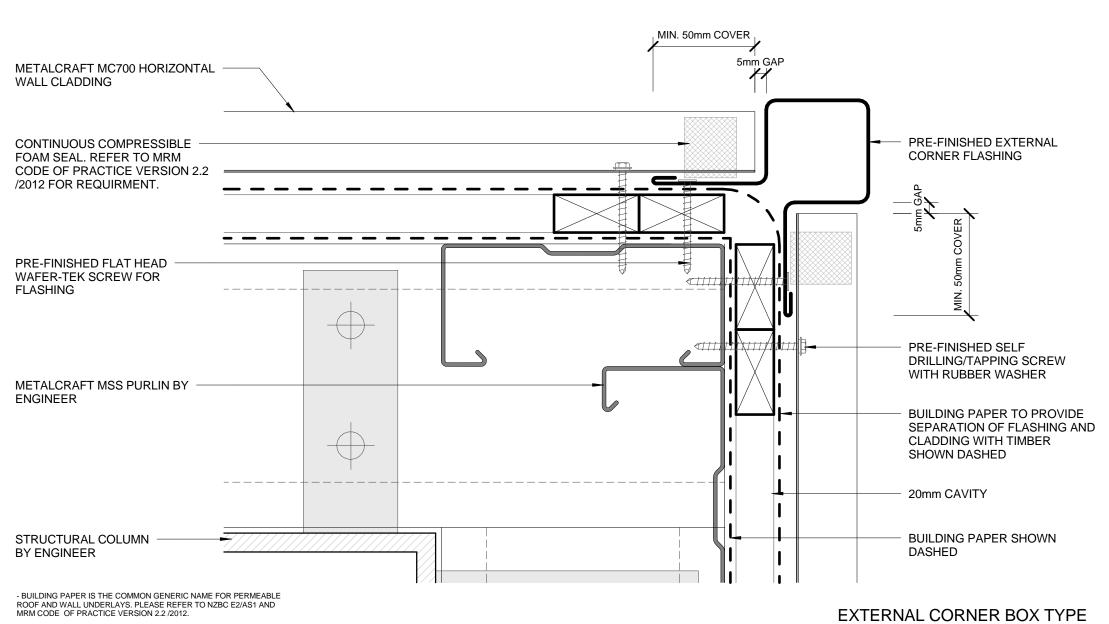
MRM CODE OF PRACTICE VERSION 2.2 /2012.

Metalcraft Roofing

DISCLAIMER: All details are to be used for indicative purposes only and the designer should consult both the MRM code of pratice version 2.2 /2012, E2 and all other relevant building codes Details of the supporting mechanisms are indicative only. Compliance of the supporting mechanisms

is the responsibility of the designer. Construction detail can vary for wall cladding. The underlay is detailed as a single line for simplicity and is indicative only. Building paper type and method of installation should comply with underlay manufacturers recommendations and NZBC regulations.

		INTERNAL CORN	NER BUX TYPE	
MC700 COMMER			ORIZONTAL CLADDING	
Reference CHMC700	Date 2014	Scale 1:2	Sheet 17/23	



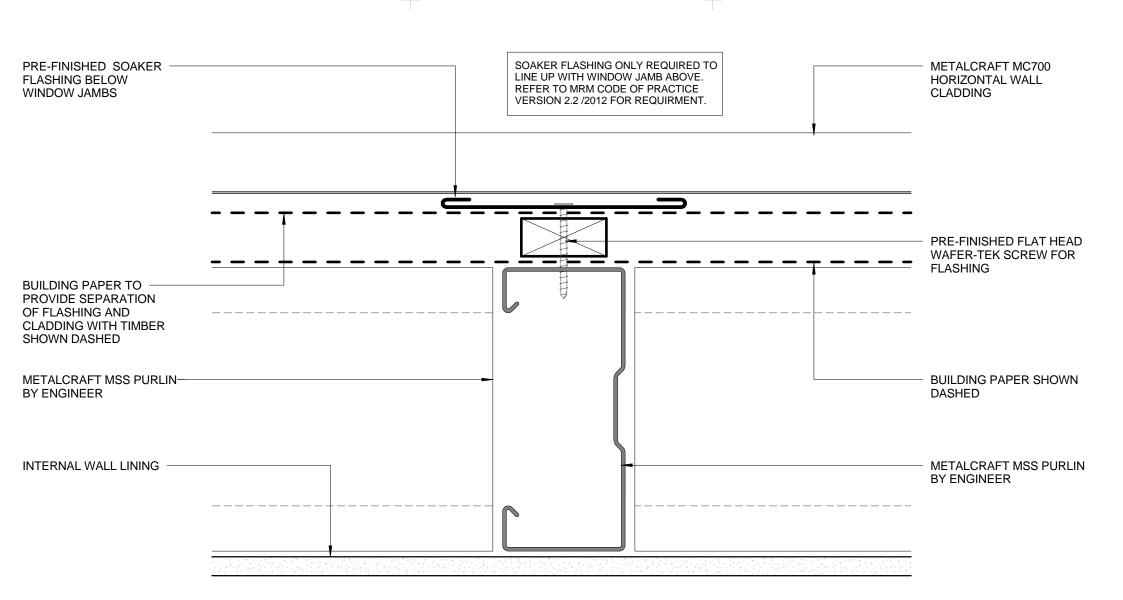
Metalcraft

DISCLAIMER: All details are to be used for indicative purposes only and the designer should consult both the MRM code of pratice version 2.2 /2012, E2 and all other relevant building codes Details of the supporting mechanisms are indicative only. Compliance of the supporting mechanisms

Defines of the supporting interlangement and the support of the support of the supporting interlangement of the supporting interlangement is the response of the support of

Reference CHMC700	Date 2014	Scale 1:2	Sheet 18/23

**COMMERCIAL HORIZONTAL CLADDING** 



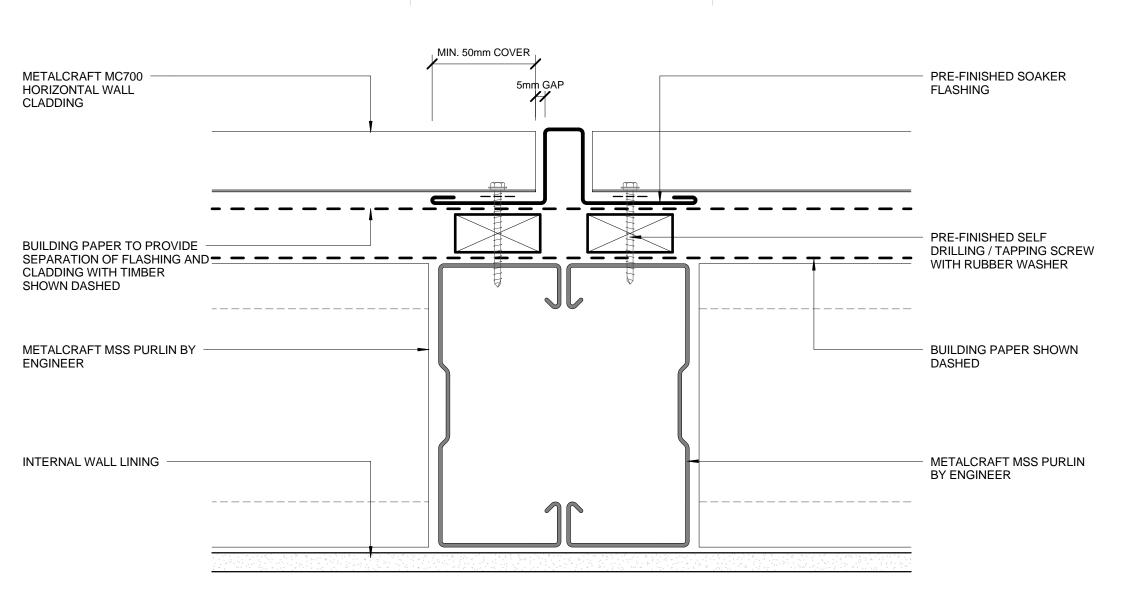


DISCLAIMER: All details are to be used for indicative purposes only and the designer should consult both the MRM code of pratice version 2.2 /2012, E2 and all other relevant building codes Details of the supporting mechanisms are indicative only. Compliance of the supporting mechanisms is the responsibility of the designer. Construction detail can vary for wall cladding. The underlay is

detailed as a single line for simplicity and is indicative only. Building paper type and method of installation should comply with underlay manufacturers recommendations and NZBC regulations.

		00/1	
MC700		COMMERCIAL H	ORIZONTAL CLADDING
Reference CHMC700	Date 2014	Scale 1 : 2	Sheet 19/23

SOAKER FLASHING



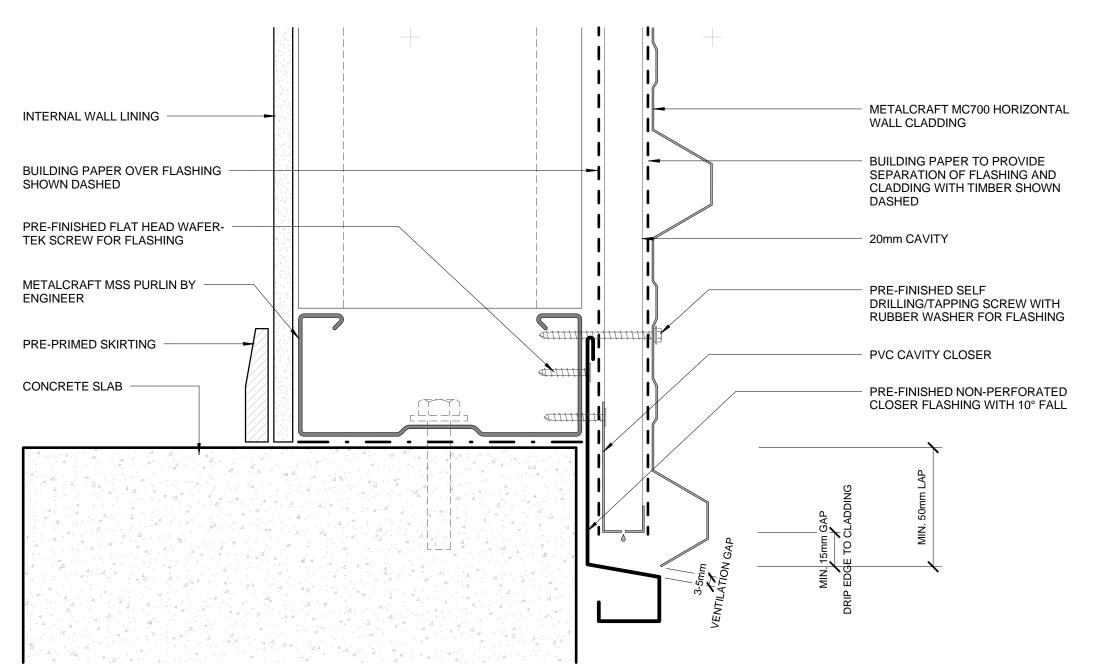


DISCLAIMER: All details are to be used for indicative purposes only and the designer should consult both the MRM code of pratice version 2.2 /2012, E2 and all other relevant building codes Details of the supporting mechanisms are indicative only. Compliance of the supporting mechanisms is the responsibility of the designer. Construction detail can vary for wall cladding. The underlay is

detailed as a single line for simplicity and is indicative only. Building paper type and method of installation should comply with underlay manufacturers recommendations and NZBC regulations.

MC700		COMMERCIAL HORIZONTAL CLADDING	
		JRIZON I AL CLADDING	
Date 2014	Scale 1 : 2	Sheet 20 / 23	
	Date 2014	COMMERCIAL H	

VEDTICAL BLITT IOINIT



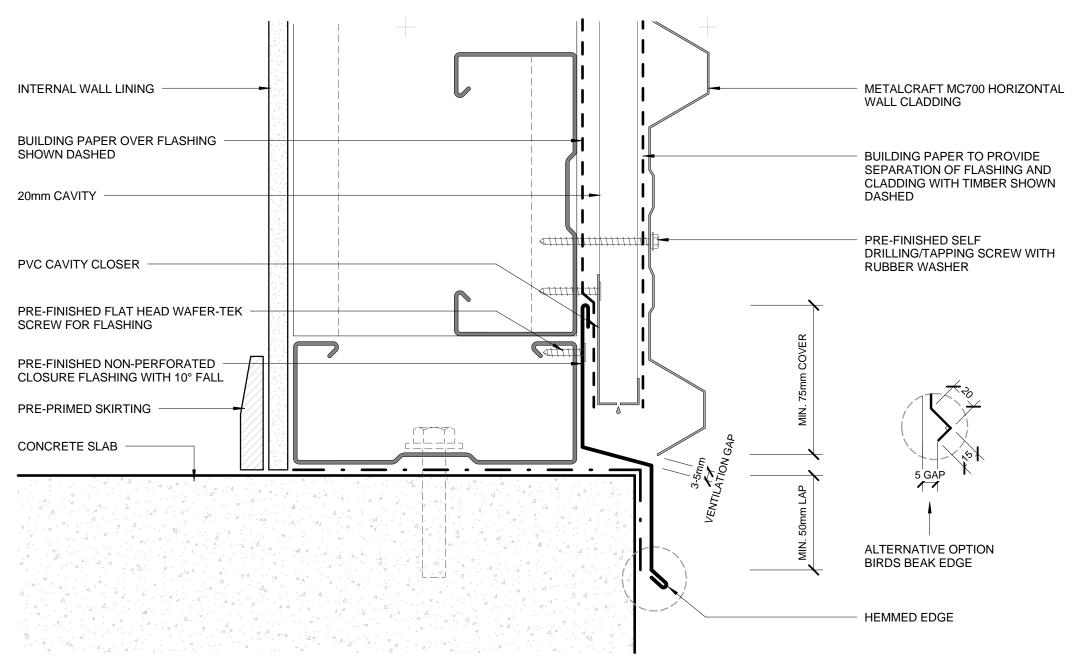


DISCLAIMER: All details are to be used for indicative purposes only and the designer should consult both the MRM code of pratice version 2.2 /2012, E2 and all other relevant building codes Details of the supporting mechanisms are indicative only. Compliance of the supporting mechanisms

is the responsibility of the designer. Construction detail can vary for wall cladding. The underlay is detailed as a single line for simplicity and is indicative only. Building paper type and method of installation should comply with underlay manufacturers recommendations and NZBC regulations.

### BOTTOM OF CLADDING (FLUSH) COMMERCIAL HORIZONTAL CLADDING

MC700		COMMERCIAL HORIZONTAL CLADDING	
Reference CHMC700	Date 2014	Scale 1 : 2	Sheet 21/23



Referen

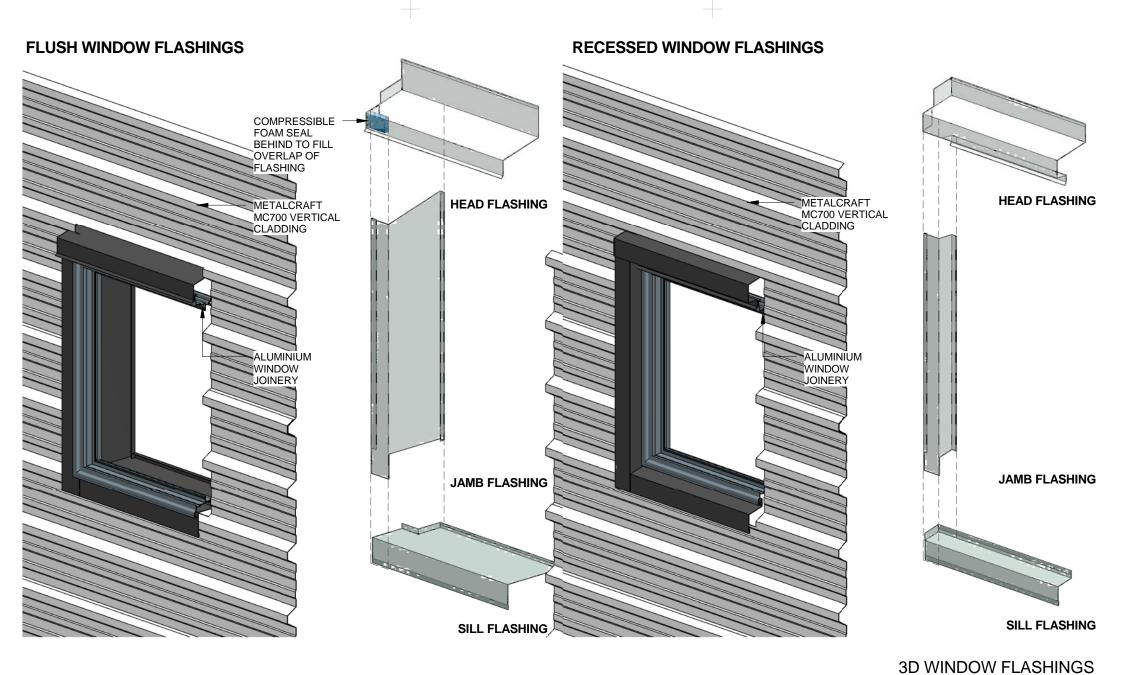
- BUILDING PAPER IS THE COMMON GENERIC NAME FOR PERMEABLE ROOF AND WALL UNDERLAYS. PLEASE REFER TO NZBC E2/AS1 AND MRM CODE OF PRACTICE VERSION 2.2 /2012.



DISCLAIMER: All details are to be used for indicative purposes only and the designer should consult both the MRM code of pratice version 2.2./2012, E2 and all other relevant building codes Details of the supporting mechanisms are indicative only. Compliance of the supporting mechanisms is the responsibility of the designer. Construction detail can vary for wall cladding. The underlay is detailed as a single line for simplicity and is indicative only. Building paper type and method of installation should comply with underlay manufacturers recommendations and NZBC regulations.

## BOTTOM OF CLADDING (RECESSED) **COMMERCIAL HORIZONTAL CLADDING**

nce CHMC700	Date 2014	Scale 1:2	Sheet	22 / 23
			Sheet	





# DISCLAIMER: All details are to be used for indicative purposes only and the designer should consult both the MRM code of pratice version 2.2 /2012, E2 and all other relevant building codes Details of the supporting mechanisms are indicative only. Compliance of the supporting mechanisms is the responsibility of the designer. Construction detail can vary for wall cladding. The underlay is detailed as a single line for simplicity and is indicative only. Building paper type and method of

installation should comply with underlay manufacturers recommendations and NZBC regulations.

MC700		COMMERCIAL HORIZONTAL CLADDING		
Reference CHMC700	Date 2014	Scale	Sheet 23 / 23	