

# **CABRIS** 900 Square Moulded Wall Shower Enclosure - Polished

#### LEVCA9X2MWPOL

#### **Features:**

- Pivot hinge door
- Solid chrome on brass handle
- Extra height (1860mm door)
- Complete with glue, silicone & waste trap
- Magnetic close door
- Centre waste

#### **Specifications:**

- 900mm x 900mm
- European sanitary grade acrylic
- 35mm tray upstand
- Left or Right hand moulding
- Safety glass AS/NZS 2208:1996

#### Parts Description:

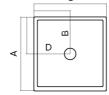
- LEVNL1221N9POL (Doors)
- LEVWL92SMW (Wall)
- LEVAUF90 (Tray)
- LEVGP2 (Glue pack)
- LEVGD6 (Trap)

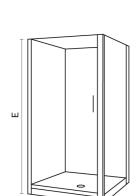
#### Colour:

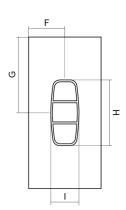
Polished/Clear Glass

## Size:

B = 450 mmA = 900 mmC = 900mm D = 450 mmE = 1940 mmF = 450 mmG =930mm H = 790 mm







### Warranty:

I = 340 mm

- 10 years on Acrylic walls, tray and doors
- 2 years on shower seals

ACCESSORIES, WASTES AND TAPWARE NOT INCLUDED UNLESS STATED. PLEASE NOTE MEASUREMENTS ARE NOMINAL ONLY. PLEASE MEASURE PRODUCT ON SITE