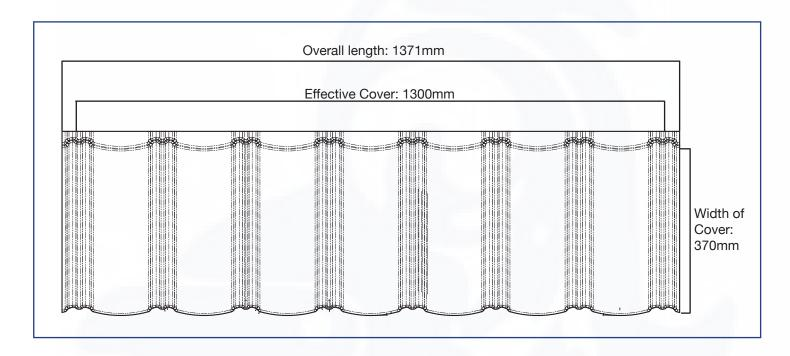

Chateau Tile



Metalcraft Lightweight Chateau Metal Tiles provide an economical and durable roofing option. Metal Tiles provide a quality finish to any dwelling and offer a cost saving solution in comparison with heavier alternative roof tiles, as they require less reinforcing timber in the roof bracing. The Metalcraft Chateau Tile has a scalloped finish, which affords a timeless look to any style home.



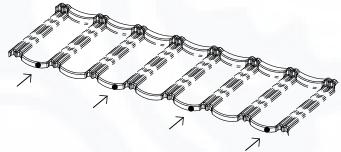


Chateau Tile Fixing Details

Bottom Course pattern - 50 x 2.8 coloured with washer seal

	-	- 1	- 1	1	- 1	- 1	- 1
pi that in	10.000 Apr	pi 10(110)	pi that in	լու նին հր	p#10,010g	period and	p#10(010)
pi 10,01 0j	p# 10,01 By	10100	pi that he	10.10,00 Bj	pi that in	pi 10,010,	p#10,010g

Main roof area pattern - 50 x 2.8 Black or Galv nails



- * Gauge: 0.39 G300
- ★ Tiles /m2: 2.1
- ★ Available in pre-painted Color Steel or Chip Coat Finish
- Weight (painted): 2.1kg (chip coated): 3.0kg

www.metalcraftroofing.co.nz