COVER SHEET

RESIDENTIAL VERTICAL CLADDING

DETAIL LIST

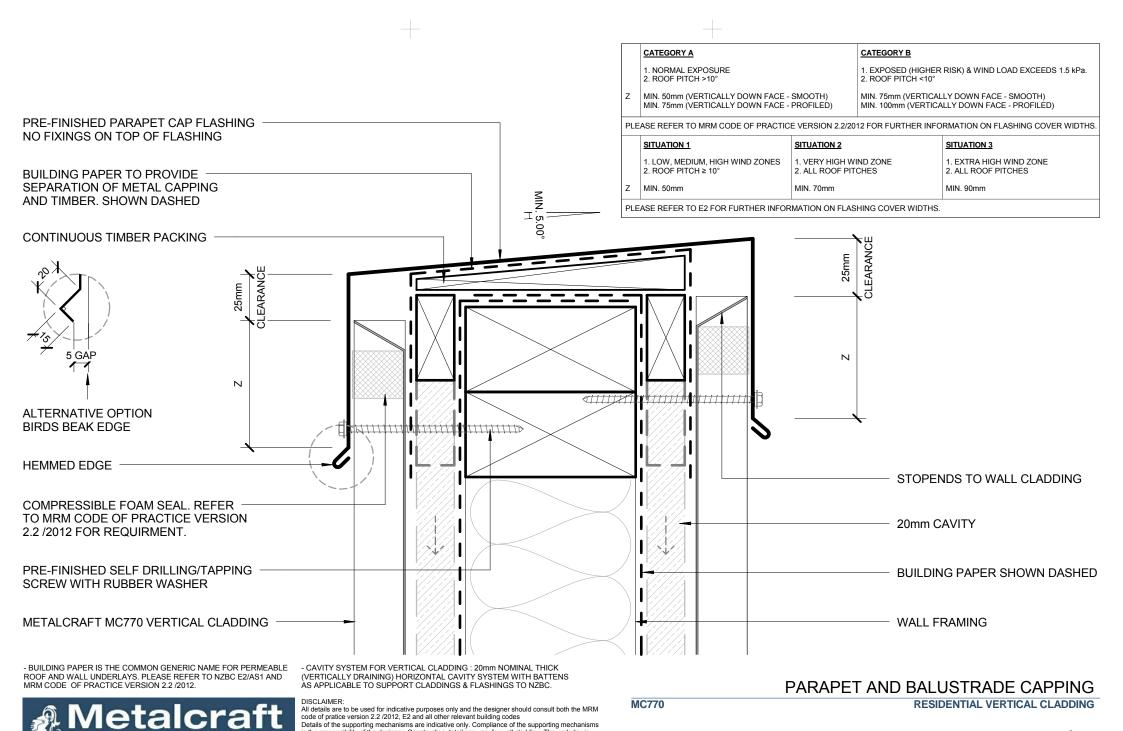
00 / 20

01 / 20 PARAPET AND BALUSTRADE CAPPING 02 / 20 SOFFIT 03 / 20 **FLUSH WINDOW HEAD FLUSH WINDOW SILL** 04 / 20 05 / 20 **FLUSH WINDOW JAMB** 05A / 20 FLUSH WINDOW JAMB ALTERNATIVE OPTION 06 / 20 RECESSED WINDOW HEAD 07 / 20 RECESSED WINDOW SILL 08 / 20 **RECESSED WINDOW JAMB** 08A / 20 RECESSED WINDOW JAMB ALTERNATIVE OPTION 09 / 20 **BUTT WINDOW HEAD** 10 / 20 **BUTT WINDOW SILL** 11 / 20 **BUTT WINDOW JAMB** 11A / 20 **BUTT WINDOW JAMB ALTERNATIVE OPTION** 12 / 20 **METERBOX HEAD METERBOX SILL** 13 / 20 **METERBOX JAMB** 14 / 20 15 / 20 INTERNAL CORNER 16 / 20 **EXTERNAL CORNER** 17 / 20 **SOAKER FLASHING** 18 / 20 **BOTTOM OF CLADDING (FLUSH)** 19 / 20 **BOTTOM OF CLADDING (RECESSED)** 20 / 20 3D WINDOW FLASHINGS

> 0800 ROOFNZ (0800 766 369) www.metalcraftroofing.co.nz

Architectural / Specification Enquiries
Ph: 09 274 0408
Mobile: 027 603 1096
Email: Frances.charles@unitedindustries.co.nz

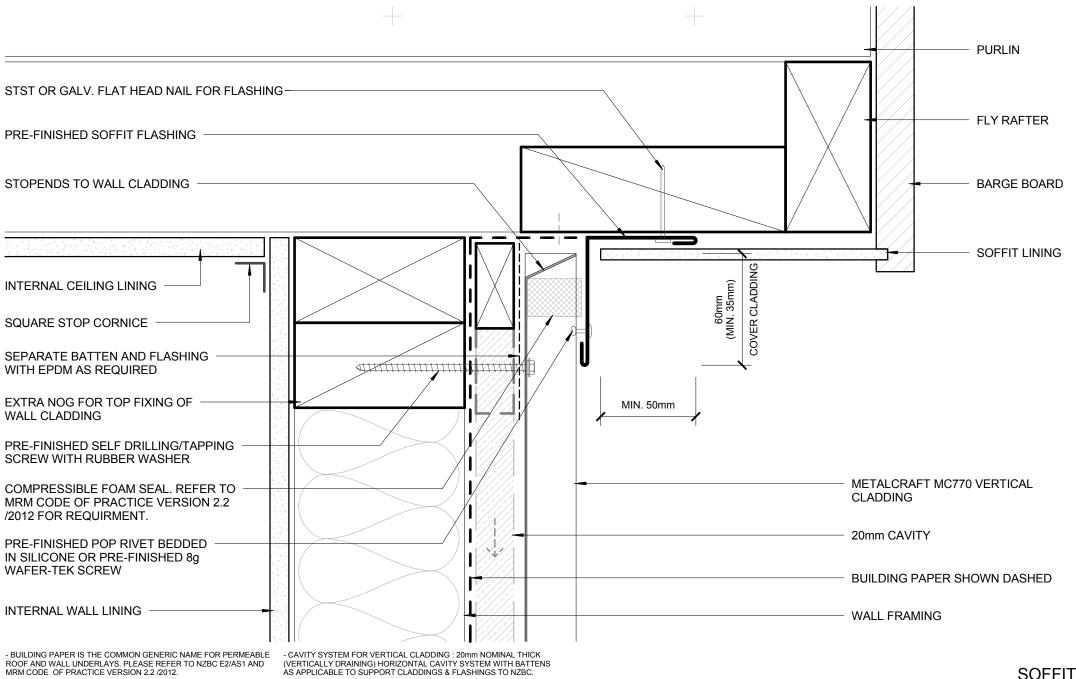




is the responsibility of the designer. Construction detail can vary for wall cladding. The underlay is

detailed as a single line for simplicity and is indicative only. Building paper type and method of

installation should comply with underlay manufacturers recommendations and NZBC regulations



Metalcraft

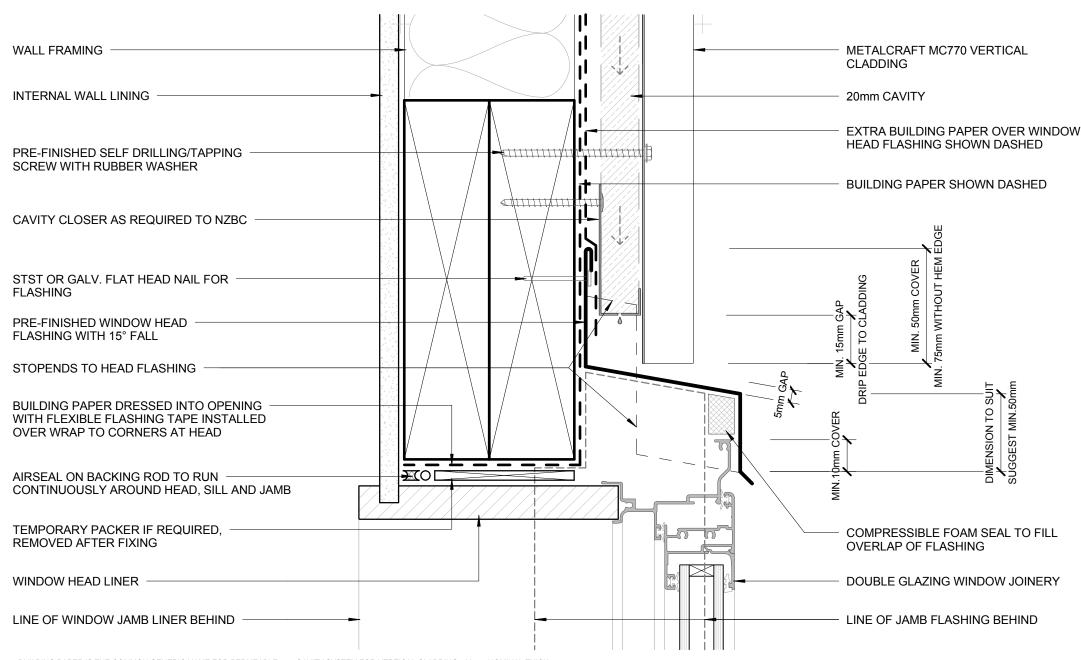
(VERTICALLY DRAINING) HORIZONTAL CAVITY SYSTEM WITH BATTENS AS APPLICABLE TO SUPPORT CLADDINGS & FLASHINGS TO NZBC.

DISCLAIMER:
All details are to be used for indicative purposes only and the designer should consult both the MRM code of pratice version 2.2 /2012, E2 and all other relevant building codes Details of the supporting mechanisms are indicative only. Compliance of the supporting mechanisms is the responsibility of the designer. Construction detail can vary for wall cladding. The underlay is detailed as a single line for simplicity and is indicative only. Building paper type and method of installation should comply with underlay manufacturers recommendations and NZBC regulations

MC770

RESIDENTIAL VERTICAL CLADDING

Reference RVMC770 Date 2015 Scale 1:2 02 / 20



letalcraft

 - CAVITY SYSTEM FOR VERTICAL CLADDING: 20mm NOMINAL THICK (VERTICALLY DRAINING) HORIZONTAL CAVITY SYSTEM WITH BATTENS AS APPLICABLE TO SUPPORT CLADDINGS & FLASHINGS TO NZBC.

DISCLAIMER:

All details are to be used for indicative purposes only and the designer should consult both the MRM code of pratice version 2.2 /2012, E2 and all other relevant building codes Details of the supporting mechanisms are indicative only. Compliance of the supporting mechanisms is the responsibility of the designer. Construction detail can vary for wall cladding. The underlay is detailed as a single line for simplicity and is indicative only. Building paper type and method of installation should comply with underlay manufacturers recommendations and NZBC regulations.

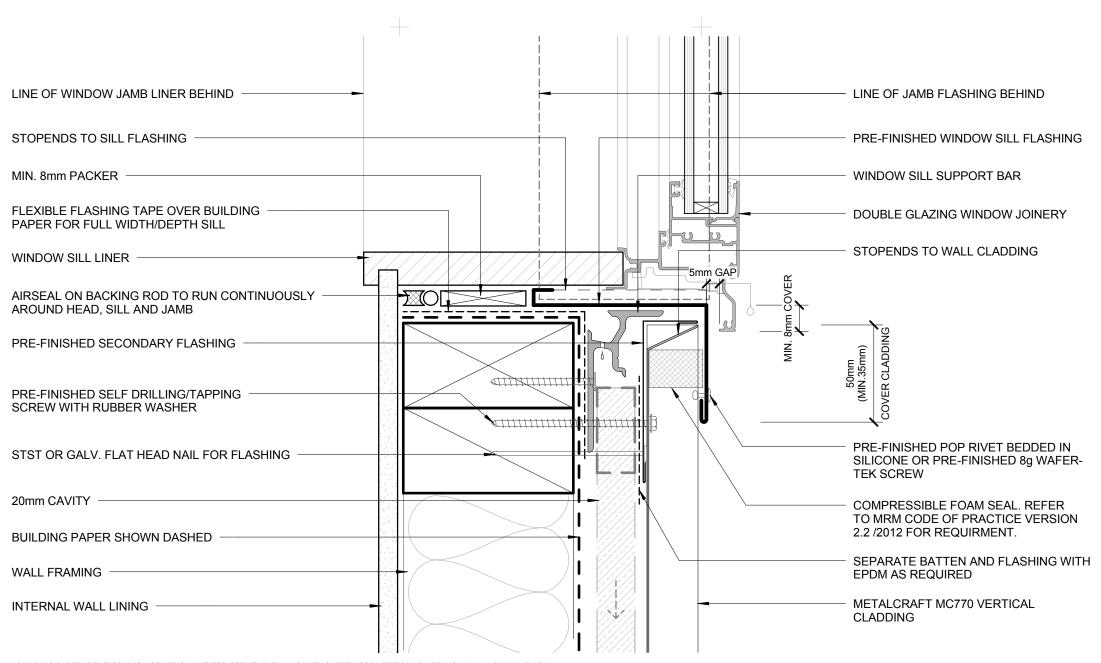
FLUSH WINDOW HEAD

RESIDENTIAL VERTICAL CLADDING

Reference RVMC770 Date 2015 Scale 1:2

MC770

Sheet **03 / 20**



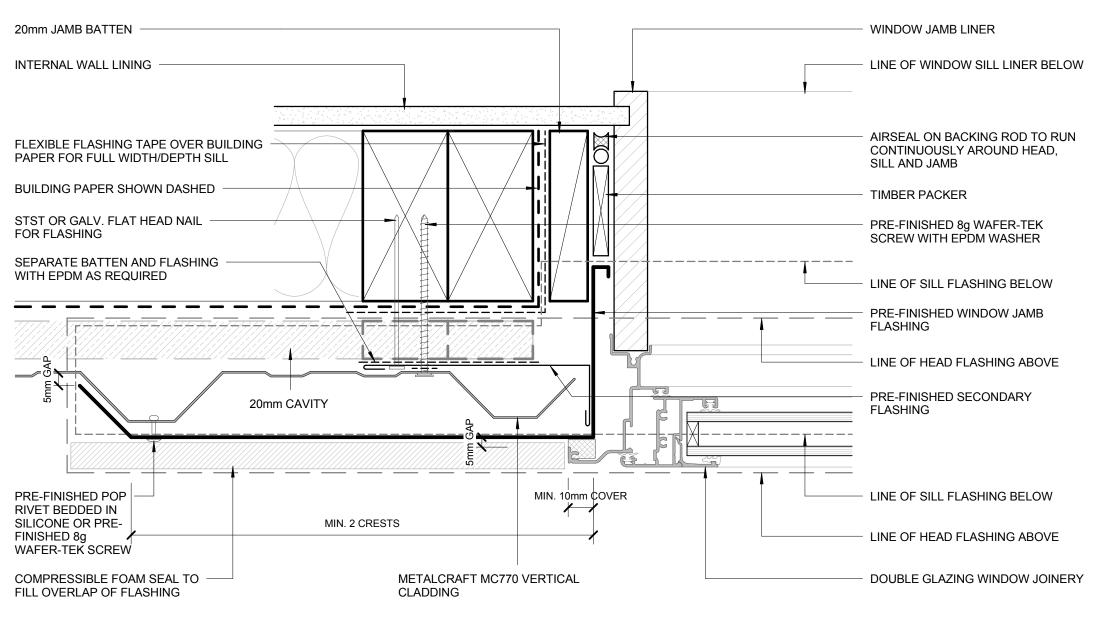
- CAVITY SYSTEM FOR VERTICAL CLADDING: 20mm NOMINAL THICK (VERTICALLY DRAINING) HORIZONTAL CAVITY SYSTEM WITH BATTENS AS APPLICABLE TO SUPPORT CLADDINGS & FLASHINGS TO NZBC.

DISCLAIMER:
All details are to be used for indicative purposes only and the designer should consult both the MRM code of pratice version 2.2 /2012, E2 and all other relevant building codes Details of the supporting mechanisms are indicative only. Compliance of the supporting mechanisms is the responsibility of the designer. Construction detail can vary for wall cladding. The underlay is detailed as a single line for simplicity and is indicative only. Building paper type and method of installation should comply with underlay manufacturers recommendations and NZBC regulations

FLUSH WINDOW SILL

MC770 RESIDENTIAL VERTICAL CLADDING





- BUILDING PAPER IS THE COMMON GENERIC NAME FOR PERMEABLE ROOF AND WALL UNDERLAYS. PLEASE REFER TO NZBC E2/AS1 AND MRM CODE OF PRACTICE VERSION 2.2 /2012.

- CAVITY SYSTEM FOR VERTICAL CLADDING: 20mm NOMINAL THICK (VERTICALLY DRAINING) HORIZONTAL CAVITY SYSTEM WITH BATTENS AS APPLICABLE TO SUPPORT CLADDINGS & FLASHINGS TO XZBC.

DISCLAIMER:

All details are to be used for indicative purposes only and the designer should consult both the MRM code of pratice version 2.2 (2012, E2 and all other relevant building codes Details of the supporting mechanisms are indicative only. Compliance of the supporting mechanisms is the responsibility of the designer. Construction detail can vary for wall cladding. The underlay is detailed as a single line for simplicity and is indicative only. Building paper type and method of installation should comply with underlay manufacturers recommendations and NZBC regulations.

FLUSH WINDOW JAMB

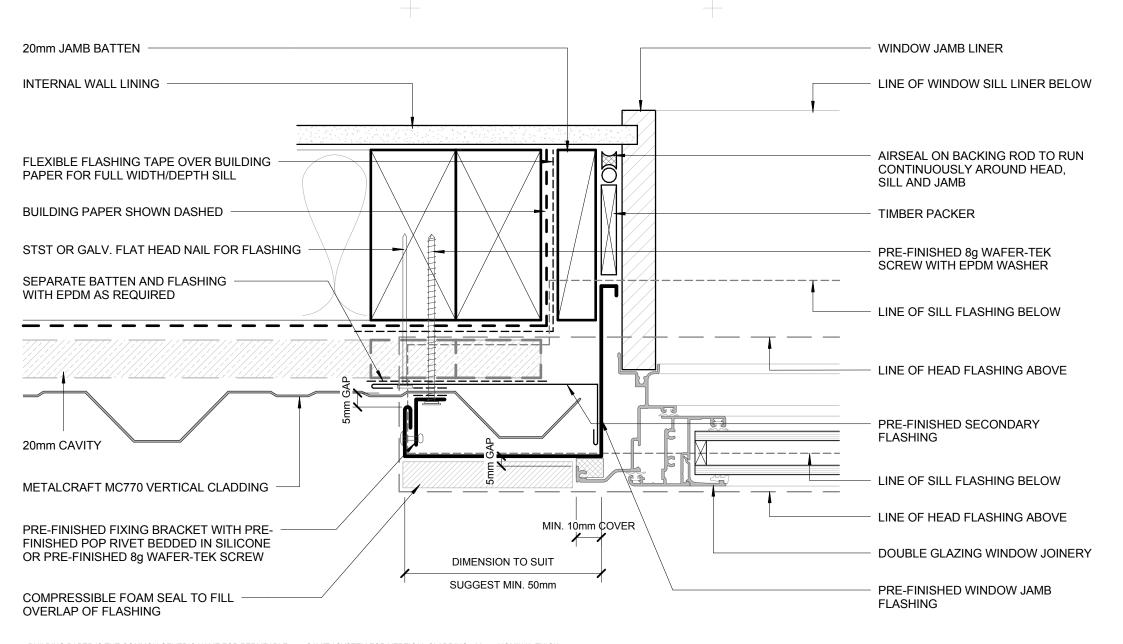
RESIDENTIAL VERTICAL CLADDING

Reference RVMC770 Date 2015 Scale 1:2

eet 05 / 20

Metalcraft

Roofing



etalcraft

- CAVITY SYSTEM FOR VERTICAL CLADDING : 20mm NOMINAL THICK (VERTICALLY DRAINING) HORIZONTAL CAVITY SYSTEM WITH BATTENS AS APPLICABLE TO SUPPORT CLADDINGS & FLASHINGS TO NZBC.

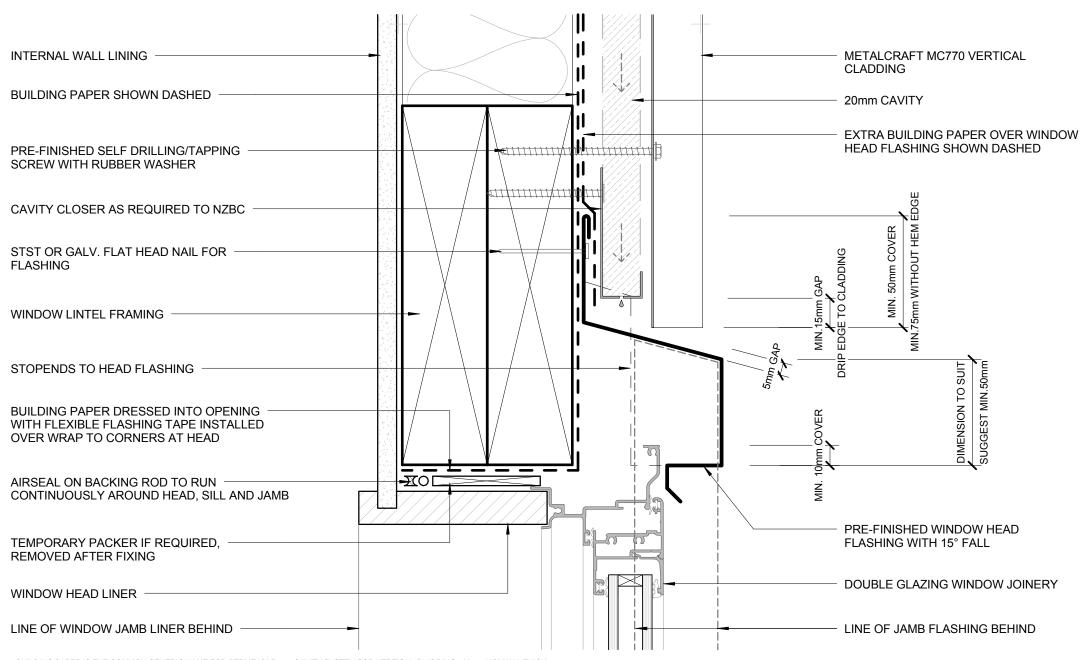
DISCLAIMER:

All details are to be used for indicative purposes only and the designer should consult both the MRM code of pratice version 0.2 /2012, E2 and all other relevant building codes Details of the supporting mechanisms are indicative only. Compliance of the supporting mechanisms is the responsibility of the designer. Construction detail can vary for wall cladding. The underlay is detailed as a single line for simplicity and is indicative only. Building paper type and method of installation should comply with underlay manufacturers recommendations and NZBC regulations.

FLUSH WINDOW JAMB ALTERNATIVE OPTION

MC770 RESIDENTIAL VERTICAL CLADDING

Reference RVMC770 Date 2015 Scale 1:2 Sheet **05A / 20**



etalcraft

- CAVITY SYSTEM FOR VERTICAL CLADDING: 20mm NOMINAL THICK (VERTICALLY DRAINING) HORIZONTAL CAVITY SYSTEM WITH BATTENS AS APPLICABLE TO SUPPORT CLADDINGS & FLASHINGS TO NZBC.

DISCLAIMER:
All details are to be used for indicative purposes only and the designer should consult both the MRM code of pratice version 2.2 /2012, E2 and all other relevant building codes Details of the supporting mechanisms are indicative only. Compliance of the supporting mechanisms is the responsibility of the designer. Construction detail can vary for wall cladding. The underlay is detailed as a single line for simplicity and is indicative only. Building paper type and method of installation should comply with underlay manufacturers recommendations and NZBC regulations

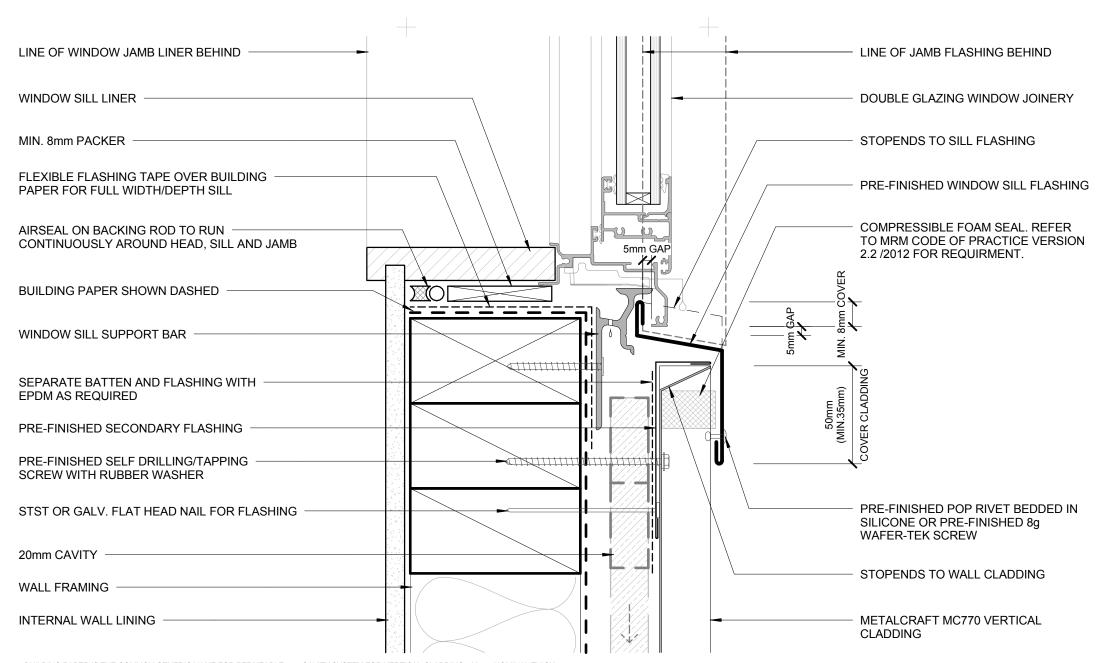
RECESSED WINDOW HEAD

RESIDENTIAL VERTICAL CLADDING

Date 2015 Scale 1:2 06 / 20

Reference RVMC770

MC770



- BUILDING PAPER IS THE COMMON GENERIC NAME FOR PERMEABLE ROOF AND WALL UNDERLAYS. PLEASE REFER TO NZBC E2/AS1 AND MRM CODE OF PRACTICE VERSION 2.2 /2012.

etalcraft

- CAVITY SYSTEM FOR VERTICAL CLADDING: 20mm NOMINAL THICK (VERTICALLY DRAINING) HORIZONTAL CAVITY SYSTEM WITH BATTENS AS APPLICABLE TO SUPPORT CLADDINGS & FLASHINGS TO NZBC.

DISCLAIMER:

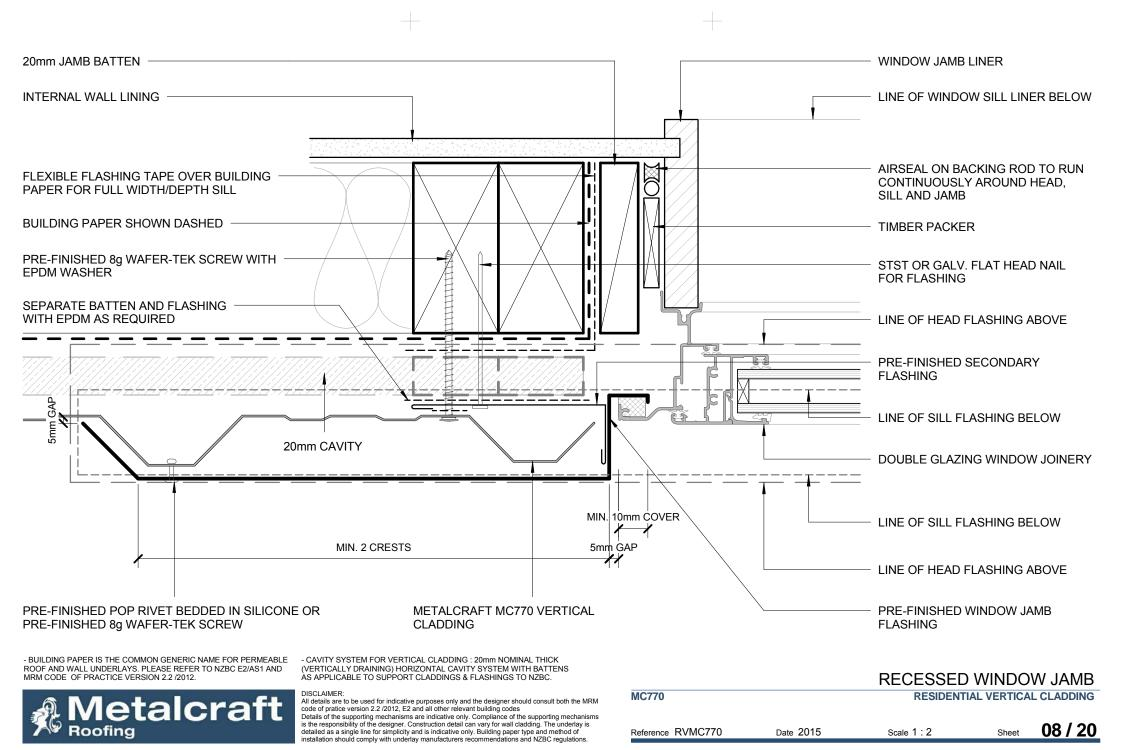
All details are to be used for indicative purposes only and the designer should consult both the MRM code of pratice version 2.2 /2012, E2 and all other relevant building codes Details of the supporting mechanisms are indicative only. Compliance of the supporting mechanisms is the responsibility of the designer. Construction detail can vary for wall cladding. The underlay is detailed as a single line for simplicity and is indicative only. Building paper type and method of installation should comply with underlay manufacturers recommendations and NZBC regulations.

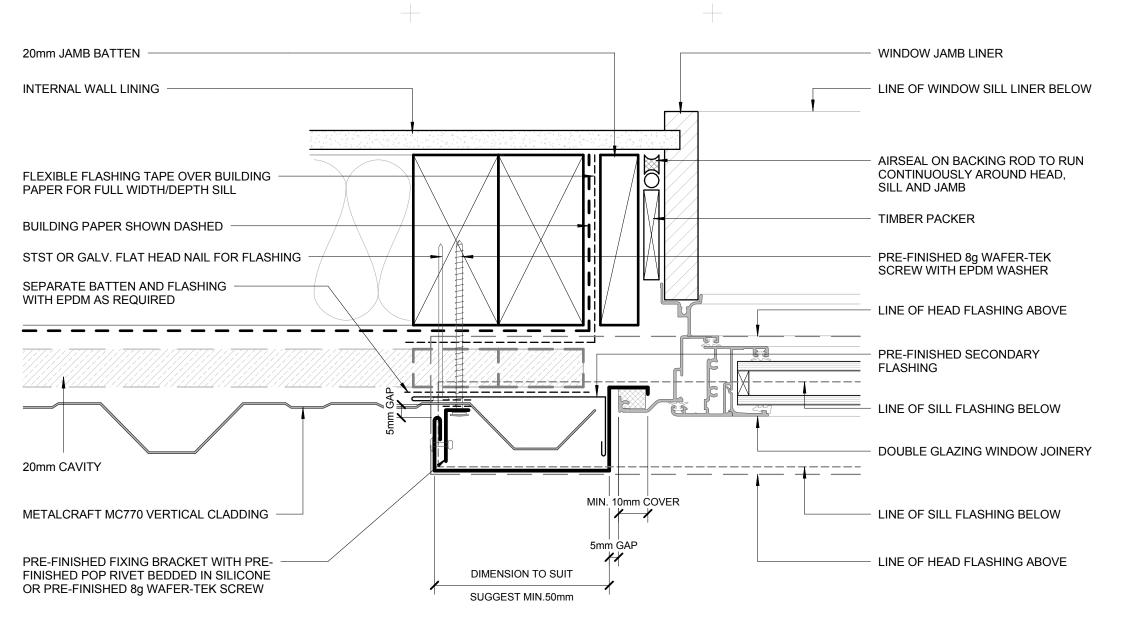
RECESSED WINDOW SILL

RESIDENTIAL VERTICAL CLADDING

Reference RVMC770 Date 2015 Scale 1:2 Shi

et 07 / 20





- BUILDING PAPER IS THE COMMON GENERIC NAME FOR PERMEABLE ROOF AND WALL UNDERLAYS. PLEASE REFER TO NZBC E2/AS1 AND MRM CODE OF PRACTICE VERSION 2.2 /2012.

etalcraft

- CAVITY SYSTEM FOR VERTICAL CLADDING : 20mm NOMINAL THICK (VERTICALLY DRAINING) HORIZONTAL CAVITY SYSTEM WITH BATTENS AS APPLICABLE TO SUPPORT CLADDINGS & FLASHINGS TO NZBC.

DISCLAIMER:

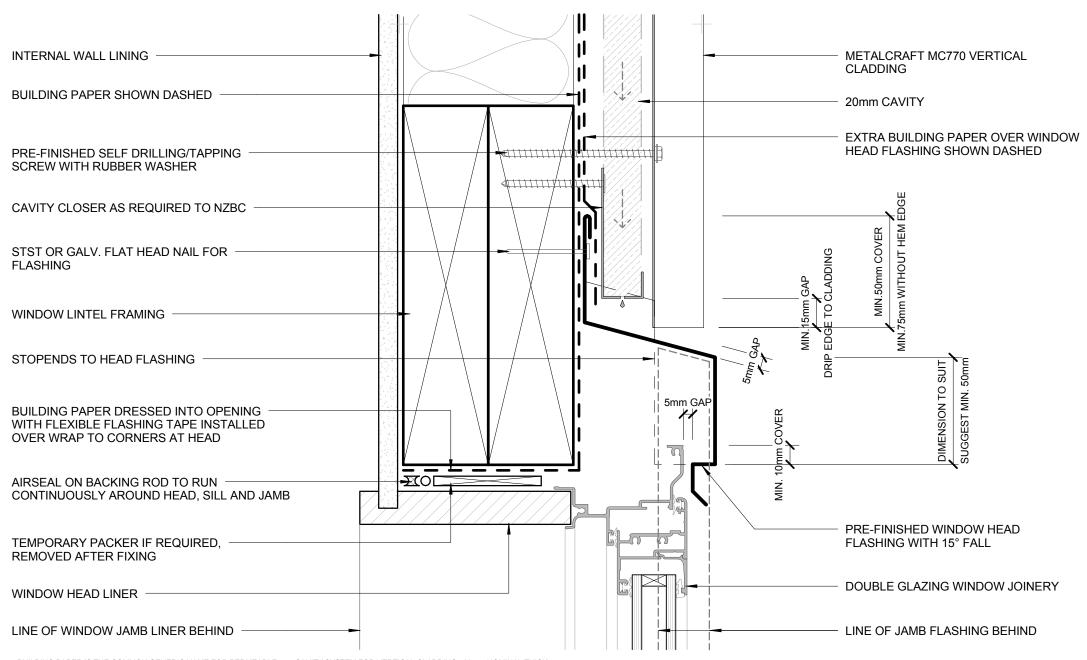
All details are to be used for indicative purposes only and the designer should consult both the MRM code of pratice version 2.2 (2012, E2 and all other relevant building codes Details of the supporting mechanisms in endicative only. Compliance of the supporting mechanisms is the responsibility of the designer. Construction detail can vary for wall cladding. The underlay is detailed as a single line for simplicity and is indicative only. Building paper type and method of installation should comply with underlay manufacturers recommendations and NZBC regulations.

RECESSED WINDOW JAMB ALTERNATIVE OPTION

DECIDENTIAL V

RESIDENTIAL VERTICAL CLADDING

Reference RVMC770 Date 2015 Scale 1 : 2 Sheet **08A / 20**



- BUILDING PAPER IS THE COMMON GENERIC NAME FOR PERMEABLE ROOF AND WALL UNDERLAYS. PLEASE REFER TO NZBC E2/AS1 AND MRM CODE OF PRACTICE VERSION 2.2 /2012.

etalcraft

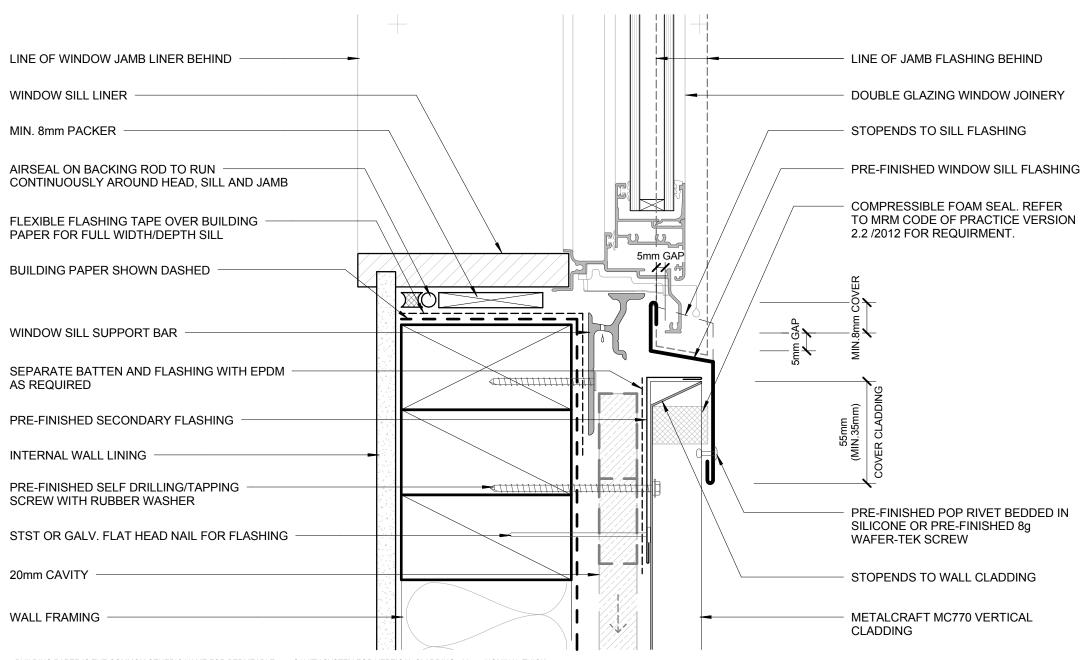
- CAVITY SYSTEM FOR VERTICAL CLADDING: 20mm NOMINAL THICK (VERTICALLY DRAINING) HORIZONTAL CAVITY SYSTEM WITH BATTENS AS APPLICABLE TO SUPPORT CLADDINGS & FLASHINGS TO NZBC.

DISCLAIMER: All details are to be used for indicative purposes only and the designer should consult both the MRM code of pratice version 2.2 /2012, E2 and all other relevant building codes Details of the supporting mechanisms are indicative only. Compliance of the supporting mechanisms is the responsibility of the designer. Construction detail can vary for wall cladding. The underlay is detailed as a single line for simplicity and is indicative only. Building paper type and method of installation should comply with underlay manufacturers recommendations and NZBC regulations

BUTT WINDOW HEAD

RESIDENTIAL VERTICAL CLADDING

Reference RVMC770 Date 2015 Scale 1:2 09 / 20



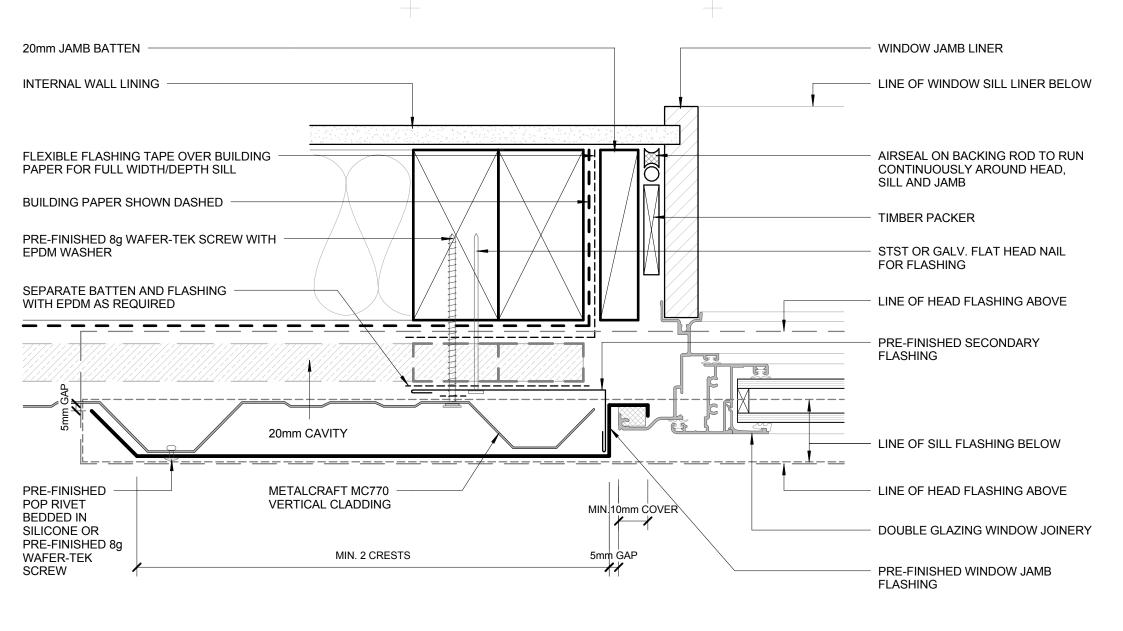
etalcraft

- CAVITY SYSTEM FOR VERTICAL CLADDING : 20mm NOMINAL THICK (VERTICALLY DRAINING) HORIZONTAL CAVITY SYSTEM WITH BATTENS AS APPLICABLE TO SUPPORT CLADDINGS & FLASHINGS TO NZBC.

DISCLAIMER:
All details are to be used for indicative purposes only and the designer should consult both the MRM code of pratice version 2.2 /2012, E2 and all other relevant building codes Details of the supporting mechanisms are indicative only. Compliance of the supporting mechanisms is the responsibility of the designer. Construction detail can vary for wall cladding. The underlay is detailed as a single line for simplicity and is indicative only. Building paper type and method of installation should comply with underlay manufacturers recommendations and NZBC regulations

BUTT WINDOW SILL

MC770 RESIDENTIAL VERTICAL CLADDING



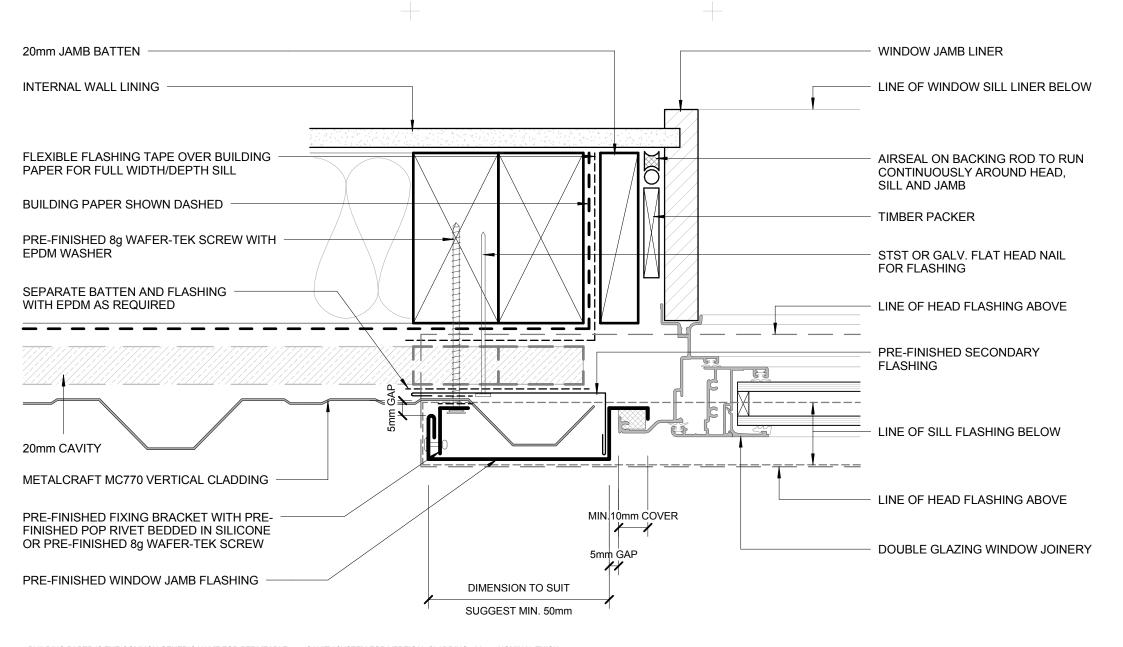
- CAVITY SYSTEM FOR VERTICAL CLADDING: 20mm NOMINAL THICK (VERTICALLY DRAINING) HORIZONTAL CAVITY SYSTEM WITH BATTENS AS APPLICABLE TO SUPPORT CLADDINGS & FLASHINGS TO NZBC.

DISCLAIMER:
All details are to be used for indicative purposes only and the designer should consult both the MRM code of pratice version 2.2 /2012, E2 and all other relevant building codes Details of the supporting mechanisms are indicative only. Compliance of the supporting mechanisms is the responsibility of the designer. Construction detail can vary for wall cladding. The underlay is detailed as a single line for simplicity and is indicative only. Building paper type and method of installation should comply with underlay manufacturers recommendations and NZBC regulations

BUTT WINDOW JAMB

MC770 RESIDENTIAL VERTICAL CLADDING





etalcraft |

- CAVITY SYSTEM FOR VERTICAL CLADDING : 20mm NOMINAL THICK (VERTICALLY DRAINING) HORIZONTAL CAVITY SYSTEM WITH BATTENS AS APPLICABLE TO SUPPORT CLADDINGS & FLASHINGS TO NZBC.

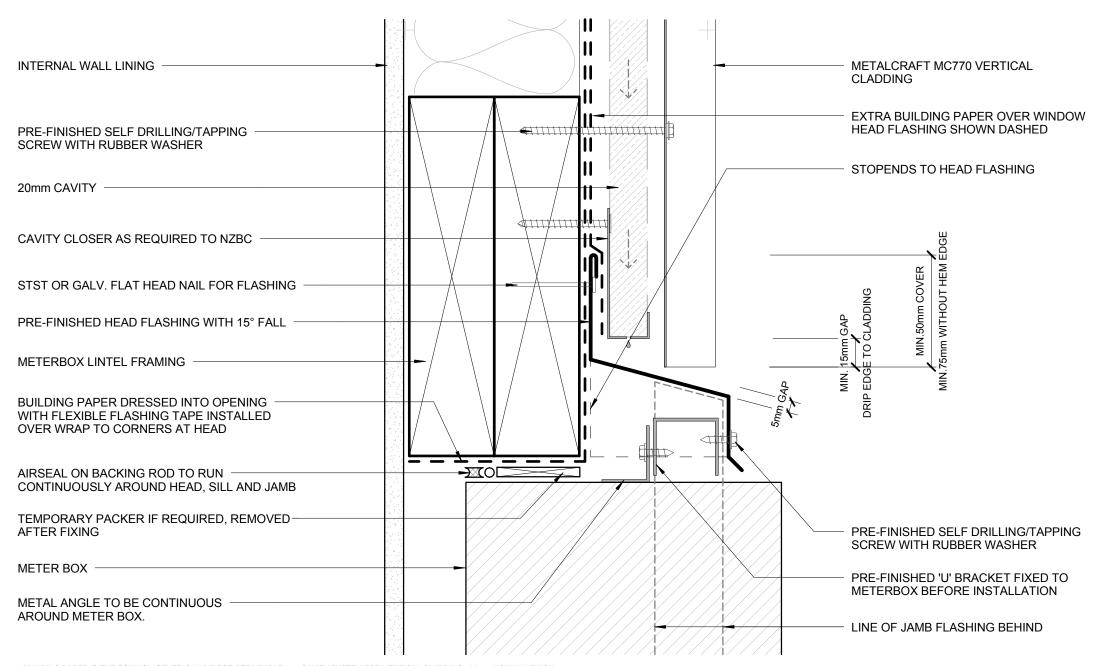
DISCLAIMER:

All details are to be used for indicative purposes only and the designer should consult both the MRM code of pratice version 2.2 /2012, E2 and all other relevant building codes Details of the supporting mechanisms are indicative only. Compliance of the supporting mechanisms is the responsibility of the designer. Construction detail can vary for wall cladding. The underlay is detailed as a single line for simplicity and is indicative only. Building paper type and method of installation should comply with underlay manufacturers recommendations and NZBC regulations.

BUTT WINDOW JAMB ALTERNATIVE OPTION

MC770 RESIDENTIAL VERTICAL CLADDING

Reference RVMC770 Date 2015 Scale 1 : 2 Sheet 11A / 20

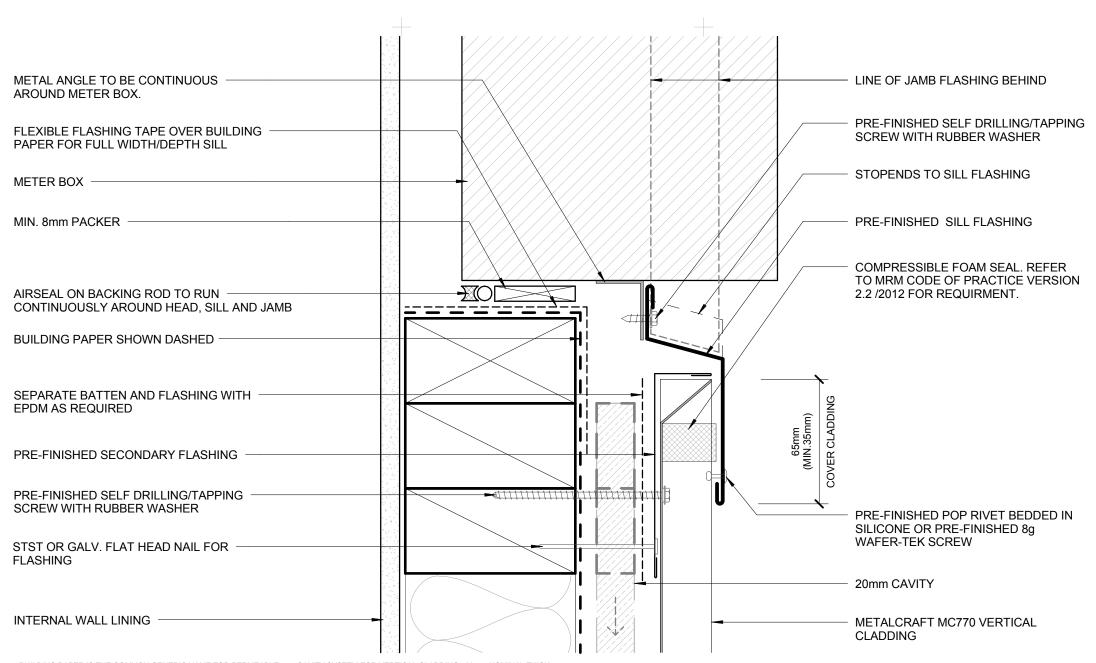


- CAVITY SYSTEM FOR VERTICAL CLADDING: 20mm NOMINAL THICK (VERTICALLY DRAINING) HORIZONTAL CAVITY SYSTEM WITH BATTENS AS APPLICABLE TO SUPPORT CLADDINGS & FLASHINGS TO NZBC.

DISCLAIMER:
All details are to be used for indicative purposes only and the designer should consult both the MRM code of pratice version 2.2 /2012, E2 and all other relevant building codes Details of the supporting mechanisms are indicative only. Compliance of the supporting mechanisms is the responsibility of the designer. Construction detail can vary for wall cladding. The underlay is detailed as a single line for simplicity and is indicative only. Building paper type and method of installation should comply with underlay manufacturers recommendations and NZBC regulations

METERBOX HEAD

MC770 RESIDENTIAL VERTICAL CLADDING



- BUILDING PAPER IS THE COMMON GENERIC NAME FOR PERMEABLE ROOF AND WALL UNDERLAYS. PLEASE REFER TO NZBC E2/AS1 AND MRM CODE OF PRACTICE VERSION 2.2 /2012.

- CAVITY SYSTEM FOR VERTICAL CLADDING: 20mm NOMINAL THICK (VERTICALLY DRAINING) HORIZONTAL CAVITY SYSTEM WITH BATTENS AS APPLICABLE TO SUPPORT CLADDINGS & FLASHINGS TO NZBC.

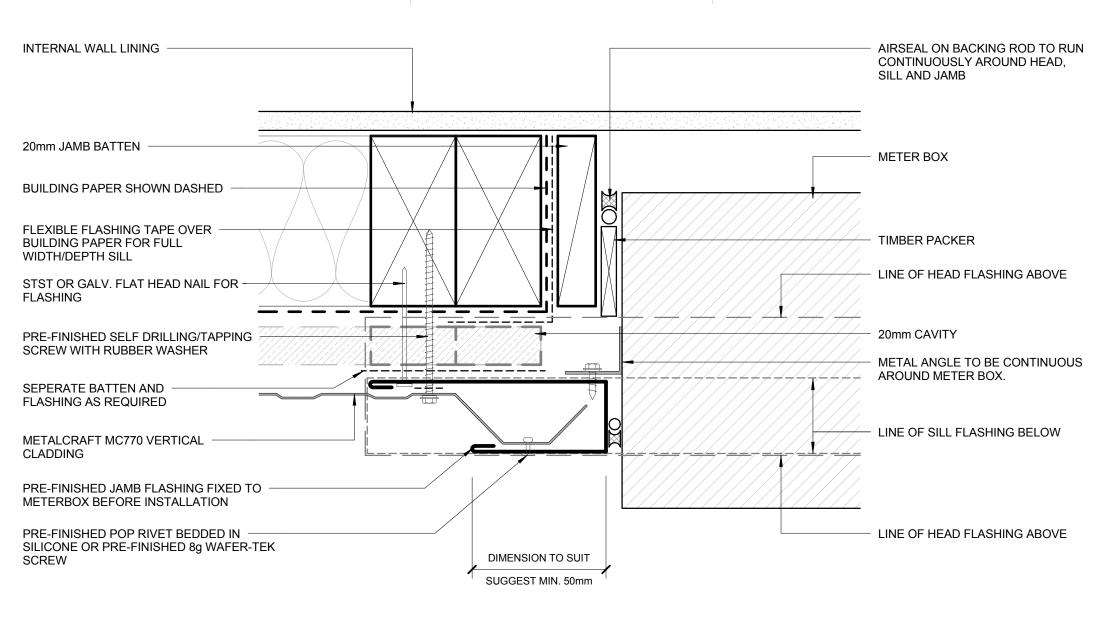
DISCLAIMER: All details are to be used for indicative purposes only and the designer should consult both the MRM code of pratice version 2.2 /2012, E2 and all other relevant building codes Details of the supporting mechanisms are indicative only. Compliance of the supporting mechanisms is the responsibility of the designer. Construction detail can vary for wall cladding. The underlay is detailed as a single line for simplicity and is indicative only. Building paper type and method of installation should comply with underlay manufacturers recommendations and NZBC regulations

METERBOX SILL

RESIDENTIAL VERTICAL CLADDING

Reference RVMC770 Date 2015 Scale 1:2 13 / 20

Metalcraft



- CAVITY SYSTEM FOR VERTICAL CLADDING : 20mm NOMINAL THICK (VERTICALLY DRAINING) HORIZONTAL CAVITY SYSTEM WITH BATTENS AS APPLICABLE TO SUPPORT CLADDINGS & FLASHINGS TO NZBC.

DISCLAIMER:

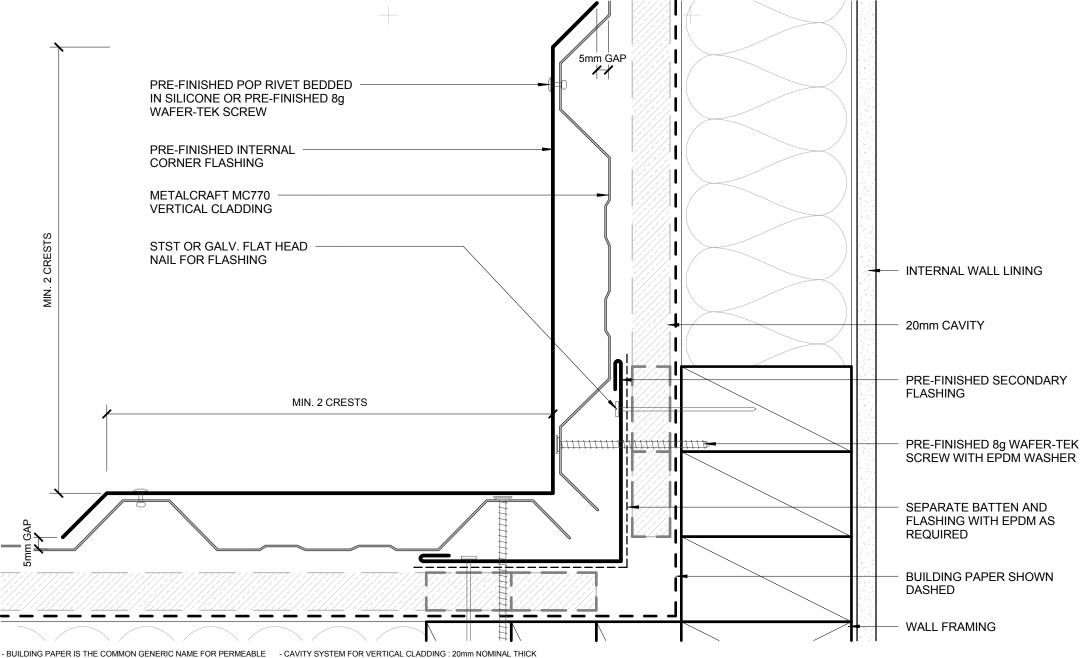
All details are to be used for indicative purposes only and the designer should consult both the MRM code of pratice version 2.2 /2012, E2 and all other relevant building codes Details of the supporting mechanisms are indicative only. Compliance of the supporting mechanisms is the responsibility of the designer. Construction detail can vary for wall cladding. The underlay is detailed as a single line for simplicity and is indicative only. Building paper type and method of installation should comply with underlay manufacturers recommendations and NZBC regulations.

METERBOX JAMB

MC770 RESIDENTIAL VERTICAL CLADDING

Reference RVMC770 Date 2015 Scale 1 : 2 Sheet 14 / 20





ROOF AND WALL UNDERLAYS. PLEASE REFER TO NZBC E2/AS1 AND MRM CODE OF PRACTICE VERSION 2.2 /2012.

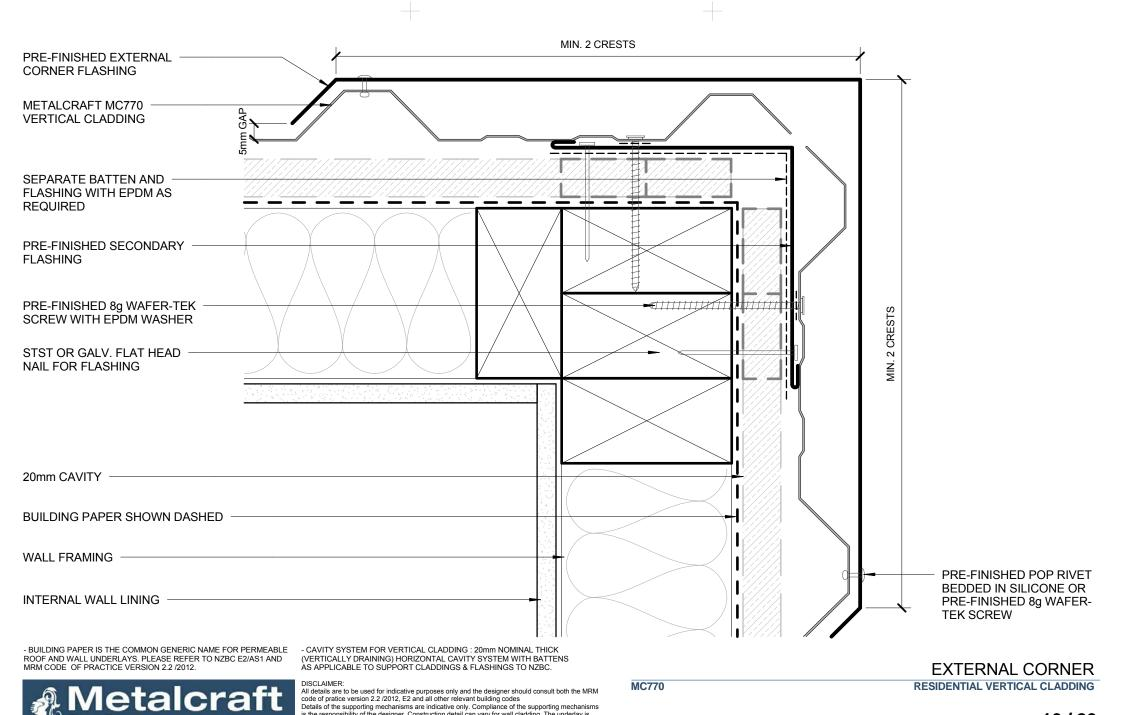
Metalcraft

(VERTICALLY DRAINING) HORIZONTAL CAVITY SYSTEM WITH BATTENS AS APPLICABLE TO SUPPORT CLADDINGS & FLASHINGS TO NZBC.

DISCLAIMER:
All details are to be used for indicative purposes only and the designer should consult both the MRM code of pratice version 2.2 /2012, E2 and all other relevant building codes
Details of the supporting mechanisms are indicative only. Compliance of the supporting mechanisms is the responsibility of the designer. Construction detail can vary for wall cladding. The underlay is detailed as a single line for simplicity and is indicative only. Building paper type and method of installation should comply with underlay manufacturers recommendations and NZBC regulations.

MC770

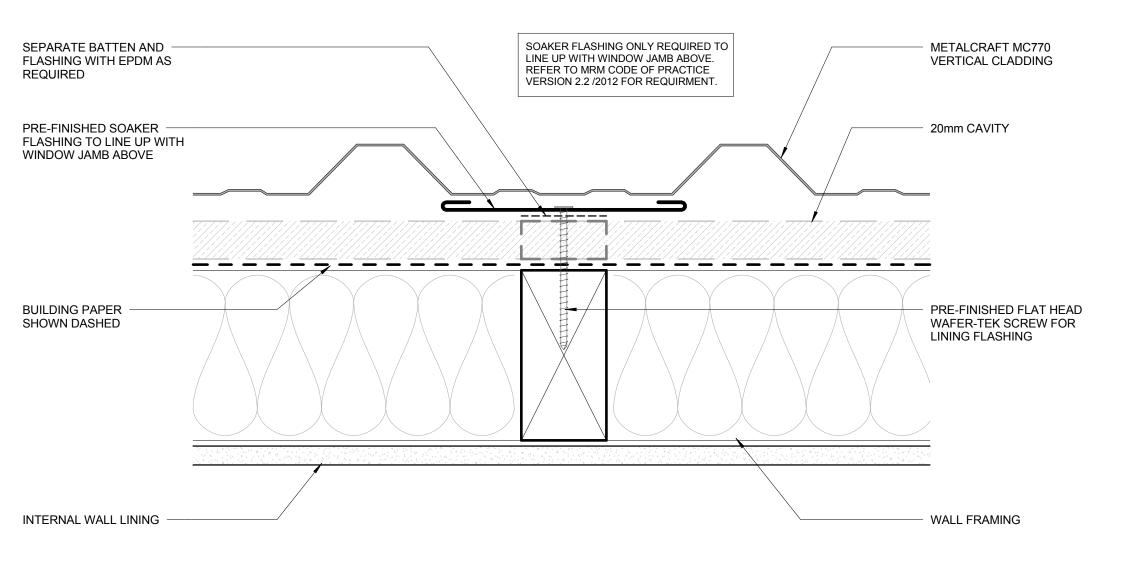
INTERNAL CORNER RESIDENTIAL VERTICAL CLADDING



is the responsibility of the designer. Construction detail can vary for wall cladding. The underlay is

detailed as a single line for simplicity and is indicative only. Building paper type and method of

installation should comply with underlay manufacturers recommendations and NZBC regulations.



- BUILDING PAPER IS THE COMMON GENERIC NAME FOR PERMEABLE ROOF AND WALL UNDERLAYS. PLEASE REFER TO NZBC E2/AS1 AND MRM CODE OF PRACTICE VERSION 2.2 /2012.

Metalcraft

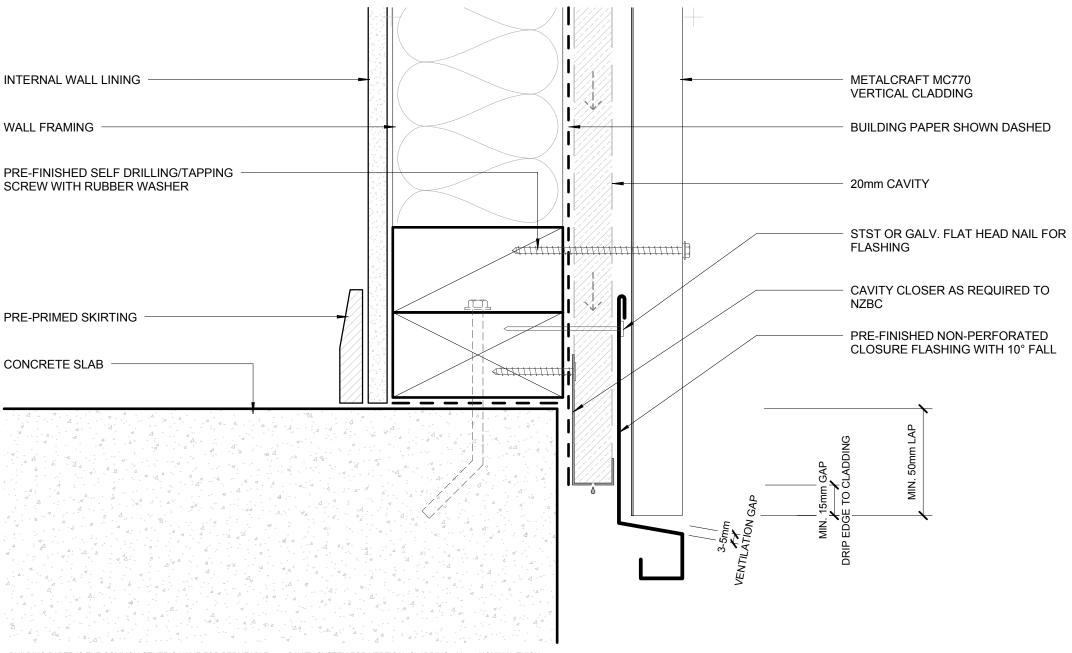
- CAVITY SYSTEM FOR VERTICAL CLADDING: 20mm NOMINAL THICK (VERTICALLY DRAINING) HORIZONTAL CAVITY SYSTEM WITH BATTENS AS APPLICABLE TO SUPPORT CLADDINGS & FLASHINGS TO NZBC.



DISCLAIMER:
All details are to be used for indicative purposes only and the designer should consult both the MRM code of pratice version 2.2 /2012, E2 and all other relevant building codes Details of the supporting mechanisms are indicative only. Compliance of the supporting mechanisms is the responsibility of the designer. Construction detail can vary for wall cladding. The underlay is detailed as a single line for simplicity and is indicative only. Building paper type and method of installation should comply with underlay manufacturers recommendations and NZBC regulations.

SOAKER FLASHING

RESIDENTIAL VERTICAL CLADDING



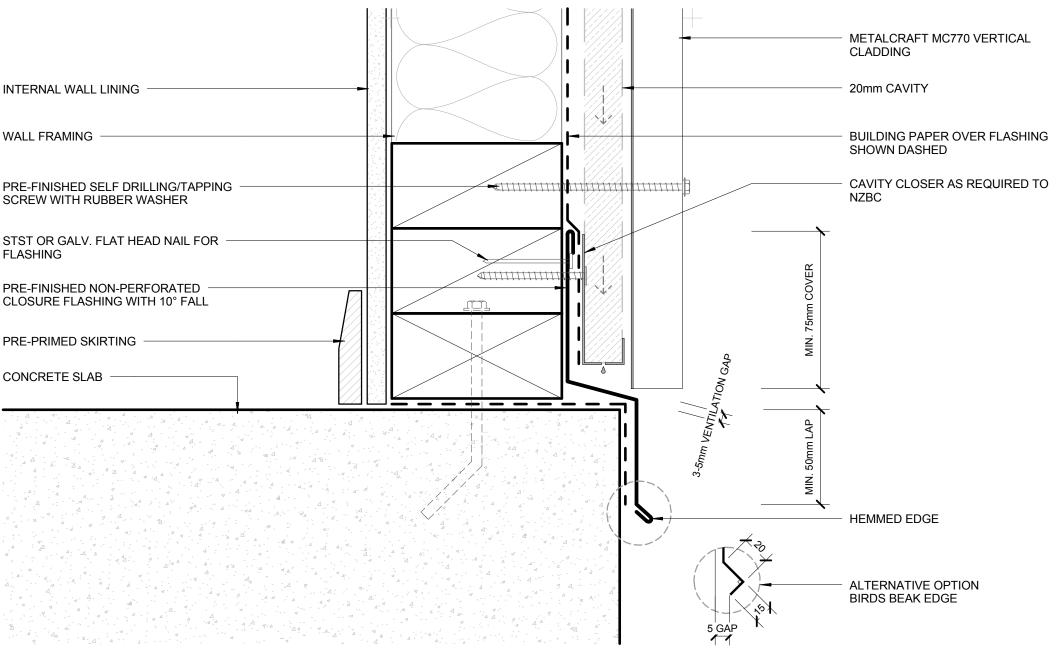
Metalcraft

(VERTICALLY DRAINING) HORIZONTAL CAVITY SYSTEM WITH BATTENS AS APPLICABLE TO SUPPORT CLADDINGS & FLASHINGS TO NZBC.

DISCLAIMER:
All details are to be used for indicative purposes only and the designer should consult both the MRM code of pratice version 2.2 /2012, E2 and all other relevant building codes
Details of the supporting mechanisms are indicative only. Compliance of the supporting mechanisms is the responsibility of the designer. Construction detail can vary for wall cladding. The underlay is detailed as a single line for simplicity and is indicative only. Building paper type and method of installation should comply with underlay manufacturers recommendations and NZBC regulations.

BOTTOM OF CLADDING (FLUSH)

MC770 RESIDENTIAL VERTICAL CLADDING



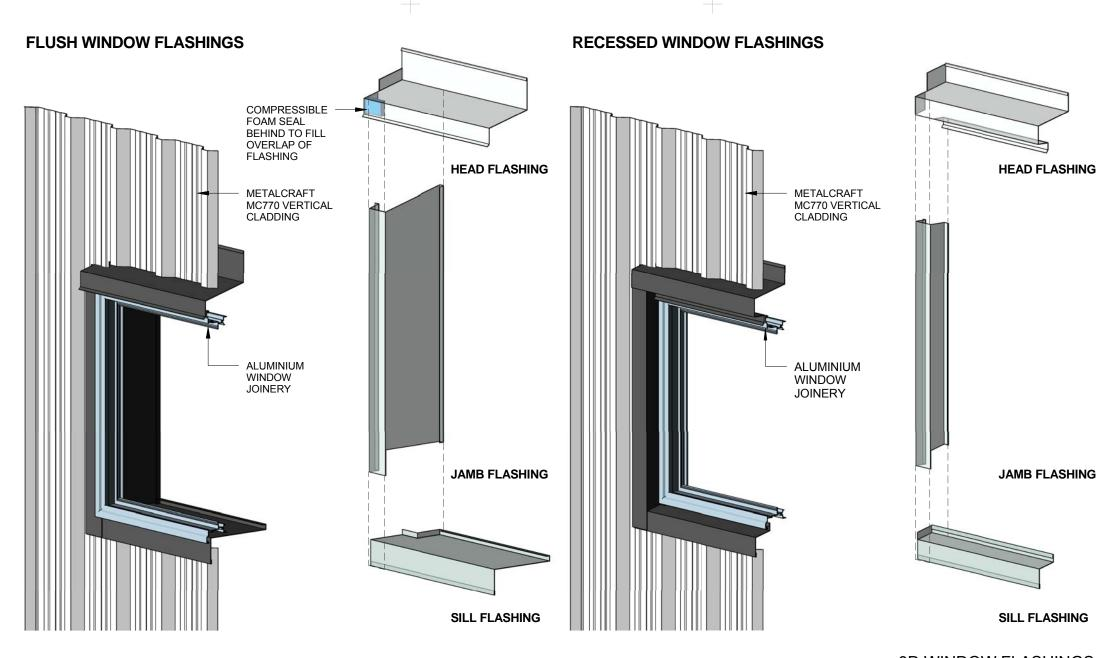
Metalcraft

(VERTICALLY DRAINING) HORIZONTAL CAVITY SYSTEM WITH BATTENS AS APPLICABLE TO SUPPORT CLADDINGS & FLASHINGS TO NZBC.

DISCLAIMER:
All details are to be used for indicative purposes only and the designer should consult both the MRM code of pratice version 2.2 /2012, E2 and all other relevant building codes
Details of the supporting mechanisms are indicative only. Compliance of the supporting mechanisms is the responsibility of the designer. Construction detail can vary for wall cladding. The underlay is detailed as a single line for simplicity and is indicative only. Building paper type and method of installation should comply with underlay manufacturers recommendations and NZBC regulations.

BOTTOM OF CLADDING (RECESSED)

MC770 RESIDENTIAL VERTICAL CLADDING





DISCLAIMER:
All details are to be used for indicative purposes only and the designer should consult both the MRM code of pratice version 2.2 /2012, E2 and all other relevant building codes
Details of the supporting mechanisms are indicative only. Compliance of the supporting mechanisms is the responsibility of the designer. Construction detail can vary for wall cladding. The underlay is detailed as a single line for simplicity and is indicative only. Building paper type and method of installation should comply with underlay manufacturers recommendations and NZBC regulations.

3D WINDOW FLASHINGS

MC770 RESIDENTIAL VERTICAL CLADDING

20 / 20 Reference RVMC770 Date 2015