### **DETAIL LIST**

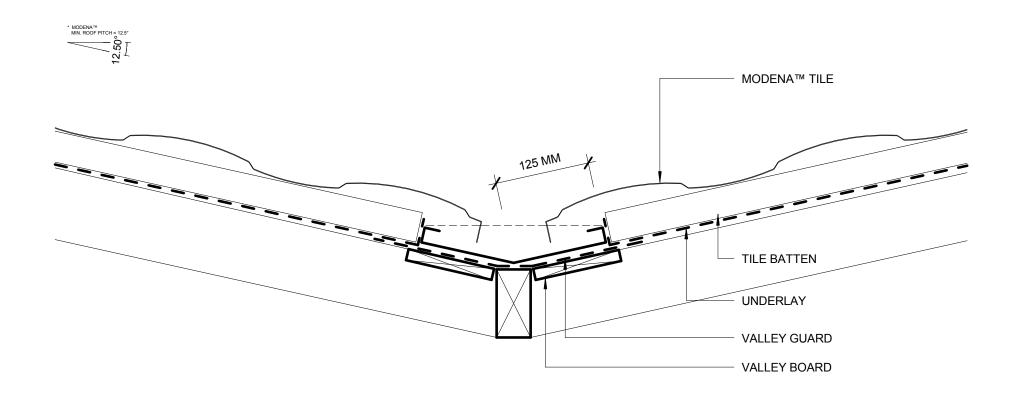
00 / 17	COVER SHEET
01 / 17	VALLEY FLASHING
02 / 17	BARREL RIDGE
03 / 17	ANGLE RIDGE
04 / 17	FOLDED RIDGE
05 / 17	BARREL BARGE
06 / 17	ANGLE BARGE
07 / 17	FOLDED BARGE
08 / 17	BARREL CAP BARGE
09 / 17	ANGLE CAP BARGE
10 / 17	FOLDED CAP BARGE
11 / 17	TILE BATTEN LAYOUT
12 / 17	TILE BATTEN LAYOUT
13 / 17	TILE BATTEN LAYOUT
14 / 17	CHIMNEY SIDE VIEW
15 / 17	HEAD APRON
16 / 17	SIDE FLASHING
17 / 17	SECRET GUTTER

## **RESIDENTIAL ROOFING**

0800 ROOFNZ (0800 766 369) www.metalcraftgroup.co.nz

Architectural / Specification Enquiries Ph: 09 274 0408 Mobile: 027 603 1096 Email: Frances.charles@unitedindustries.co.nz





DISCLAIMER:
All details are to be used for indicative purposes only and the designer should consult both the MRM code of practice, E2 and all other relevant building codes
Details of the supporting mechanisms are indicative only. Compliance of the supporting mechanisms is the responsibility of the designer. Construction detail can vary for wall cadding. The underlay is detailed as a single line for simplicity and is indicative only. Building paper type and method of installation should comply with underlay manufacturers recommendations and NZBC regulations.

\* - PLEASE REFER TO MRM CODE OF PRACTICE VERSION 3.0 /2017 AS

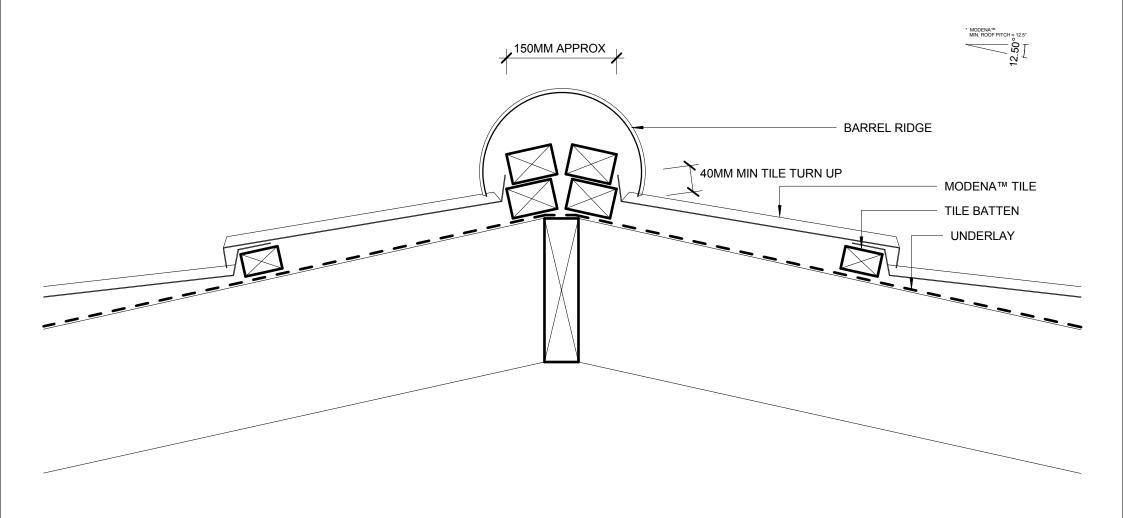
MINIMUM PITCH WILL INCREASE DEPENDING ON SHEET LENGTH.

**VALLEY FLASHING** RESIDENTIAL ROOFING

Date 31.07.2018 Reference RRT30 Scale 1 : 5

Metalcraft

Modena



- BUILDING PAPER IS THE COMMON GENERIC NAME FOR PERMEABLE ROOF AND WALL UNDERLAYS. PLEASE REFER TO NZBC E2/AS1 AND MRM CODE OF PRACTICE VERSION 3.0 /2017.

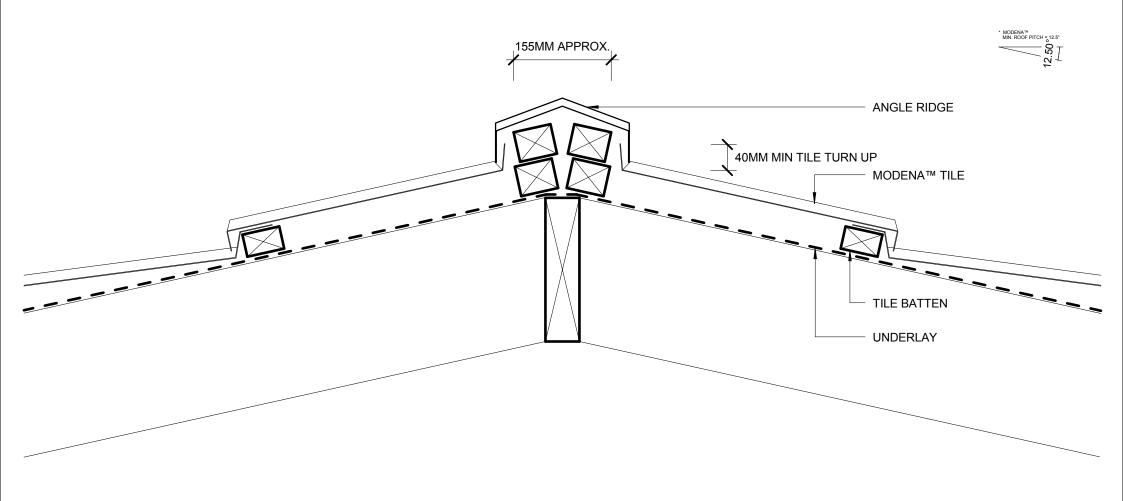
Metalcraft

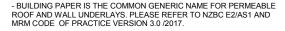
\* - PLEASE REFER TO MRM CODE OF PRACTICE VERSION 3.0 /2017 AS MINIMUM PITCH WILL INCREASE DEPENDING ON SHEET LENGTH.

DISCLAIMER:
All details are to be used for indicative purposes only and the designer should consult both the MRM code of practice, E2 and all other relevant building codes
Details of the supporting mechanisms are indicative only. Compliance of the supporting mechanisms is the responsibility of the designer. Construction detail can vary for wall cladding. The underlay is detailed as a single line for simplicity and is indicative only. Building paper type and method of installation should comply with underlay manufacturers recommendations and NZBC regulations.

**BARREL RIDGE** RESIDENTIAL ROOFING

02 / 17 Date 31.07.2018 Reference RRT30 Scale 1:5





<sup>\* -</sup> PLEASE REFER TO MRM CODE OF PRACTICE VERSION 3.0 /2017 AS MINIMUM PITCH WILL INCREASE DEPENDING ON SHEET LENGTH.

DISCLAIMER:
All details are to be used for indicative purposes only and the designer should consult both the MRM code of practice, E2 and all other relevant building codes
Details of the supporting mechanisms are indicative only. Compliance of the supporting mechanisms is the responsibility of the designer. Construction detail can vary for wall cladding. The underlay is detailed as a single line for simplicity and is indicative only. Building paper type and method of installation should comply with underlay manufacturers recommendations and NZBC regulations.

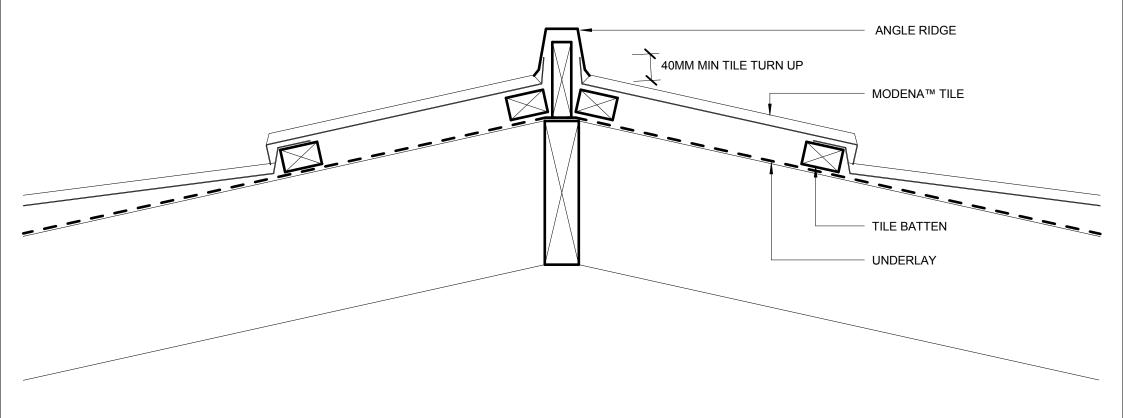
**ANGLE RIDGE RESIDENTIAL ROOFING** 

Date 31.07.2018 Reference RRT30 Scale 1:5

Metalcraft

Modena





Metalcraft

\* - PLEASE REFER TO MRM CODE OF PRACTICE VERSION 3.0 /2017 AS MINIMUM PITCH WILL INCREASE DEPENDING ON SHEET LENGTH.

DISCLAIMER:
All details are to be used for indicative purposes only and the designer should consult both the MRM code of practice, E2 and all other relevant building codes
Details of the supporting mechanisms are indicative only. Compliance of the supporting mechanisms is the responsibility of the designer. Construction detail can vary for wall cladding. The underlay is detailed as a single line for simplicity and is indicative only. Building paper type and method of installation should comply with underlay manufacturers recommendations and NZBC regulations.

Modena

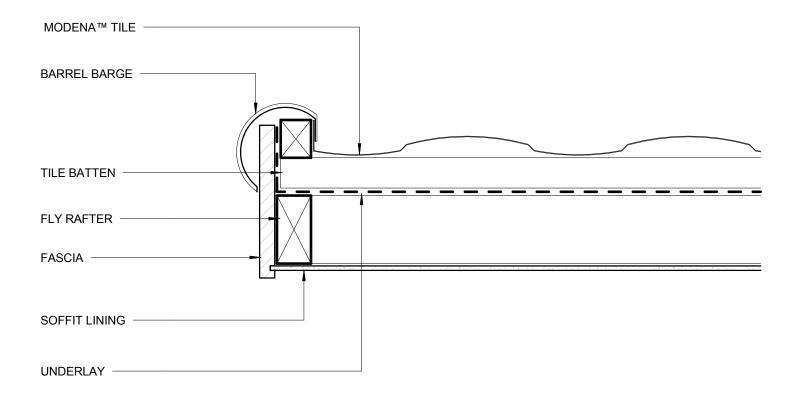
**FOLDED RIDGE RESIDENTIAL ROOFING** 

Scale 1:5

04 / 17

Date 31.07.2018 Reference RRT30

\* ROOF PITCH FOR VALLEYS AS PER E2.



- BUILDING PAPER IS THE COMMON GENERIC NAME FOR PERMEABLE ROOF AND WALL UNDERLAYS. PLEASE REFER TO NZBC E2/AS1 AND MRM CODE OF PRACTICE VERSION 3.0 /2017.



\* - PLEASE REFER TO MRM CODE OF PRACTICE VERSION 3.0 /2017 AS MINIMUM PITCH WILL INCREASE DEPENDING ON SHEET LENGTH.

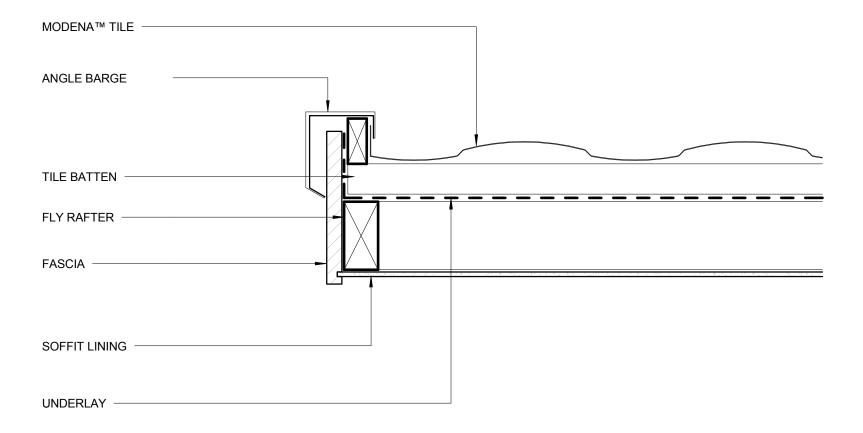
DISCLAIMER:
All details are to be used for indicative purposes only and the designer should consult both the MRM code of practice, E2 and all other relevant building codes
Details of the supporting mechanisms are indicative only. Compliance of the supporting mechanisms is the responsibility of the designer. Construction detail can vary for wall cladding. The underlay is detailed as a single line for simplicity and is indicative only. Building paper type and method of installation should comply with underlay manufacturers recommendations and NZBC regulations.

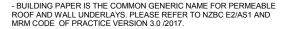
**BARREL BARGE RESIDENTIAL ROOFING** 

Date 31.07.2018

05 / 17

Modena





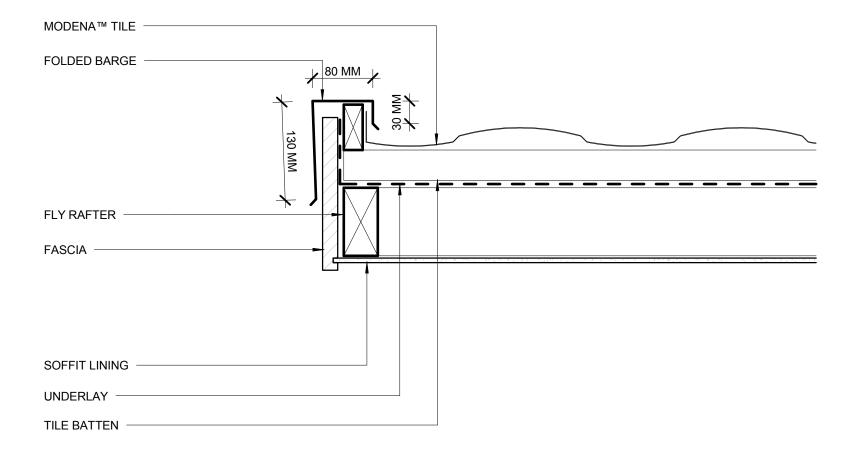
<sup>\* -</sup> PLEASE REFER TO MRM CODE OF PRACTICE VERSION 3.0 /2017 AS MINIMUM PITCH WILL INCREASE DEPENDING ON SHEET LENGTH.

DISCLAIMER:
All details are to be used for indicative purposes only and the designer should consult both the MRM code of practice, E2 and all other relevant building codes
Details of the supporting mechanisms are indicative only. Compliance of the supporting mechanisms is the responsibility of the designer. Construction detail can vary for wall cladding. The underlay is detailed as a single line for simplicity and is indicative only. Building paper type and method of installation should comply with underlay manufacturers recommendations and NZBC regulations.

**ANGLE BARGE** RESIDENTIAL ROOFING

06 / 17 Date 31.07.2018 Scale 1:5 Reference RRT30

Metalcraft



\* - PLEASE REFER TO MRM CODE OF PRACTICE VERSION 3.0 /2017 AS MINIMUM PITCH WILL INCREASE DEPENDING ON SHEET LENGTH.

DISCLAIMER:
All details are to be used for indicative purposes only and the designer should consult both the MRM code of practice, E2 and all other relevant building codes
Details of the supporting mechanisms are indicative only. Compliance of the supporting mechanisms is the responsibility of the designer. Construction detail can vary for wall cladding. The underlay is detailed as a single line for simplicity and is indicative only. Building paper type and method of installation should comply with underlay manufacturers recommendations and NZBC regulations.

**FOLDED BARGE** 

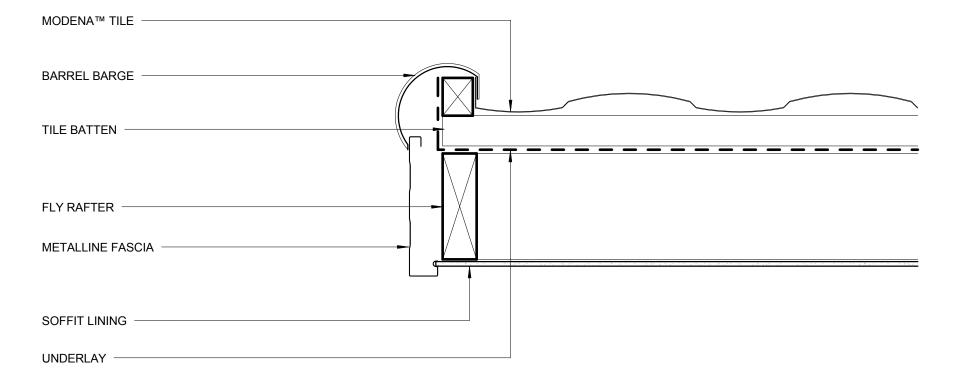
RESIDENTIAL ROOFING

07 / 17

Reference RRT30

Modena

Date 31.07.2018 Scale 1:5



\* - PLEASE REFER TO MRM CODE OF PRACTICE VERSION 3.0 /2017 AS MINIMUM PITCH WILL INCREASE DEPENDING ON SHEET LENGTH.

DISCLAIMER:
All details are to be used for indicative purposes only and the designer should consult both the MRM code of practice, E2 and all other relevant building codes
Details of the supporting mechanisms are indicative only. Compliance of the supporting mechanisms is the responsibility of the designer. Construction detail can vary for wall cladding. The underlay is detailed as a single line for simplicity and is indicative only. Building paper type and method of installation should comply with underlay manufacturers recommendations and NZBC regulations.

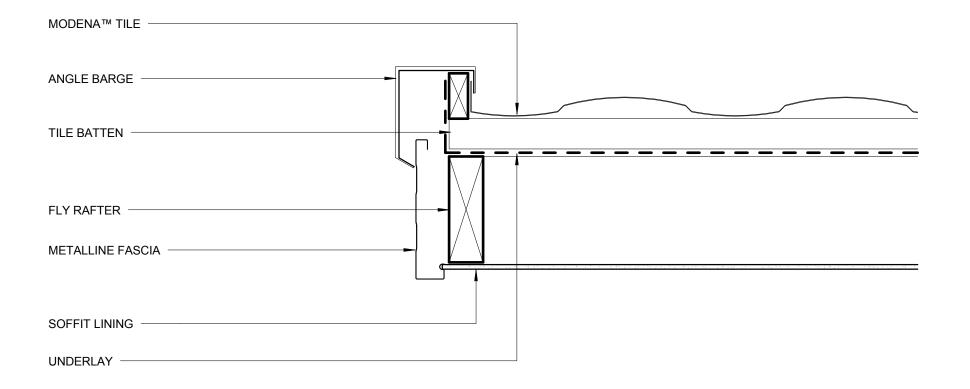
**BARREL CAP BARGE** 

Modena

**RESIDENTIAL ROOFING** 

Date 31.07.2018

Scale 1:5



Metalcraft

\* - PLEASE REFER TO MRM CODE OF PRACTICE VERSION 3.0 /2017 AS MINIMUM PITCH WILL INCREASE DEPENDING ON SHEET LENGTH.

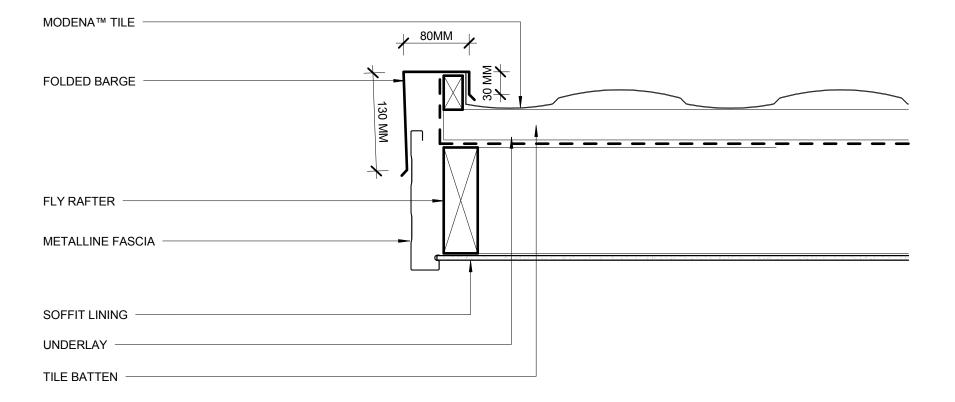
Modena

DISCLAIMER:
All details are to be used for indicative purposes only and the designer should consult both the MRM code of practice, E2 and all other relevant building codes
Details of the supporting mechanisms are indicative only. Compliance of the supporting mechanisms is the responsibility of the designer. Construction detail can vary for wall cadding. The underlay is detailed as a single line for simplicity and is indicative only. Building paper type and method of installation should comply with underlay manufacturers recommendations and NZBC regulations.

ANGLE CAP BARGE

**RESIDENTIAL ROOFING** 

09 / 17 Date 31.07.2018 Scale 1:5 Reference RRT30



\* - PLEASE REFER TO MRM CODE OF PRACTICE VERSION 3.0 /2017 AS MINIMUM PITCH WILL INCREASE DEPENDING ON SHEET LENGTH.

DISCLAIMER:
All details are to be used for indicative purposes only and the designer should consult both the MRM code of practice, E2 and all other relevant building codes
Details of the supporting mechanisms are indicative only. Compliance of the supporting mechanisms is the responsibility of the designer. Construction detail can vary for wall cladding. The underlay is detailed as a single line for simplicity and is indicative only. Building paper type and method of installation should comply with underlay manufacturers recommendations and NZBC regulations.

**FOLDED CAP BARGE** 

Modena

**RESIDENTIAL ROOFING** 

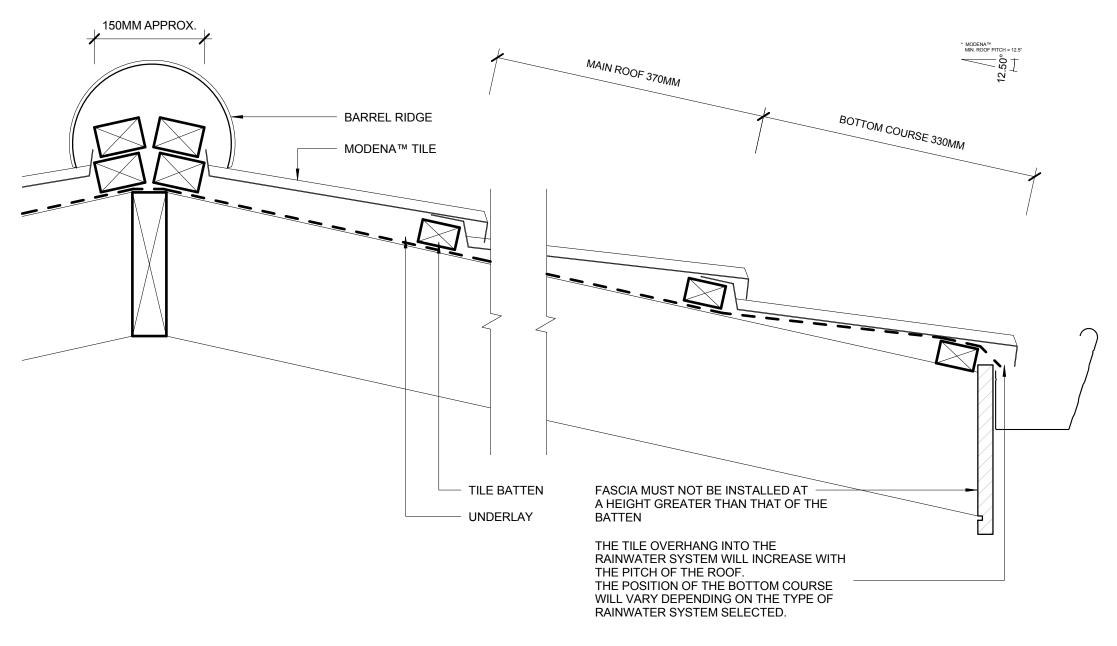
Date 31.07.2018

Scale 1:5

10 / 17

**Metalcraft** 

Reference RRT30



**Metalcraft** 

\* - PLEASE REFER TO MRM CODE OF PRACTICE VERSION 3.0 /2017 AS MINIMUM PITCH WILL INCREASE DEPENDING ON SHEET LENGTH.

DISCLAIMER:
All details are to be used for indicative purposes only and the designer should consult both the MRM code of practice, E2 and all other relevant building codes

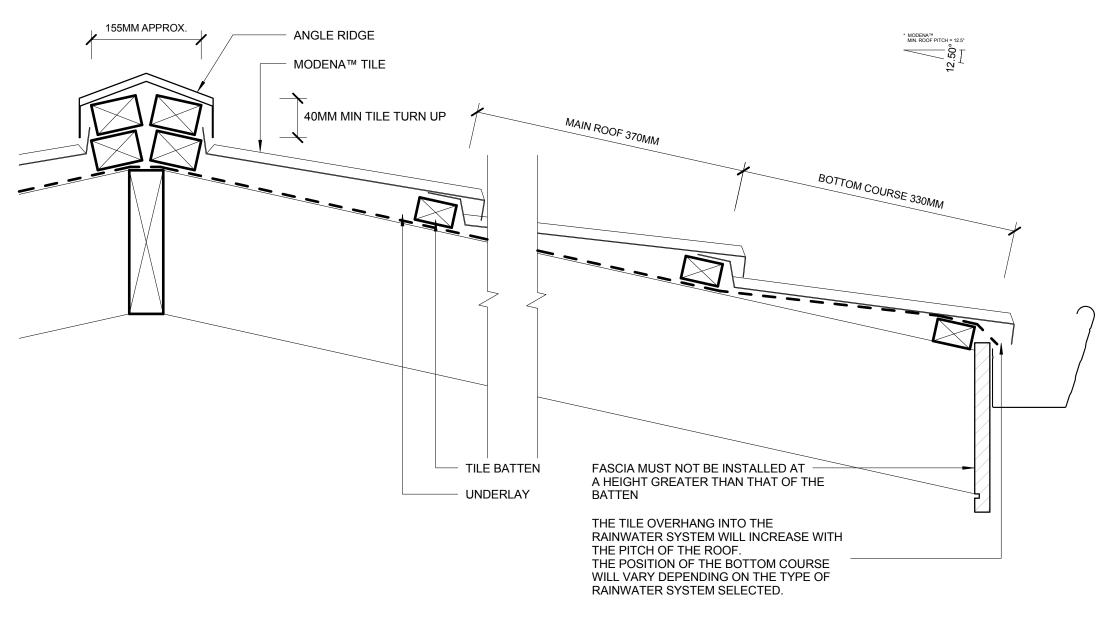
Details of the supporting mechanisms are indicative only. Compliance of the supporting mechanisms is the responsibility of the designer. Construction detail can vary for wall cladding. The underlay is detailed as a single line for simplicity and is indicative only. Building paper type and method of installation should comply with underlay manufacturers recommendations and NZBC regulations.

TILE BATTEN LAYOUT

Modena

**RESIDENTIAL ROOFING** 

Date 31.07.2018



- BUILDING PAPER IS THE COMMON GENERIC NAME FOR PERMEABLE ROOF AND WALL UNDERLAYS. PLEASE REFER TO NZBC E2/AS1 AND MRM CODE OF PRACTICE VERSION 3.0 /2017.

\* - PLEASE REFER TO MRM CODE OF PRACTICE VERSION 3.0 /2017 AS MINIMUM PITCH WILL INCREASE DEPENDING ON SHEET LENGTH.

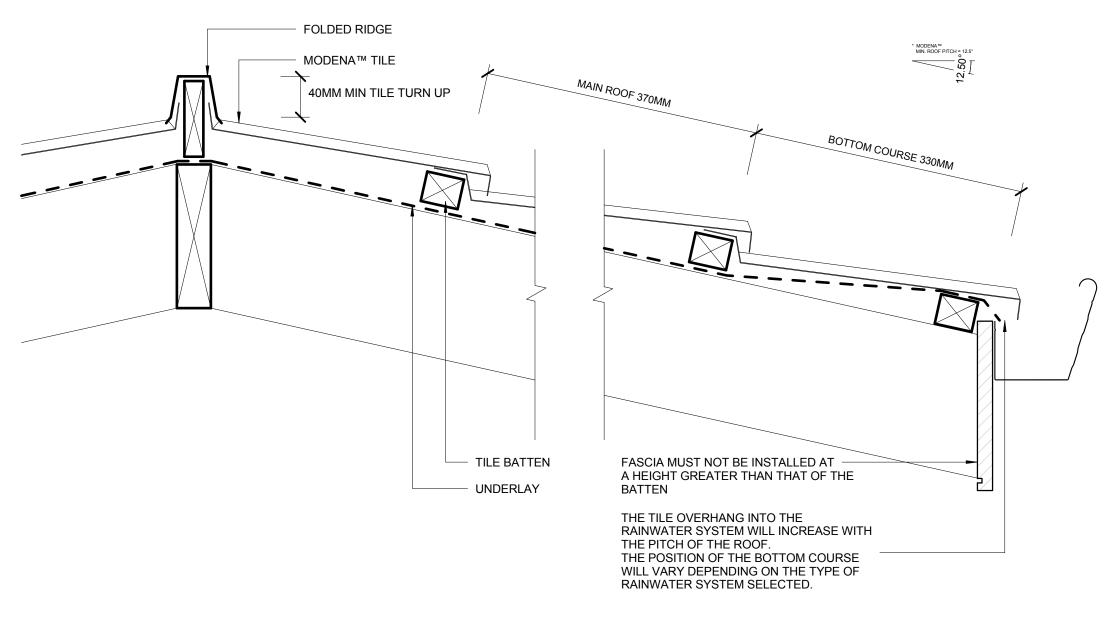
DISCLAIMER:
All details are to be used for indicative purposes only and the designer should consult both the MRM code of practice, E2 and all other relevant building codes

Details of the supporting mechanisms are indicative only. Compliance of the supporting mechanisms is the responsibility of the designer. Construction detail can vary for wall cladding. The underlay is detailed as a single line for simplicity and is indicative only. Building paper type and method of installation should comply with underlay manufacturers recommendations and NZBC regulations.

TILE BATTEN LAYOUT

**RESIDENTIAL ROOFING** 

12 / 17 Reference RRT30 Date 31.07.2018 Scale 1:5



\* - PLEASE REFER TO MRM CODE OF PRACTICE VERSION 3.0 /2017 AS MINIMUM PITCH WILL INCREASE DEPENDING ON SHEET LENGTH.

DISCLAIMER:
All details are to be used for indicative purposes only and the designer should consult both the MRM code of practice, E2 and all other relevant building codes

Details of the supporting mechanisms are indicative only. Compliance of the supporting mechanisms is the responsibility of the designer. Construction detail can vary for wall cladding. The underlay is detailed as a single line for simplicity and is indicative only. Building paper type and method of installation should comply with underlay manufacturers recommendations and NZBC regulations.

TILE BATTEN LAYOUT

Modena

**RESIDENTIAL ROOFING** 

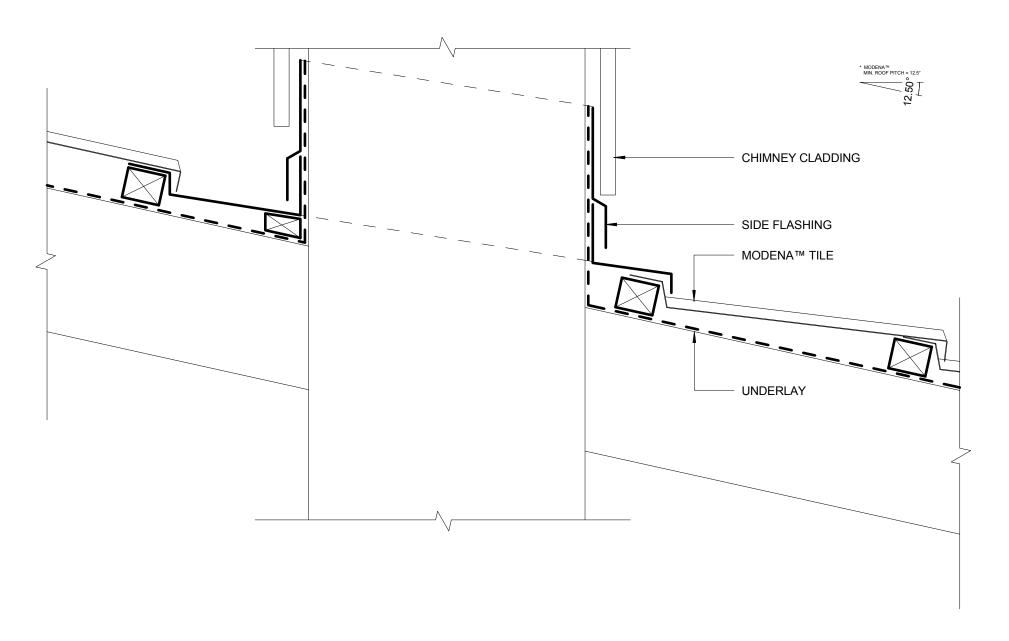
Reference RRT30

Scale 1:5

13 / 17

Date 31.07.2018

**Metalcraft** 



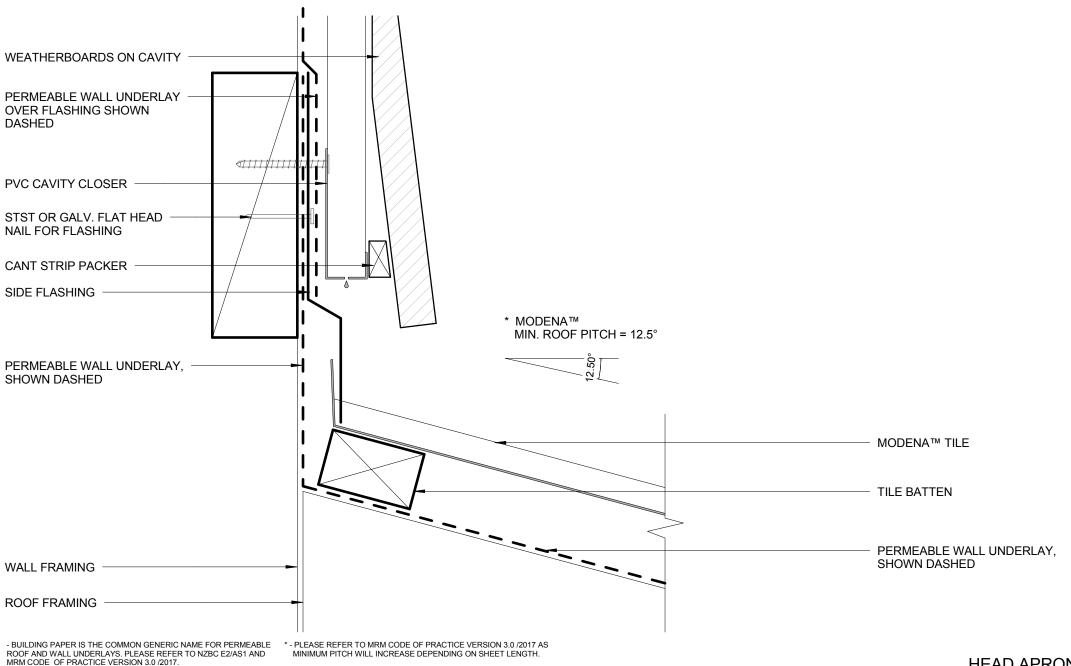
\* - PLEASE REFER TO MRM CODE OF PRACTICE VERSION 3.0 /2017 AS MINIMUM PITCH WILL INCREASE DEPENDING ON SHEET LENGTH.

DISCLAIMER:
All details are to be used for indicative purposes only and the designer should consult both the MRM code of practice, E2 and all other relevant building codes
Details of the supporting mechanisms are indicative only. Compliance of the supporting mechanisms is the responsibility of the designer. Construction detail can vary for wall cladding. The undertay is detailed as a single line for simplicity and is indicative only. Building paper type and method of installation should comply with underlay manufacturers recommendations and NZBC regulations.

**CHIMNEY SIDE VIEW** 

Modena RESIDENTIAL ROOFING

14 / 17 Date 31.07.2018 Reference RRT30 Scale 1 : 5



**Metalcraft** 

MINIMUM PITCH WILL INCREASE DEPENDING ON SHEET LENGTH.

DISCLAIMER:
All details are to be used for indicative purposes only and the designer should consult both the MRM code of practice, E2 and all other relevant building codes

Details of the supporting mechanisms are indicative only. Compliance of the supporting mechanisms is the responsibility of the designer. Construction detail can vary for wall cladding. The underlay is detailed as a single line for simplicity and is indicative only. Building paper type and method of installation should comply with underlay manufacturers recommendations and NZBC regulations.

Modena

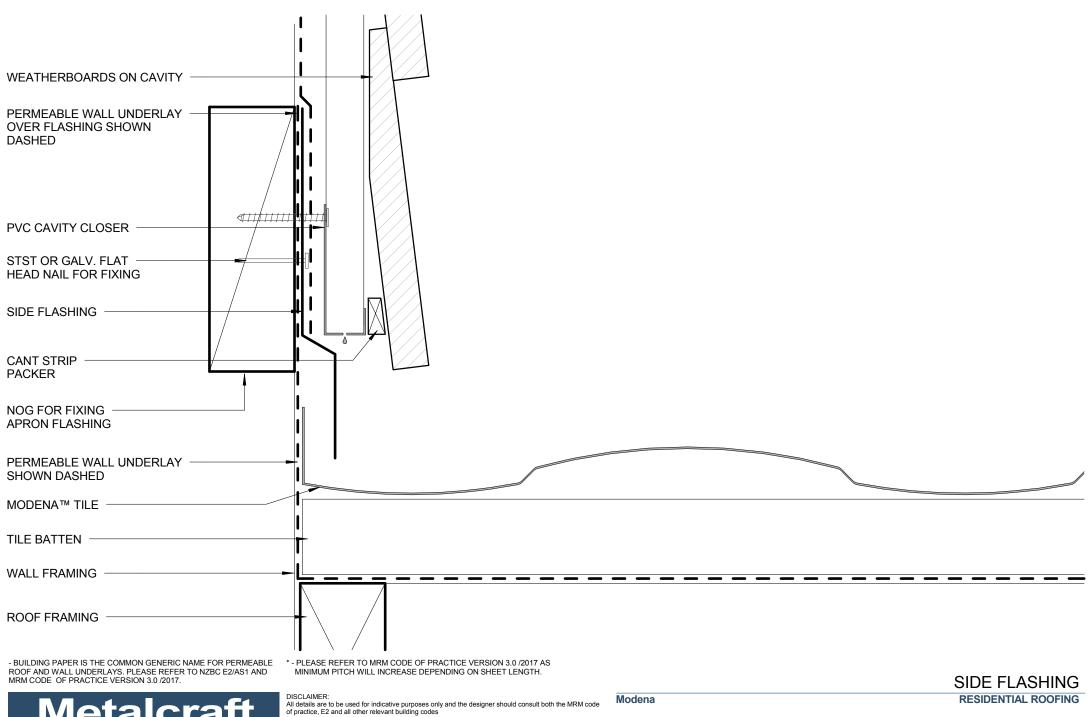
Reference RRT30

**HEAD APRON RESIDENTIAL ROOFING** 

15 / 17

Scale 1:2

Date 31.07.2018

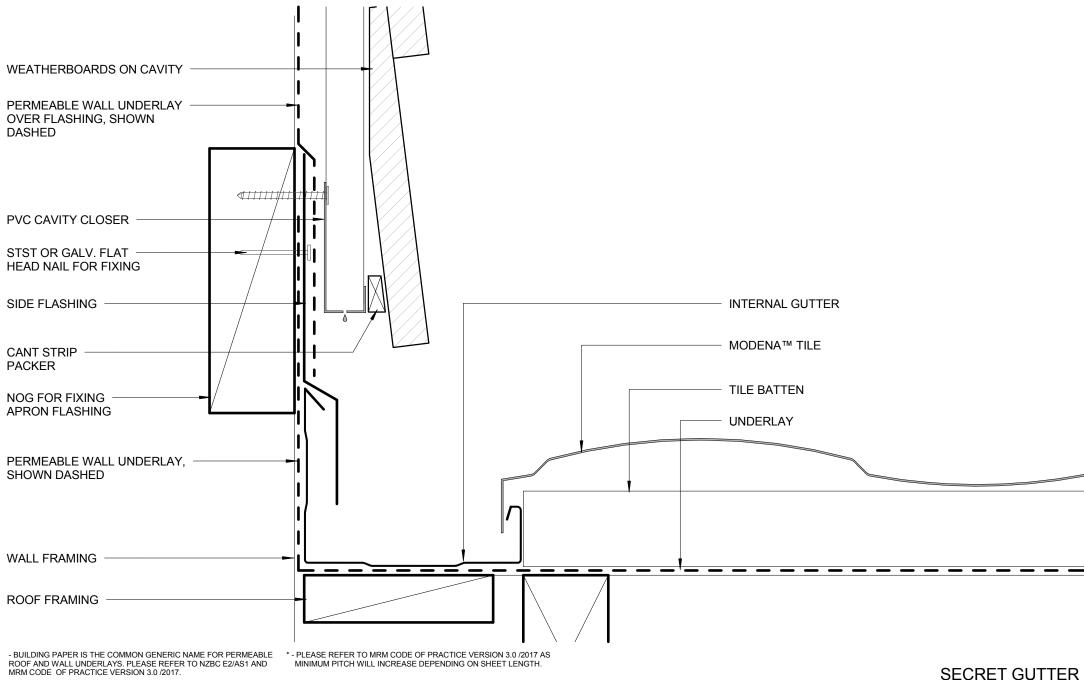


**Metalcraft** 

Details of the supporting mechanisms are indicative only. Compliance of the supporting mechanisms is the responsibility of the designer. Construction detail can vary for wall cladding. The underlay is detailed as a single line for simplicity and is indicative only. Building paper type and method of installation should comply with underlay manufacturers recommendations and NZBC regulations.

Date 31.07.2018 Reference RRT30

Scale 1:2



Metalcraft

DISCLAIMER:
All details are to be used for indicative purposes only and the designer should consult both the MRM code of practice, E2 and all other relevant building codes

Details of the supporting mechanisms are indicative only. Compliance of the supporting mechanisms is the responsibility of the designer. Construction detail can vary for wall cladding. The underlay is detailed as a single line for simplicity and is indicative only. Building paper type and method of installation should comply with underlay manufacturers recommendations and NZBC regulations.

Modena

**RESIDENTIAL ROOFING** 

Reference RRT30

17 / 17

Date 31.07.2018 Scale 1:2