





Simx Lighting prides itself on selecting only top quality products with reliable components and workmanship. Unique and often ground breaking features with real user benefits are high priorities in our selection process.

A key part of our process is in working directly with carefully selected manufacturers to design product that best suit New Zealand conditions. Whether that is by improving raw material selection, functionality, or changes to facilitate easier installation, we ready our products and look for ongoing improvements to ensure your experience with Simx Lighting is a positive one.

To this end, we have taken New Zealand's unique geography as inspiration for architectural design themes using our natural landscapes and colour tones as the basis for a set of new products which complement each other as well as modern New Zealand home design.

ESYLUX•

Esylux a German-based innovator and manufacturer of intelligent automation and lighting solutions - a welcome addition to the Simx Ltd product offering.

In light of the often complex requirements, close attention is given to the simple operation of our product solutions. Together with ensuring the highest standards in quality, design, convenience and service are met, Esylux products are always delivering new, surprisingly easy solutions for the perfect synergy between automation and lighting in any space.
















Lake Hawea is the most northerly of the glacial lakes in Otago, covering some 141 km² and reaching 348 metres in depth. The lake affords excellent water sports and fishing (brown trout and salmon) and the surrounding countryside carries game such as deer, goats, chamois, quail, chukor, ducks, and geese. The lake is named after the early inhabitants of the district, the Hawea sub-tribe which was an offshoot of the Waitahas and, more latterly, of the Ngati Mamoes.

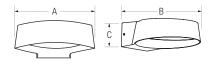




TEKAPO

- 0% upward light
- Suitable for both commercial and residential use
 Warm white output for reduced sky glow
 Powder-coated cast alloy, tempered glass

Product Code	Black		LHT1113
	White		LHT1114
LED Colour			3000K
Luminous Flux			900 lm
IP Rating			IP54
Dimensions	162mm (A)	192mm (B)	60mm (C)



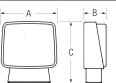


PUKAKI

- Modern design for modern decor
- All weather construction
- . Use over doorways and access areas
- Powder-coated cast alloy, UV-stabilised polycarbonate •

10W

Product Code	Anthracite		LHT1111
FIGURE CORE	White		LHT1112
LED Colour			3000K
Luminous Flux			460 lm
IP Rating			IP65
Dimensions	125mm (A)	50mm (B)	137mm (C)



HAWEA

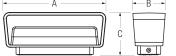
- Extra heavy duty construction
- Up/down light output
- Residential and commercial use •
- Powder-coated cast alloy, UV-stabilised polycarbonate

7W

Anthracite		LHT1119
White		LHT1120
		3000K
		170 lm
		IP65
175mm (A)	64 mm (B)	83mm (C)
	White	White

13W

Product Code		Anthracite		LHT1121
Product Code		White		LHT1122
LED Colour				3000K
Luminous Flux				600 lm
IP Rating				IP65
Dimensions		248mm (A)	70mm (B)	115mm (C)
	٨		D. D.	



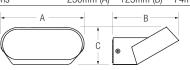
WAKATIPU

- Popular European styling Angled face for wider cov
- Angled face for wider coverage
- Patios and pathways in commercial and residential spaces
- . Powder-coated cast alloy, UV-stabilised polycarbonate

7W

Product Code	Anthracite		LHT1115
	White		LHT1116
LED Colour			3000K
Luminous Flux			235 lm
IP Rating			IP65
Dimensions	180mm (A)	114mm (B)	65mm (C)

Product Code	Anthracite		LHT1117
	White		LHT1118
LED Colour			3000K
Luminous Flux			360 lm
IP Rating			IP65
Dimensions	250mm (A)	123mm (B)	74mm (C)


















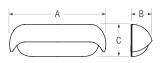




WANAKA

- Sleek design creating exceptional styling
- Zero frame lens
- Soft warm white output for patios and balconies
 Powder-coated cast alloy, UV-stabilised polycarbonate

Product Code	Anthracite		LHT1109
Floundt Goue	White		LHT1110
LED Colour			3000K
Luminous Flux			690 lm
IP Rating			IP65
Dimensions	270mm (A)	58mm (B)	100mm (C)








UP/DOWN LIGHTS VERSATILE FACADE LIGHTING





Aoraki / Mount Cook is the highest mountain in New Zealand. In legend, Aoraki (Cloud in the Sky) was one of the sky father's four sons who had gone off in a canoe to explore the southern ocean. Intending to return home their canoe capsized turning into the land formation now known as the South Island. Aoraki and his brothers clambered on to the high side and were turned to stone to become the Southern Alps. They are still there today with Aoraki, the highest peak (Mount Cook) surrounded by his brothers who are the next highest peaks. Abel Tasman's crew decided to name the peak in English; "Mount Cook" in honour of Captain James Cook.





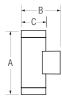
RUAPEHU

- Contemporary and robust design
 High quality optics 38°
 Low glare direct output
 Powder-coated cast alloy, tempered glass

2 x 6W

Product Code			LHT1131
LED Colour			3000K
Luminous Flux			950 lm
IP Rating			IP65
Dimensions	178mm (A)	94mm (B)	Ø 63mm (C)

2 x 12W	
Product Code	LHT1133
LED Colour	3000K
Luminous Flux	1550 lm
IP Rating	IP65
Dimensions	280mm (A) 171mm (B) Ø 108mm (C)



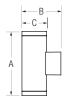


TUTOKO

- Subtle side light effect
- Durable, water and dustproof
- Excellent patio and entrance lighting
- Powder-coated cast alloy, UV-stabilised polycarbonate

2 x 6W

Product Code			LHT1146
LED Colour			3000K
Luminous Flux			950 lm
IP Rating			IP65
Dimensions	178mm (A)	97mm (B)	63mm (C)



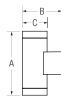


TONGARIRO

- Subtle side light effect
- Durable, water and dustproof
- Excellent patio and entrance lighting
- Powder-coated cast alloy, UV-stabilised polycarbonate

2 x 6W

		LHT1129
		3000K
		490 lm
		IP65
175mm (A)	94mm (B)	Ø 63mm (C)
	175mm (A)	175mm (A) 94mm (B)

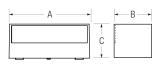


AORAKI

- Subtle sidelight effect
- Durable, water and dustproof
- Warm white light creates a welcoming ambient
- Powder-coated cast alloy, UV-stabilised polycarbonate

2 x 3W			
Product Code			LHT1127
LED Colour			3000K
Luminous Flux			340 lm
IP Rating			IP65
Dimensions	142mm (A)	62mm (B)	54mm (C)
2 x 8W			

1174400
HT1128
3000K
850 lm
IP65
7mm (C)
















TARAWERA

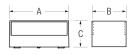
- Low glare direct output Robust and compact construction
- Creates beautiful grazing effect on facades
 Powder-coated cast alloy, tempered glass

2 x 3W

Product Code			LHT1135
LED Colour			3000K
Luminous Flux			450 lm
IP Rating			IP65
Dimensions	142mm (A)	62mm (B)	47mm (C)

2 x 8W

Product Code			LHT1136
LED Colour			3000K
Luminous Flux			1000 lm
IP Rating			IP65
Dimensions	220mm (A)	69mm (B)	45mm (C)





DOWNLIGHTERS VERSATILE FACADE LIGHTING



TARAWERA



RUAPEHU

TUTOKO









Ruapehu, the largest active volcano in New Zealand, is the highest point in the North Island and has three major peaks: Tahurangi (2,797 m), Te Heuheu (2,755 m) and Paretetaitonga (2,751 m). The deep, active crater is between the peaks and fills with water between major eruptions, being known as Crater Lake (Te Wai a-moe). The name Ruapehu means "pit of noise" or "exploding pit".

RUAPEHU

- Contemporary and robust design
- High quality optics 38°
- Low glare direct output
- Powder-coated cast alloy, tempered glass

7W - ZERO UPLIGHT

Product Code			LHT1132
LED Colour			3000K
Luminous Flux			500 lm
IP Rating			IP65
Dimensions	120mm (A)	94mm (B)	Ø 63mm (C)

12W - ZERO UPLIGHT	
Product Code	LHT1134
LED Colour	3000K
Luminous Flux	810 lm
IP Rating	IP65
Dimensions	190mm (A) 171mm (B) Ø 108mm (C)

TUTOKO

- Subtle side light effect
- Durable, water and dustproof
- Excellent patio and entrance lighting
- Powder-coated cast alloy, UV-stabilised polycarbonate

7W - ZERO UPLIGHT

Product Code			LHT1145
LED Colour			3000K
Luminous Flux			500 lm
IP Rating			IP65
Dimensions	120mm (A)	97mm (B)	63mm (C)

TONGARIRO

- Subtle side light effect
- Durable, water and dustproof
- Excellent patio and entrance lighting
- Powder-coated cast alloy, UV-stabilised polycarbonate

7W

Product Code			LHT1130
LED Colour			3000K
Luminous Flux			275 lm
IP Rating			IP65
Dimensions	120mm (A)	94mm (B)	Ø 63mm (C)

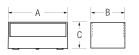


TARAWERA

- Low glare direct output
- Robust and compact construction
- Creates beautiful grazing effect on facades
- Powder-coated cast alloy, tempered glass

12W - ZERO UPLIGHT

Product Code			LHT1137
LED Colour			3000K
Luminous Flux			1550 lm
IP Rating			IP65
Dimensions	220mm (A)	72.5mm (B)	32mm (C)













LED STEPLIGHTS NON-INVASIVE PATHWAY AND PATIO LIGHTING



WAITOMO







RUAKURI







WAITOMO

- 0% upward light
- Select LED colour temperature to suit location
- Powder-coated cast alloy
- Flush box for solid walls included

3W LED STEPLIGHT - ROUND FAN

Product Code	Black		LHT1148
FIDUUCI GOUE	White	e LHT11	
LED Colour Selectable		3000K, 400	0K, 6000K
Luminous Flux (approx)			120 lm
IP Rating			IP44
Dimensions		Ø 85mm (A)	54mm (B)

3W LED STEPLIGHT - SQUARE FAN

Product Code	Black		LHT1150
Floundl Goue	White	LHT11	
LED Colour Selectable		3000K, 4000	0K, 6000K
Luminous Flux (approx)			120 lm
IP Rating			IP44
Dimensions	85mm (D)	57mm (E)	85mm (F)

3W LED STEPLIGHT - SQUARE TIER

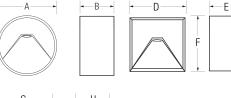
Product Code	Black		LHT1152
Product Code	White	LHT11	
LED Colour Selectable		3000K, 4000	K, 6000K
Luminous Flux (approx)			120 lm
IP Rating			IP44
Dimensions	85mm (G)	57mm (H)	85mm (l)

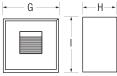












RUAKURI

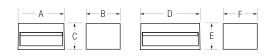
- 0% upward light
- Powder-coated cast alloy
- Flush box for solid walls included

4W LED STEPLIGHT - LINEAR

Product Code			LHT1154
LED Colour		3	000K, CRI80
Luminous Flux			130 lm
IP Rating			IP65
Dimensions	160mm (A)	(B) 66mm	73mm (C)

10W LED STEPLIGHT - LINEAR

Product Code			LHT1155
LED Colour		3	000K, CRI80
Luminous Flux			380 lm
IP Rating			IP65
Dimensions	280mm (D)	66mm (E)	73mm (F)









BOLLARDS QUALITY SOLUTIONS FOR ACCESSWAYS AND PATHS



ESYLUX.





-B-

ESYLUX.

ALVA

- High grade construction protects against sea air
 Suitable for path, forecourt, driveway or green area lighting
- Powder-coated cast alloy

7W CLEAR

	3K	Anthracite	LHT1006
Product Code	4K	Anthracite	LHT1009
	41	White	LHT1008
LED Colour and		3000K	530 lm
Luminous Flux		4000K	560 lm
IP Rating			IP65
Rated Life		L70B ⁻	10 = 105,000 hrs
Dimensions		700mm (A)	Ø 100mm (B)
7W MILKY			
	3K	Anthracite	LHT1010
7W MILKY Product Code	3K 4K	Anthracite Anthracite	
Product Code		7.0.00.00.00	LHT1012
		Anthracite	LHT1012 400 lm
Product Code LED Colour and Luminous Flux		Anthracite 3000K	LHT1012 400 lm 460 lm
Product Code		Anthracite 3000K 4000K	LHT1012 400 lm


Also available in larger 16 watt models for commercial and public spaces



SENSORS PERFECT PARTNERS FOR SECURITY AND SAFETY









DEFENSOR

- Time dependent operating modes
- Run-on time on direction of movement
- Intelligent protection against vandalism and sabotage
- Zero cross switching to protect relays
- UV-stabilised polycarbonate

230° (2 x 115°)

Product Code	Anthracite	LHT1138
FIDUUGLEDUE	White	LHT1139
Detection (adjustable)	Horizontal	230° (2 x 115°)
Range	Diagonal	Ø 40m
naliye	Head-on	Ø 10m
Time On Adjustable		1 - 240 mins
Max. Switching	Resistive	2300W
Max. Switching	LED	600W
IP Rating		IP55

DEFENSOR TWILIGHT SWITCH

- Reliable and discreet safety
- Ambient lighting dependent switching
- Zero cross switching
- Time dependent operating modes

2300W

Product Code	Timer	LHT1141
FIGURE CORE	No Timer	LHT1140
Ambient Light Detection		2 - 500 lux
Ambient Temperature		-25°C - 50°C
Impact Resistance		IK07
IP Rating		IP55

ESYLUX•







MD-W 200°

- Blends in harmoniously with design of outer facades
- Optimised for controlling LED lights in outdoor areas
- Individual fields of detection for two zones
- UV-stabilised polycarbonate

MOTION DETECTION - 200°

Product Code	Black	LHT0291
	White	LHT0292
Detection (adjustable)		200° (2 x 100°)
Range	Diagonal	Ø 20m
nanye	Head-on	Ø 10m
Time on Adjustable		15 sec - 16 min
Max. Switching	Resistive	2300W
wax. Switching	LED	600W
IP Rating		IP55





COMPACT MINI

- Practically invisible due to trimless compact size
- No remote electronics required
- Instant operation with factory settings
- UV-stabilised polycarbonate

MOTION DETECTION - 360°

Range	Switching	Max. Switching	Cut-out Size	IP Rating	Product Code
6m	ON/OFF	170W LED	Ø 20mm	IP65	LHT0523
8m	ON/OFF	600W LED	Ø 25mm	IP55	LHT0307
12m	ON/OFF	600W LED	Ø 25mm	IP55	LHT0524

PRESENCE DETECTION - 360°

		Max.	Cut-out	IP	Product
Range	Switching	Switching	Size	Rating	Code
6m	ON/OFF	170W LED	Ø 20mm	IP65	LHT0525
8m	ON/OFF	600W LED	Ø 25mm	IP55	LHT0526
OIII	Slave		Ø 25mm	IP55	LHT0529
12m	ON/OFF	600W LED	Ø 25mm	IP55	LHT0527

Also available for 12V DC, 12-36V AC/DC, DALI and KNX





RC 230i

- Wall or ceiling mounting
- High level of safety with 360° creep alert
- Zero-crossing switching to protect relays with high inrush
- UV-stabilised polycarbonate

230° (2 x 115°)

Product Code	Black	LHT0318
FIDUUGLEDUE	White	LHT0319
Detection (adjustable)		230° (2 x 115°)
Range	Diagonal	Ø 40m
nange	Head-on	Ø 16m
Max. Switching	Resistive	2300W
wax. Switching	LED	600W
IP Rating		IP54







Also available for 12-36V AC/DC and KNX



TRINITY 180°

- Scrolling LED as intruder deterrent
 Integral 16A relay for switching
 UV-stabilised polycarbonate

TRINITY 180°

Product Code	Black	LHT0238
	White	LHT0239
Detection		180° Forward
Range		10m
Time On Adjustable		5 sec-15 min
Max. Switching	Resistive	3000W
wax. Switching	LED	110W
IP Rating		IP55





SMART SENSE 180°

- Wall or ceiling mount
 Large accessible wiring box
 Integral 12A relay for switching
 UV-stabilised polycarbonate

SMART SENSE 180°

Product Code	Black	LHT0119
Product Gode	White	LHT0120
Detection		180° Forward
Range		12m
Time On Adjustable		5 sec-5 min
Max. Switching	Resistive	2000W
wax. Switching	LED	110W
IP Rating		IP55




SPOTLIGHTS & FLOODLIGHTS INTELLIGENT LIGHTING FOR SECURITY AND SAFETY











SENSOR LED & SENSOR LED MAX

- Compact construction for discrete use

- Wall or ceiling mount
 High weatherproof rating
 UV-stabilised polycarbonate

SENSOR LED

	2 x 4W PIR	Black	LHT1081
Product Code	2 X 4W FIN	White	LHT1082
	2 x 8W PIR	Black	LHT0269
	2 X OW FIN	White	LHT0270
Detection			140° Forward
Range			8m
Time On Adjustable			30 sec-6 min
LED Colour			3100K
Luminous Flux		2 x 4W	550 lm
Luminous mux	IIIIIOUS FIUX		1200 lm
Beam Angle			95 °
IP Rating			IP55



ECOSPOT SELECT

- Lamp colour selectable
- Wall or ceiling mountBacklight restricted optics
- UV-stabilised polycarbonate

ECOSPOT SELECT

Product Code	2 x 10W PIR	Black	LHT1054
FIUUUCI GOUE		White	LHT1055
Detection			150°
Range			10m
Time On Adjustable)		10 sec-4 min
		3000K	1800 lm
LED Colour & Luminous Flux		4000K	2000 lm
		5000K	2000 lm
Pan/Tilt			Yes
IP Rating			IP54

Also available without sensor in twin or single models as below

ECOSPOT SELECT

2 v 10W	Black	LHT1056				
2 % 10₩	White	LHT1057				
1 v 10W	Black	LHT1058				
I X IOW	White	LHT1059				
	2 x 10W	2 x 10W White				









LED ECOSPOT

- Wall or ceiling mount •
- Extra wide beam optics •
- Cast alloy, UV-stabilised polycarbonate

LED ECOSPOT

Product Code	2 x 8W PIR	Black	LHT0244					
FIUUUCI GOUE	2 X OW FIN	White	LHT0250					
Detection			180°					
Range			12m					
Time On Adjustable			10 sec-4 min					
LED Colour			3500K					
Luminous Flux			1440 lm					
Beam Angle			105°					
Pan/Tilt			Yes					
IP Rating			IP44					

Also available without sensor in twin or single models as below

LED ECOSPOT

Product Code	2 x 8W	Black	LHT0248
Flounct Goue	2 X OW	White	LHT0249
LED ECOSPOT			
Product Code	1 x 8W	Black	LHT0246
	IXOW	White	LHT0247













TRINITY LED

- Scrolling LED as intruder deterrent
- Auto sensor, manual and timer modes
- Wide beam high output twin 12w LEU
 Cast alloy, UV-stabilised polycarbonate

TRINITY LED

Product Code	2 x 12W PIR	Black	LHT0331				
Product Code		White	LHT0332				
Detection		3m	180°				
Delection		12m	80°				
Range			up to 12m				
Auto Time On Adjustable			5 sec-7 min				
LED Colour			5500K				
Luminous Flux			1600 lm				
Beam Angle			105°				
IP Rating			IP44				



ROBO LED

- Motorised light follows movement in the detection zone
- PIR sensor for system efficiency
- Cover much larger areas with less fittings •
- Cast alloy, UV-stabilised polycarbonate

18W

Product Code	LHT1083
Detection	270°
Range	10m
Time On (fixed)	3 min
LED Colour	4000K
Luminous Flux	1100 lm
Motorised Head Pan	<u>+</u> 90°
IP Rating	IP44



REFLECT LED

- Rear projection technology Switchable PIR detect or dusk/dawn operation
- Extruded alloy, UV-stabilised polycarbonate

REFLECT LED

	12W	Black	LHT0271
	1200	White	LHT0272
	12W PIR	Black	LHT0277
	20W	Black	LHT0273
Product Code	2000	White	LHT0274
FIDUUCI COUP	20W PIR	White	LHT0280
	26W	Black	LHT0275
	2000	White	LHT0276
		Black	LHT0281
	26W PIR	White	LHT0282
Detection		1	20° Forward
Range			10m
Time On Adjustable		5	sec-10 min
LED Colour			5700K
Luminous Flux &	12W	500 lm	105°
Beam Spread	20W	1000 lm	110°
Dealli Spieau	26W	1500 lm	110°
Dusk Control		2-2000 Lu	ıx Adjustment
ID Pating		PIR	IP54
IP Rating		Non-PIR	IP55
-			



Also available without sensor in single or twin models

FLOOD LED

- Best choice for commercial and industrial applications
- Optimised thermal fins for heat dissipation
- Long life components
- Cast alloy, tempered glass

FL	00	DL	ED

Product Code	30W	LHT0214
FIGURE COUR	50W	LHT0215
LED Colour		5700K
Luminous Flux	30W	2350 lm
Luitilious Flux	50W	4250 lm
Beam Spread		110 °
Rated Life		L70 B50 = 56,000 hrs
Cable (fitted)		1800mm
IP Rating		IP65









CHAMELEON

- Select LED colour temperature to suit application •
- 8 step dimming with remote controller (included) Grouping capable for synchronised operation •
- • Powder-coated cast alloy, tempered glass

Product Code	Black	LHT1096
FIGURE CORE	White	LHT1097
LED Colour		3000K / 4000K / 5000K
Luminous Flux (adjus	table)	130-1500 lm
Cable (fitted)		900 mm
IP Rating		IP65



]				



Simx Lighting PO Box 14347, Panmure, Auckland NZ e: lighting@simx.co.nz | w: www.simx.co.nz | p: +64 9 259 1660

Specifications are subject to change without notice