Chateau[™]

DETAIL LIST

00 / 17	COVER SHEET
01 / 17	VALLEY FLASHING
02 / 17	BARREL RIDGE
03 / 17	ANGLE RIDGE
04 / 17	FOLDED RIDGE
05 / 17	BARREL BARGE
06 / 17	ANGLE BARGE
07 / 17	FOLDED BARGE
08 / 17	BARREL CAP BARGE
09 / 17	ANGLE CAP BARGE
10 / 17	FOLDED CAP BARGE
11 / 17	TILE BATTEN LAYOUT
12 / 17	TILE BATTEN LAYOUT
13 / 17	TILE BATTEN LAYOUT
14 / 17	CHIMNEY SIDE VIEW
15 / 17	HEAD APRON
16 / 17	SIDE FLASHING
17 / 17	SECRET GUTTER

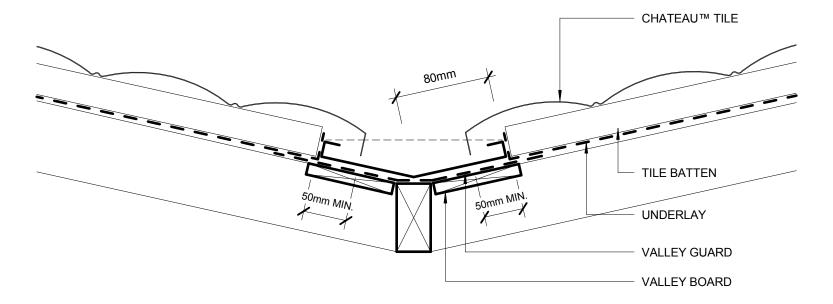
RESIDENTIAL ROOFING

0800 ROOFNZ (0800 766 369) www.metalcraftroofing.co.nz

Architectural / Specification Enquiries
Ph: 09 274 0408
Mobile: 027 603 1096
Email: Frances.charles@unitedindustries.co.nz







Metalcraft

* - PLEASE REFER TO MRM CODE OF PRACTICE VERSION 3.0 /2017 AS

MINIMUM PITCH WILL INCREASE DEPENDING ON SHEET LENGTH.

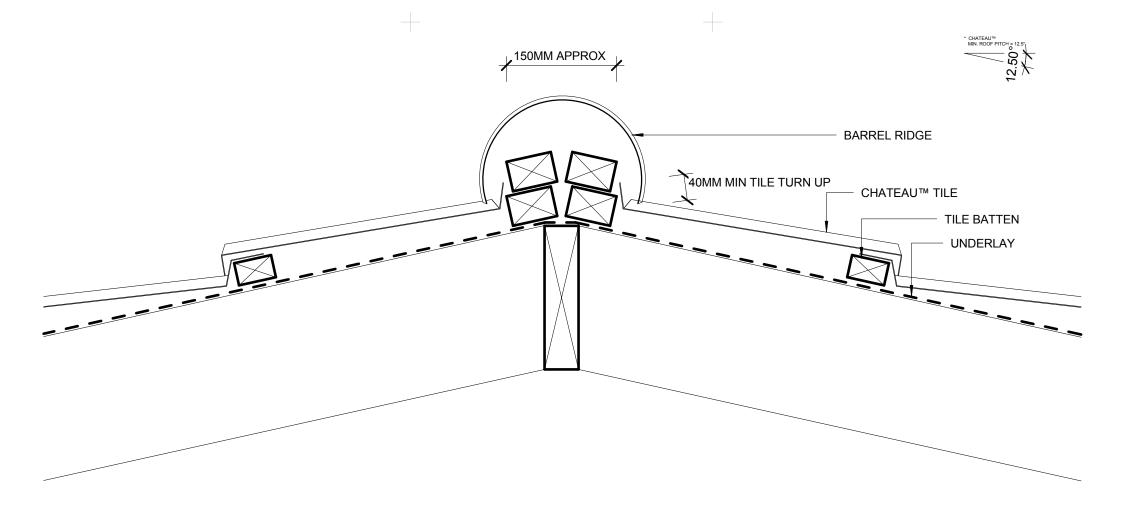
DISCLAIMER:
All details are to be used for indicative purposes only and the designer should consult both the MRM code of practice, E2 and all other relevant building codes
Details of the supporting mechanisms are indicative only. Compliance of the supporting mechanisms is the responsibility of the designer. Construction detail can vary for wall cadding. The underlay is detailed as a single line for simplicity and is indicative only. Building paper type and method of installation should comply with underlay manufacturers recommendations and NZBC regulations.

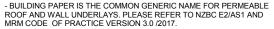
VALLEY FLASHING

Chateau™

RESIDENTIAL ROOFING

Date 31.07.2018 Reference RRT10 Scale 1 : 5





^{* -} PLEASE REFER TO MRM CODE OF PRACTICE VERSION 3.0 /2017 AS MINIMUM PITCH WILL INCREASE DEPENDING ON SHEET LENGTH.



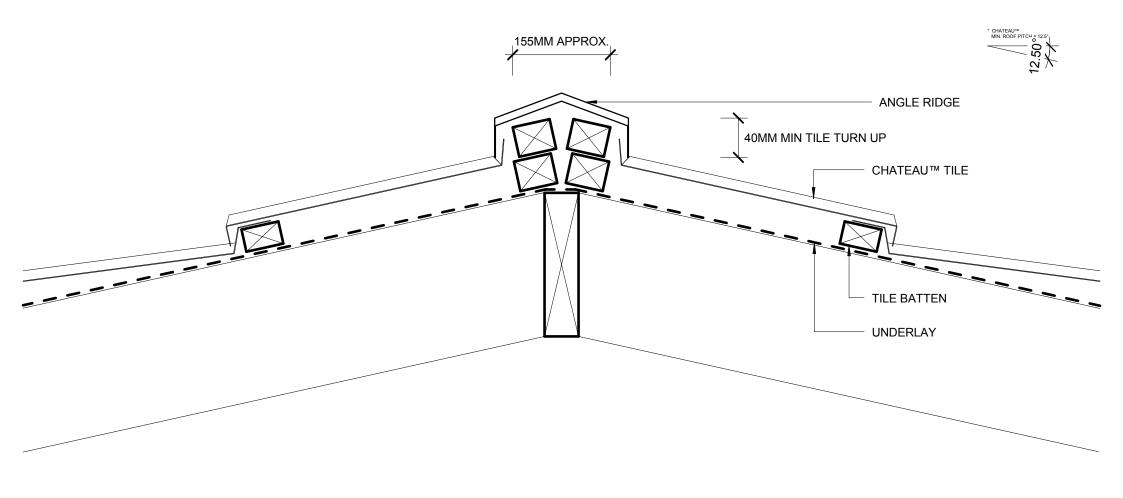
DISCLAIMER:
All details are to be used for indicative purposes only and the designer should consult both the MRM code of practice, E2 and all other relevant building codes
Details of the supporting mechanisms are indicative only. Compliance of the supporting mechanisms is the responsibility of the designer. Construction detail can vary for wall cladding. The underlay is detailed as a single line for simplicity and is indicative only. Building paper type and method of installation should comply with underlay manufacturers recommendations and NZBC regulations.

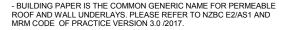
BARREL RIDGE

RESIDENTIAL ROOFING

Date 31.07.2018 Reference RRT10 Scale 1:5

Chateau™





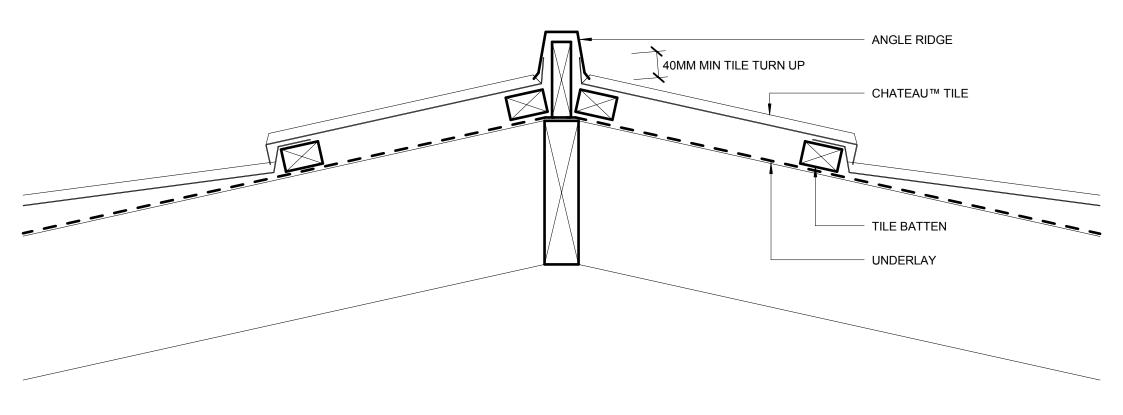
* - PLEASE REFER TO MRM CODE OF PRACTICE VERSION 3.0 /2017 AS MINIMUM PITCH WILL INCREASE DEPENDING ON SHEET LENGTH.



DISCLAIMER:
All details are to be used for indicative purposes only and the designer should consult both the MRM code of practice, E2 and all other relevant building codes
Details of the supporting mechanisms are indicative only. Compliance of the supporting mechanisms is the responsibility of the designer. Construction detail can vary for wall cladding. The underlay is detailed as a single line for simplicity and is indicative only. Building paper type and method of installation should comply with underlay manufacturers recommendations and NZBC regulations.

ANGLE RIDGE Chateau™ RESIDENTIAL ROOFING





Chateau™

- BUILDING PAPER IS THE COMMON GENERIC NAME FOR PERMEABLE ROOF AND WALL UNDERLAYS. PLEASE REFER TO NZBC E2/AS1 AND MRM CODE OF PRACTICE VERSION 3.0 /2017.

* - PLEASE REFER TO MRM CODE OF PRACTICE VERSION 3.0 /2017 AS

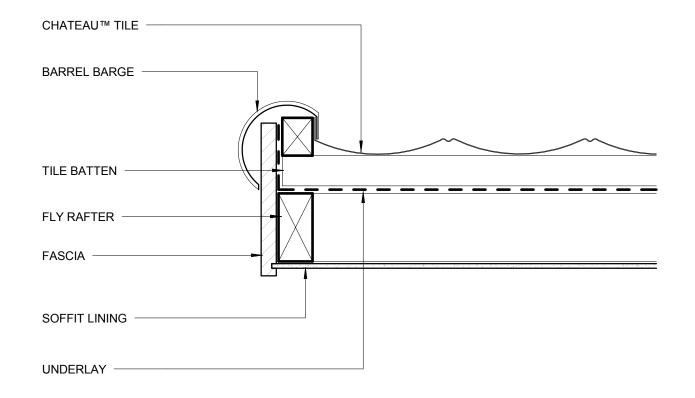
MINIMUM PITCH WILL INCREASE DEPENDING ON SHEET LENGTH.

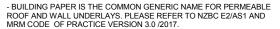
DISCLAIMER:
All details are to be used for indicative purposes only and the designer should consult both the MRM code of practice, E2 and all other relevant building codes
Details of the supporting mechanisms are indicative only. Compliance of the supporting mechanisms is the responsibility of the designer. Construction detail can vary for wall cladding. The underlay is detailed as a single line for simplicity and is indicative only. Building paper type and method of installation should comply with underlay manufacturers recommendations and NZBC regulations.

FOLDED RIDGE RESIDENTIAL ROOFING

04 / 17 Date 31.07.2018 Reference RRT10 Scale 1:5

Metalcraft



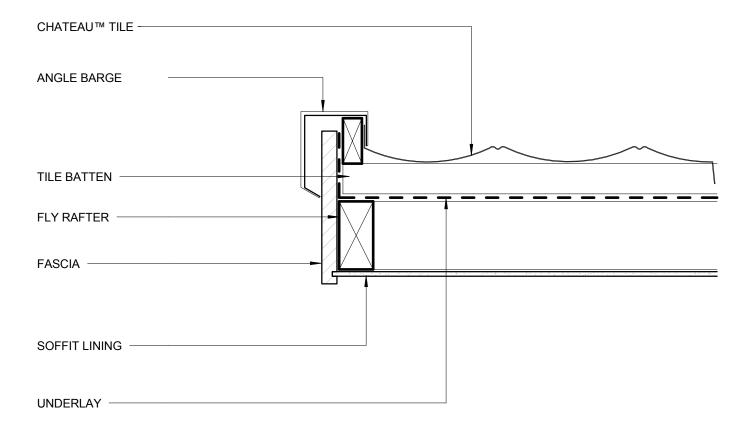


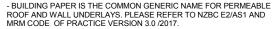
^{* -} PLEASE REFER TO MRM CODE OF PRACTICE VERSION 3.0 /2017 AS MINIMUM PITCH WILL INCREASE DEPENDING ON SHEET LENGTH.



DISCLAIMER:
All details are to be used for indicative purposes only and the designer should consult both the MRM code of practice, E2 and all other relevant building codes
Details of the supporting mechanisms are indicative only. Compliance of the supporting mechanisms is the responsibility of the designer. Construction detail can vary for wall cadding. The underlay is detailed as a single line for simplicity and is indicative only. Building paper type and method of installation should comply with underlay manufacturers recommendations and NZBC regulations.

BARREL BARGE Chateau™ **RESIDENTIAL ROOFING**





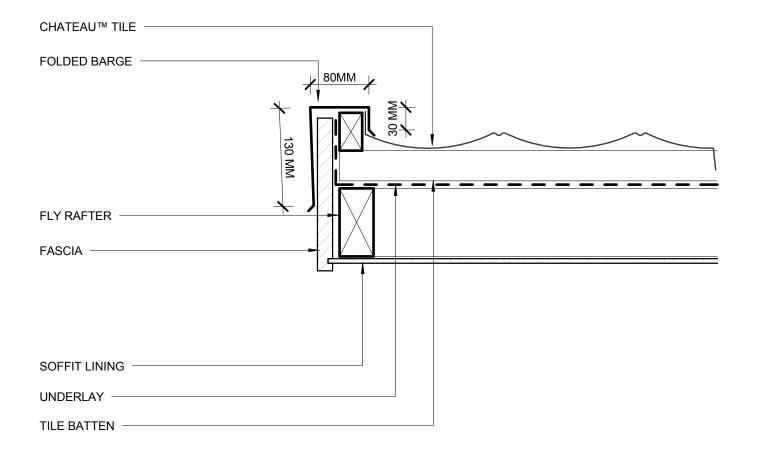
^{* -} PLEASE REFER TO MRM CODE OF PRACTICE VERSION 3.0 /2017 AS MINIMUM PITCH WILL INCREASE DEPENDING ON SHEET LENGTH.

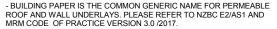


DISCLAIMER:
All details are to be used for indicative purposes only and the designer should consult both the MRM code of practice, E2 and all other relevant building codes
Details of the supporting mechanisms are indicative only. Compliance of the supporting mechanisms is the responsibility of the designer. Construction detail can vary for wall cladding. The underlay is detailed as a single line for simplicity and is indicative only. Building paper type and method of installation should comply with underlay manufacturers recommendations and NZBC regulations.

ANGLE BARGE
Chateau™ RESIDENTIAL ROOFING

Reference RRT10 Date 31.07.2018 Scale 1:5 Sheet 06 / 17





^{* -} PLEASE REFER TO MRM CODE OF PRACTICE VERSION 3.0 /2017 AS MINIMUM PITCH WILL INCREASE DEPENDING ON SHEET LENGTH.



Chateau™

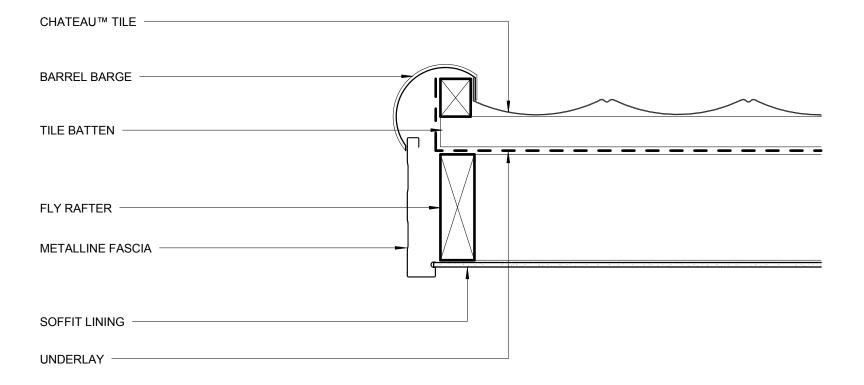
Reference RRT10

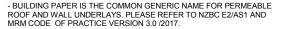
FOLDED BARGE RESIDENTIAL ROOFING

DISCLAIMER:
All details are to be used for indicative purposes only and the designer should consult both the MRM code of practice, E2 and all other relevant building codes
Details of the supporting mechanisms are indicative only. Compliance of the supporting mechanisms is the responsibility of the designer. Construction detail can vary for wall cladding. The underlay is detailed as a single line for simplicity and is indicative only. Building paper type and method of installation should comply with underlay manufacturers recommendations and NZBC regulations.

Date 31.07.2018

Scale 1 : 5





^{* -} PLEASE REFER TO MRM CODE OF PRACTICE VERSION 3.0 /2017 AS MINIMUM PITCH WILL INCREASE DEPENDING ON SHEET LENGTH.



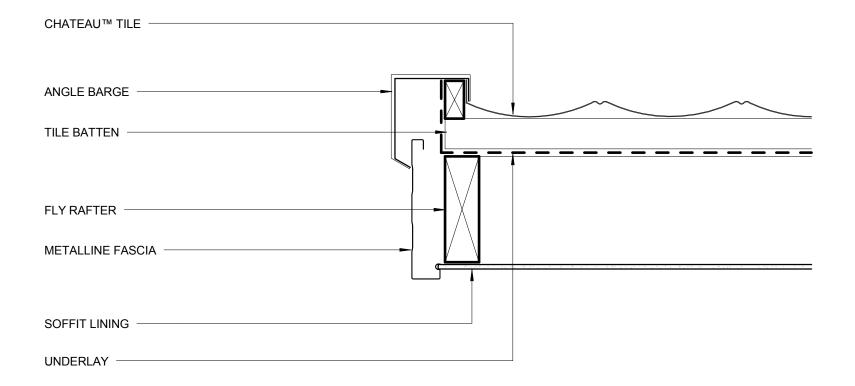
DISCLAIMER:
All details are to be used for indicative purposes only and the designer should consult both the MRM code of practice, E2 and all other relevant building codes
Details of the supporting mechanisms are indicative only. Compliance of the supporting mechanisms is the responsibility of the designer. Construction detail can vary for wall cadding. The underlay is detailed as a single line for simplicity and is indicative only. Building paper type and method of installation should comply with underlay manufacturers recommendations and NZBC regulations.

BARREL CAP BARGE

Chateau™

RESIDENTIAL ROOFING

Date 31.07.2018 Reference RRT10 Scale 1:5

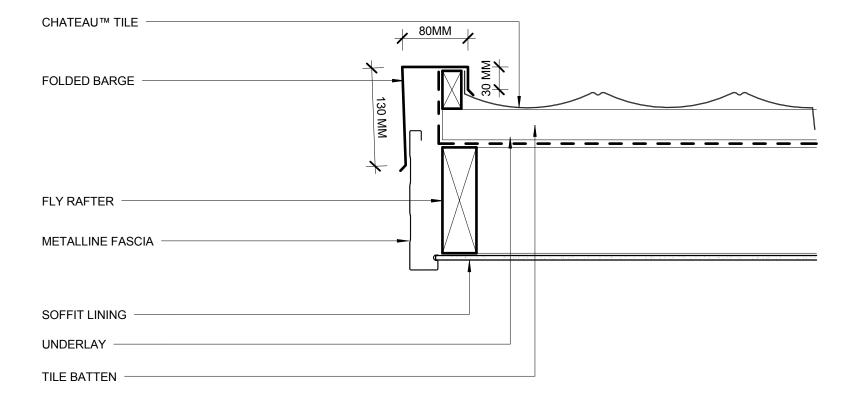


* - PLEASE REFER TO MRM CODE OF PRACTICE VERSION 3.0 /2017 AS MINIMUM PITCH WILL INCREASE DEPENDING ON SHEET LENGTH.

DISCLAIMER:
All details are to be used for indicative purposes only and the designer should consult both the MRM code of practice, E2 and all other relevant building codes
Details of the supporting mechanisms are indicative only. Compliance of the supporting mechanisms is the responsibility of the designer. Construction detail can vary for wall cladding. The underlay is detailed as a single line for simplicity and is indicative only. Building paper type and method of installation should comply with underlay manufacturers recommendations and NZBC regulations.

ANGLE CAP BARGE

Chateau™ **RESIDENTIAL ROOFING**



* - PLEASE REFER TO MRM CODE OF PRACTICE VERSION 3.0 /2017 AS MINIMUM PITCH WILL INCREASE DEPENDING ON SHEET LENGTH.

Metalcraft

DISCLAIMER:
All details are to be used for indicative purposes only and the designer should consult both the MRM code of practice, E2 and all other relevant building codes
Details of the supporting mechanisms are indicative only. Compliance of the supporting mechanisms is the responsibility of the designer. Construction detail can vary for wall cladding. The underlay is detailed as a single line for simplicity and is indicative only. Building paper type and method of installation should comply with underlay manufacturers recommendations and NZBC regulations.

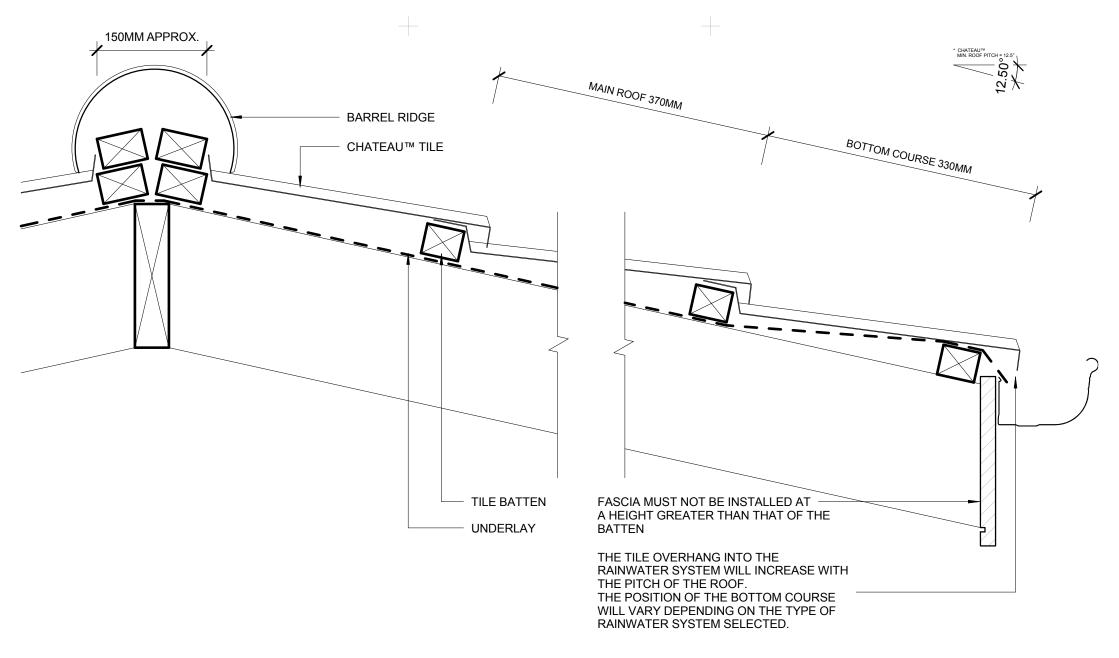
FOLDED CAP BARGE

Chateau™

RESIDENTIAL ROOFING

Date 31.07.2018

Scale 1:5



Metalcraft

* - PLEASE REFER TO MRM CODE OF PRACTICE VERSION 3.0 /2017 AS MINIMUM PITCH WILL INCREASE DEPENDING ON SHEET LENGTH.

DISCLAIMER:
All details are to be used for indicative purposes only and the designer should consult both the MRM code of practice, E2 and all other relevant building codes

Details of the supporting mechanisms are indicative only. Compliance of the supporting mechanisms is the responsibility of the designer. Construction detail can vary for wall cladding. The underlay is detailed as a single line for simplicity and is indicative only. Building paper type and method of installation should comply with underlay manufacturers recommendations and NZBC regulations.

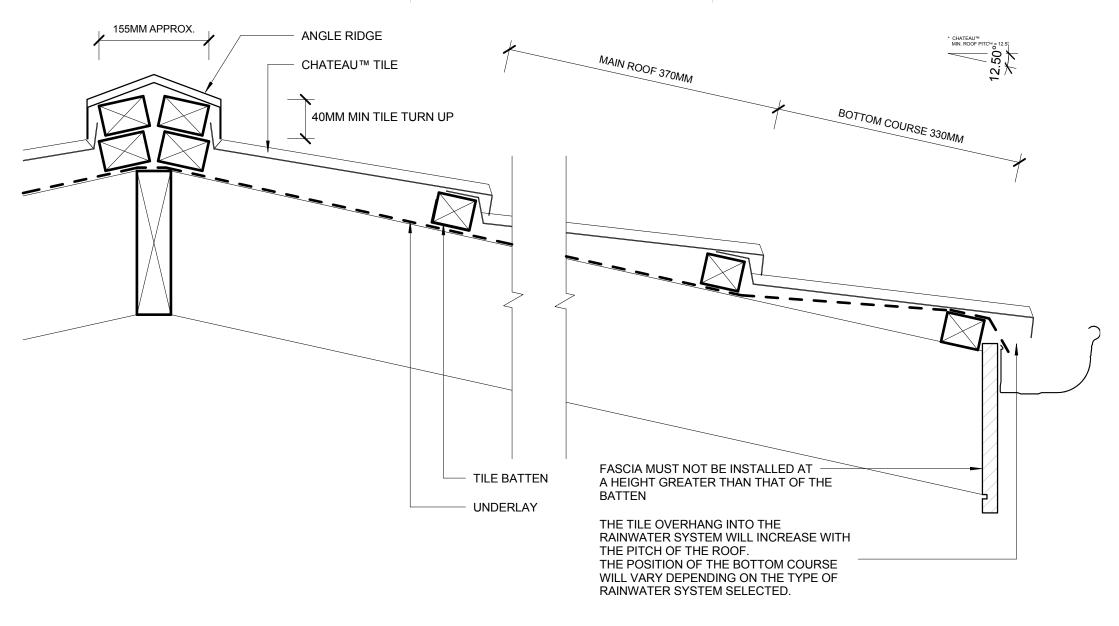
TILE BATTEN LAYOUT

Chateau™

RESIDENTIAL ROOFING

Reference RRT10 Date 31.07.2018

Scale 1:5





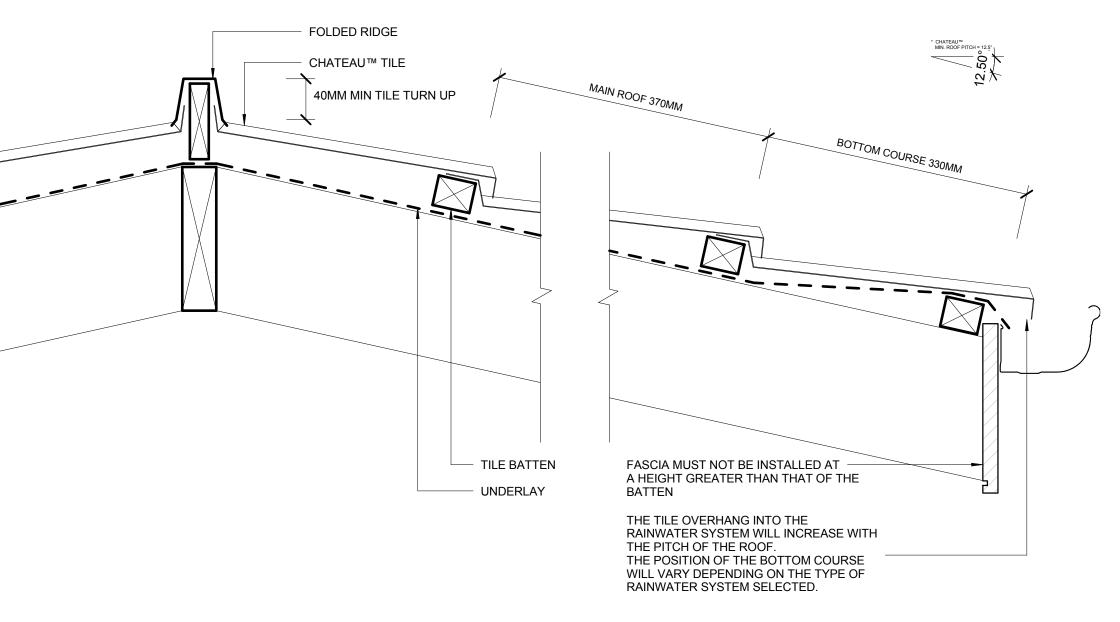
DISCLAIMER:
All details are to be used for indicative purposes only and the designer should consult both the MRM code of practice, E2 and all other relevant building codes

Details of the supporting mechanisms are indicative only. Compliance of the supporting mechanisms is the responsibility of the designer. Construction detail can vary for wall cladding. The underlay is detailed as a single line for simplicity and is indicative only. Building paper type and method of installation should comply with underlay manufacturers recommendations and NZBC regulations.

TILE BATTEN LAYOUT

Chateau™ RESIDENTIAL ROOFING

Reference RRT10 Date 31.07.2018 Scale 1:5





DISCLAIMER:
All details are to be used for indicative purposes only and the designer should consult both the MRM code of practice, E2 and all other relevant building codes

Details of the supporting mechanisms are indicative only. Compliance of the supporting mechanisms is the responsibility of the designer. Construction detail can vary for wall cladding. The underlay is detailed as a single line for simplicity and is indicative only. Building paper type and method of installation should comply with underlay manufacturers recommendations and NZBC regulations.

TILE BATTEN LAYOUT

Chateau™

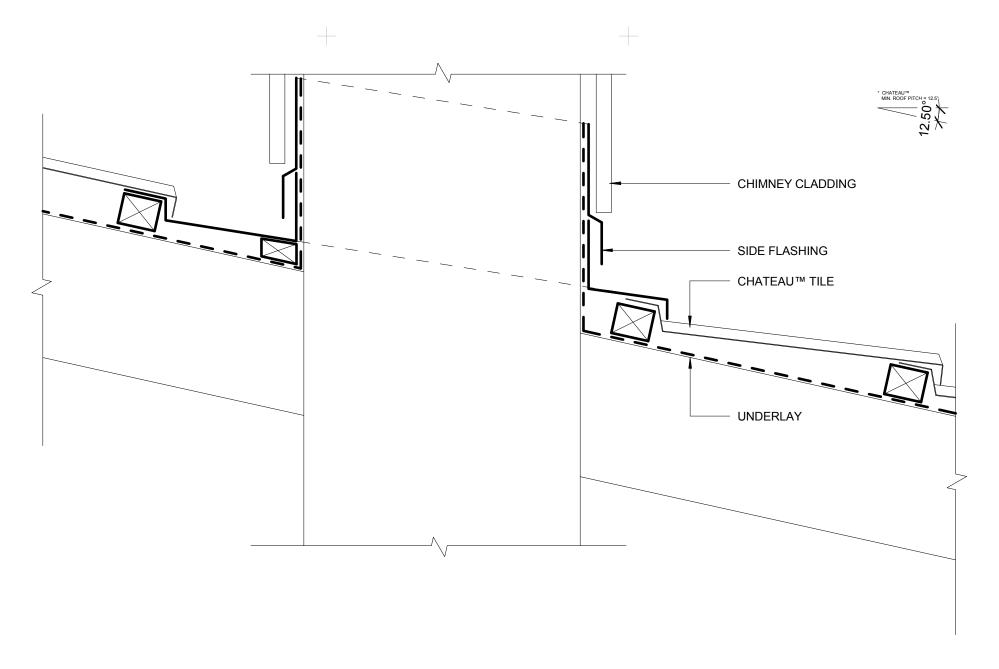
RESIDENTIAL ROOFING

Reference RRT10

Date 31.07.2018

13 / 17

Scale 1:5

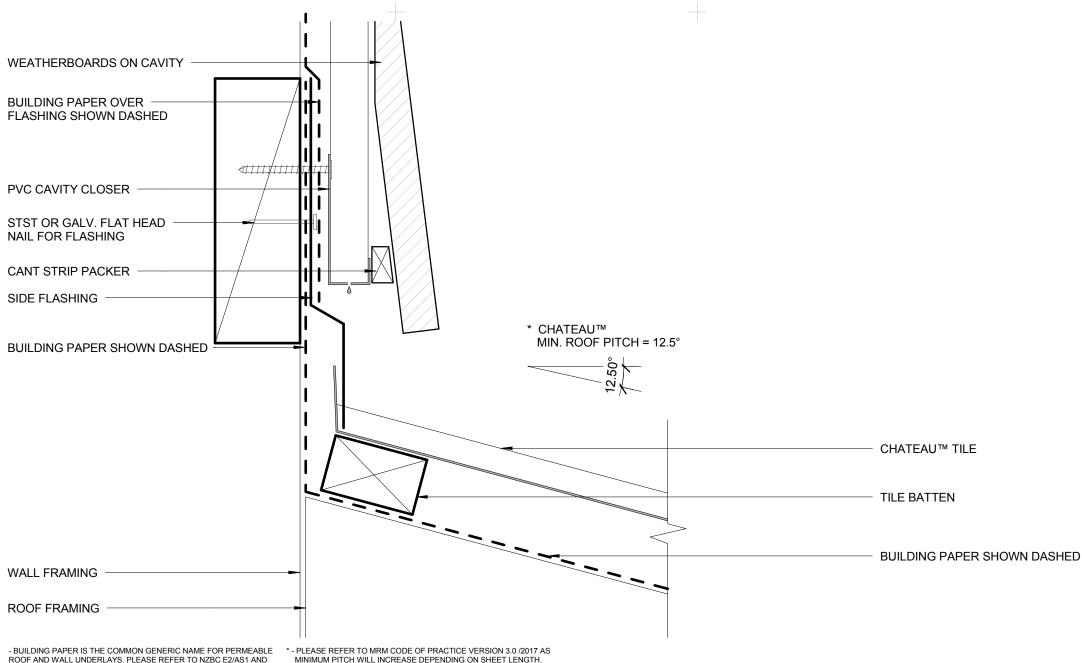


* - PLEASE REFER TO MRM CODE OF PRACTICE VERSION 3.0 /2017 AS MINIMUM PITCH WILL INCREASE DEPENDING ON SHEET LENGTH.

DISCLAIMER:
All details are to be used for indicative purposes only and the designer should consult both the MRM code of practice, E2 and all other relevant building codes
Details of the supporting mechanisms are indicative only. Compliance of the supporting mechanisms is the responsibility of the designer. Construction detail can vary for wall cadding. The underlay is detailed as a single line for simplicity and is indicative only. Building paper type and method of installation should comply with underlay manufacturers recommendations and NZBC regulations.

CHIMNEY SIDE VIEW

Chateau™ RESIDENTIAL ROOFING



Metalcraft

MRM CODE OF PRACTICE VERSION 3.0 /2017.

MINIMUM PITCH WILL INCREASE DEPENDING ON SHEET LENGTH.

DISCLAIMER:

All details are to be used for indicative purposes only and the designer should consult both the MRM code of practice, E2 and all other relevant building codes

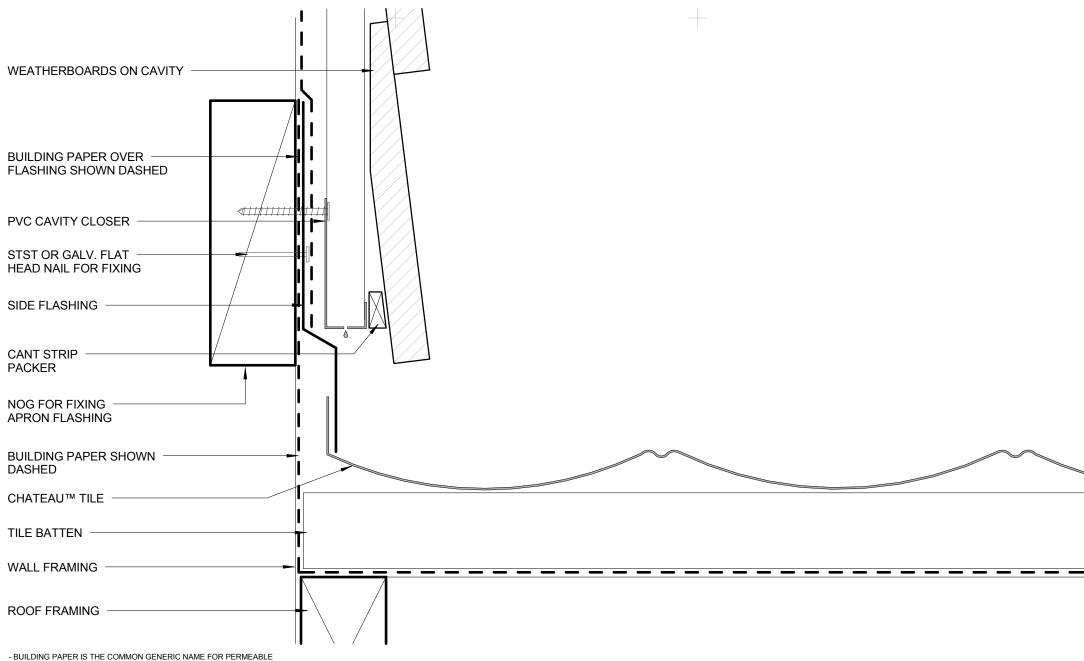
Details of the supporting mechanisms are indicative only. Compliance of the supporting mechanisms is the responsibility of the designer. Construction detail can vary for wall cladding. The underlay is detailed as a single line for simplicity and is indicative only. Building apper type and method of installation should comply with underlay manufacturers recommendations and NZBC regulations.

Chateau™

RESIDENTIAL ROOFING

Reference RRT10 Date 31.07.2018 Scale 1:2 15 / 17

HEAD APRON



ROOF AND WALL UNDERLAYS. PLEASE REFER TO NZBC E2/AS1 AND MRM CODE OF PRACTICE VERSION 3.0 /2017.



DISCLAIMER:
All details are to be used for indicative purposes only and the designer should consult both the MRM code of practice, E2 and all other relevant building codes

Details of the supporting mechanisms are indicative only. Compliance of the supporting mechanisms is the responsibility of the designer. Construction detail can vary for wall cladding. The underlay is detailed as a single line for simplicity and is indicative only. Building paper type and method of installation should comply with underlay manufacturers recommendations and NZBC regulations.

Chateau™

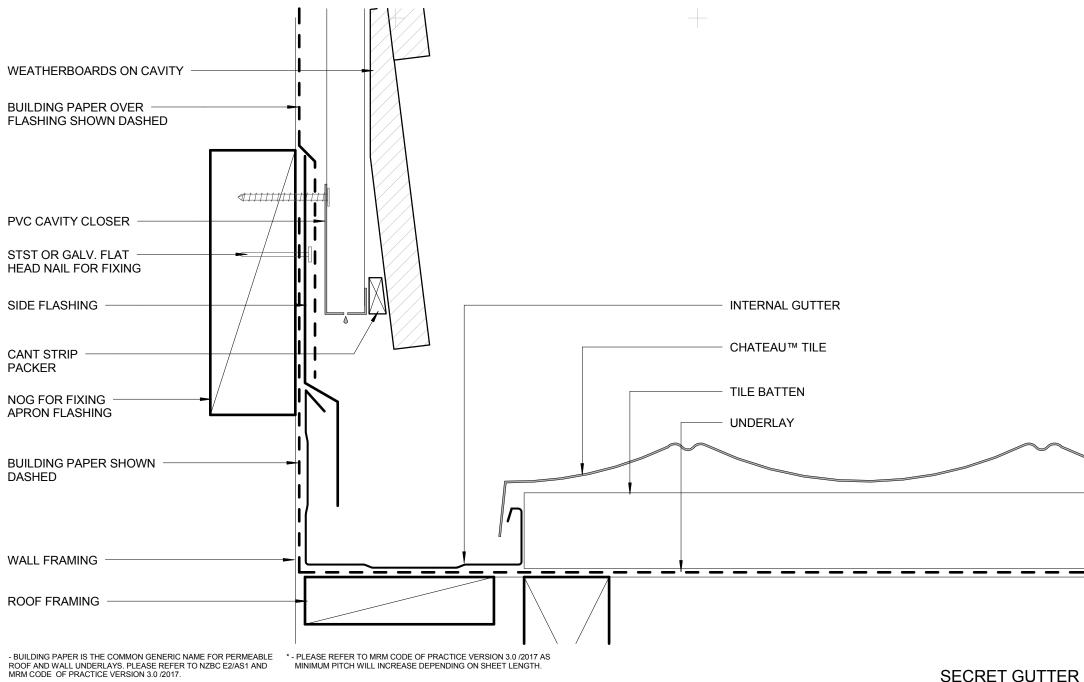
SIDE FLASHING RESIDENTIAL ROOFING

Reference RRT10

16 / 17

Scale 1:2

Date 31.07.2018



MRM CODE OF PRACTICE VERSION 3.0 /2017.

Metalcraft

DISCLAIMER:
All details are to be used for indicative purposes only and the designer should consult both the MRM code of practice, E2 and all other relevant building codes

Details of the supporting mechanisms are indicative only. Compliance of the supporting mechanisms is the responsibility of the designer. Construction detail can vary for wall cladding. The underlay is detailed as a single line for simplicity and is indicative only. Building paper type and method of installation should comply with underlay manufacturers recommendations and NZBC regulations.

Chateau™

RESIDENTIAL ROOFING

Date 31.07.2018 Reference RRT10

Scale 1:2