MC700

COMMERCIAL ROOFING

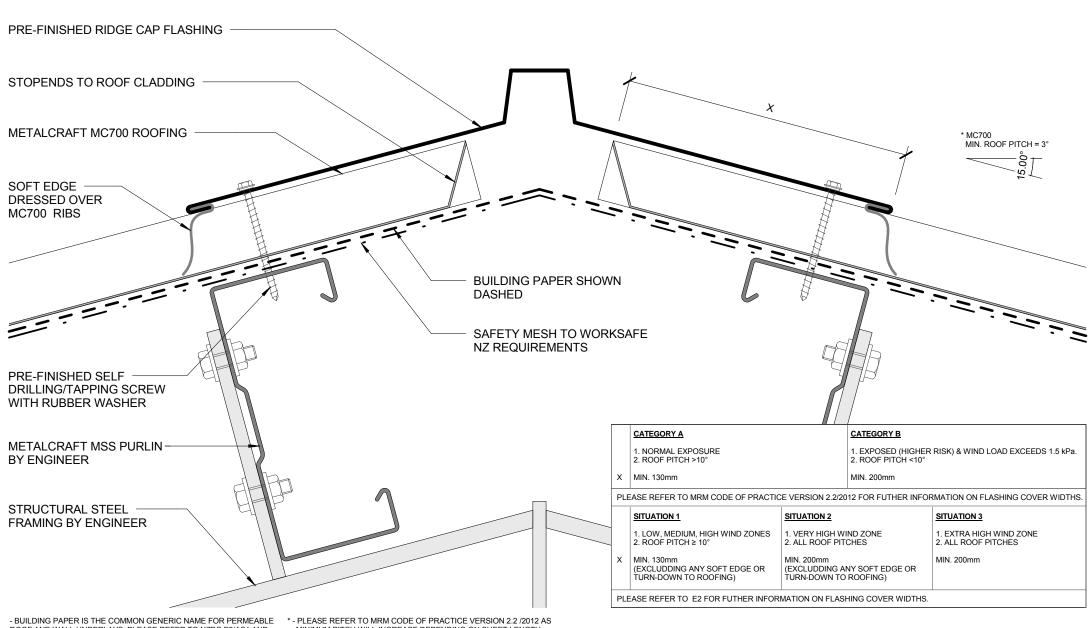
DETAIL LIST

- 00 / 14 COVER SHEET
- 01 / 14 RIDGE WITH PROFILED APEX
- 02 / 14 RIDGE WITH NON PROFILED APEX
- 03 / 14 SAWTOOTH RIDGE
- 04 / 14 FLUSH EAVE WITH EXTERNAL GUTTER BRACKET
- 05 / 14 FLUSH EAVE WITH PAN FIXED GUTTER
- 06 / 14 BARGE OVERHANG
- 07 / 14 BARGE WITH PROFILED CLADDING
- 08 / 14 PARAPET WITH TRANSVERSE APRON
- 09 / 14 TRANSVERSE APRON
- 10/14 PARALLEL APRON
- 11 / 14 ROOF STEP
- 12/14 TRANSLUCENT SHEETS LONG SECTION
- 13 / 14 TRANSLUCENT SHEETS CROSS
- 14 / 14 3D TRANSLUCENT SHEETS

0800 ROOFNZ (0800 766 369) www.metalcraftroofing.co.nz

Architectural / Specification Enquiries Ph: 09 274 0408 Mobile: 027 603 1096 Email: Frances.charles@unitedindustries.co.nz



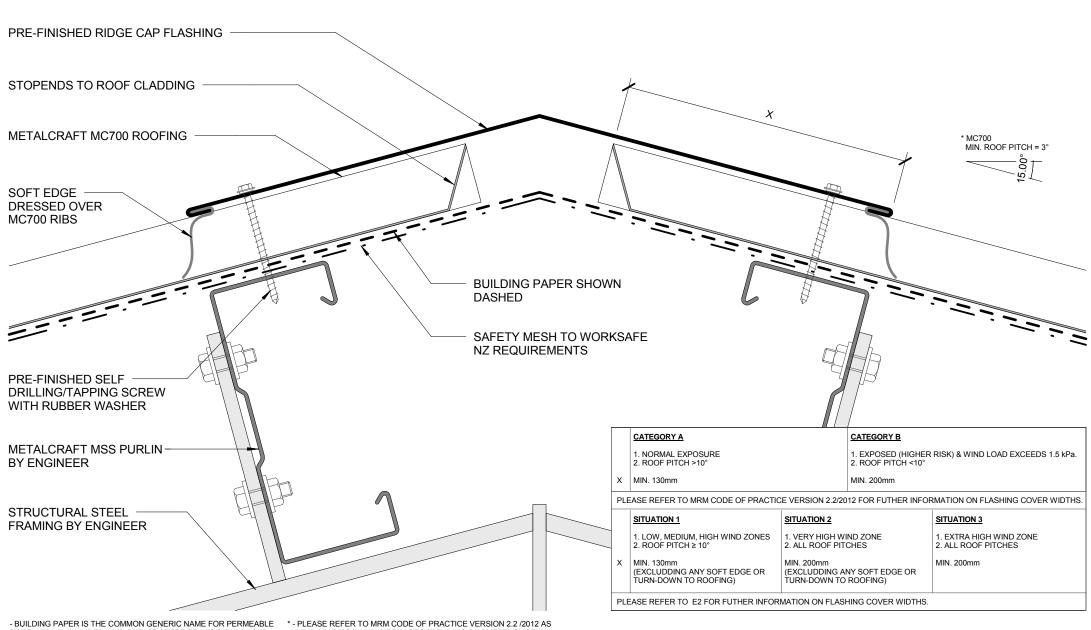


ROOF AND WALL UNDERLAYS. PLEASE REFER TO NZBC E2/AS1 AND MRM CODE OF PRACTICE VERSION 2.2 /2012.

MINIMUM PITCH WILL INCREASE DEPENDING ON SHEET LENGTH.



		RIDGE WITH I	PROFILE	D APEX
MC700			COMMERCI	AL ROOFING
Reference	Date 2014	Scale 1 : 2	Sheet	01 / 14

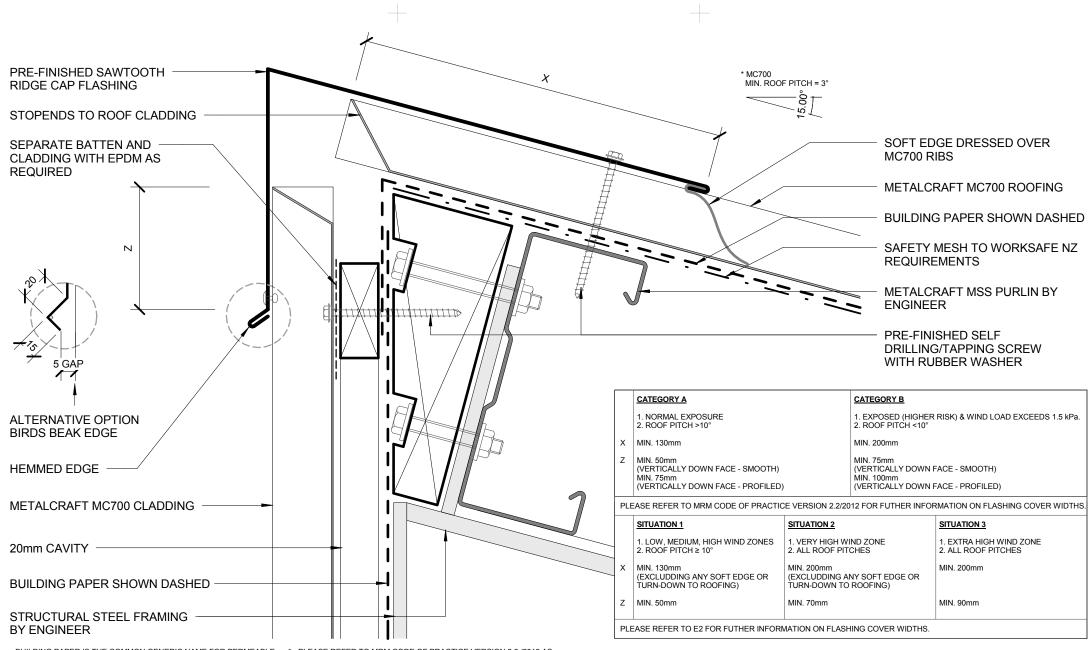


ROOF AND WALL UNDERLAYS. PLEASE REFER TO NZBC E2/AS1 AND MRM CODE OF PRACTICE VERSION 2.2 /2012.

* - PLEASE REFER TO MRM CODE OF PRACTICE VERSION 2.2 /2012 AS MINIMUM PITCH WILL INCREASE DEPENDING ON SHEET LENGTH.



	RIDO	SE WITH NON	PROFILE	D APEX
MC700			COMMERCI	AL ROOFING
Reference	Date 2014	Scale 1:2	Sheet	02/14



MC700

Reference

Date 2014

Scale 1:2

 - BUILDING PAPER IS THE COMMON GENERIC NAME FOR PERMEABLE ROOF AND WALL UNDERLAYS. PLEASE REFER TO NZBC E2/AS1 AND MRM CODE OF PRACTICE VERSION 2.2 /2012.

Roofing

* - PLEASE REFER TO MRM CODE OF PRACTICE VERSION 2.2 /2012 AS MINIMUM PITCH WILL INCREASE DEPENDING ON SHEET LENGTH.

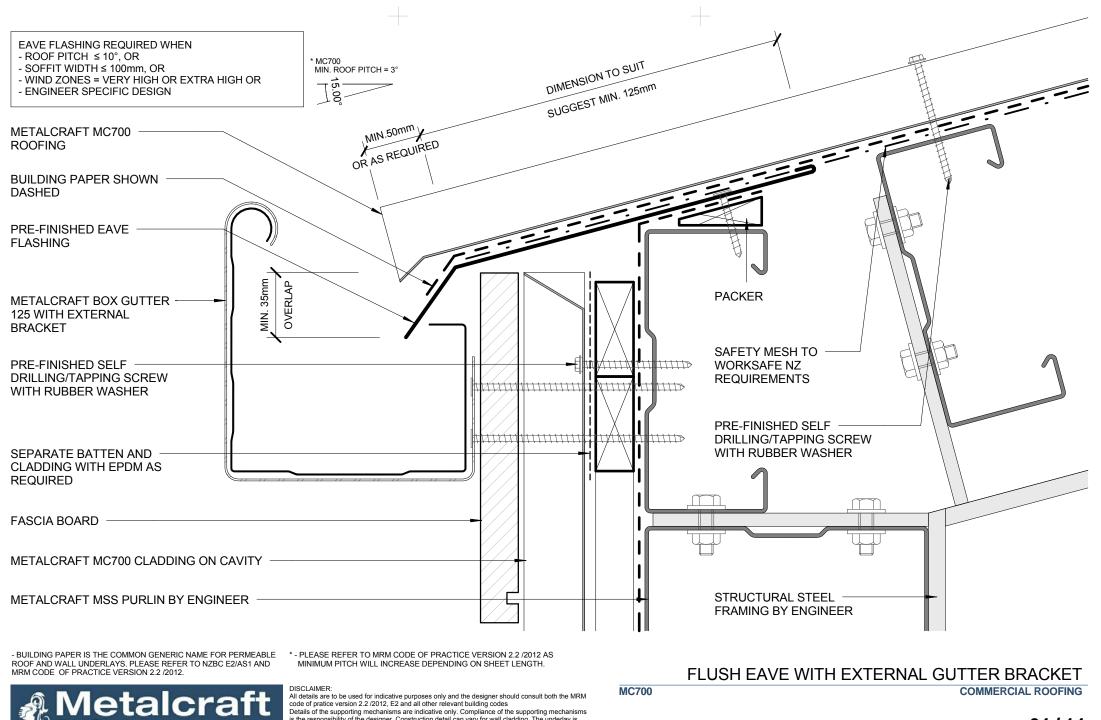
Metalcraft

All details are to be used for indicative purposes only and the designer should consult both the MRM code of pratice version 2.2 /2012, E2 and all other relevant building codes Details of the supporting mechanisms are indicative only. Compliance of the supporting mechanisms is the responsibility of the designer. Construction detail can vary for wall cladding. The underlary is detailed as a single line for simplicity and is indicative only. Building paper type and method of installation should comply with underlay manufacturers recommendations and NZBC regulations.

SAW	TOO	THI	RID	GE
С	OMMER	CIAL	ROO	FING

Sheet

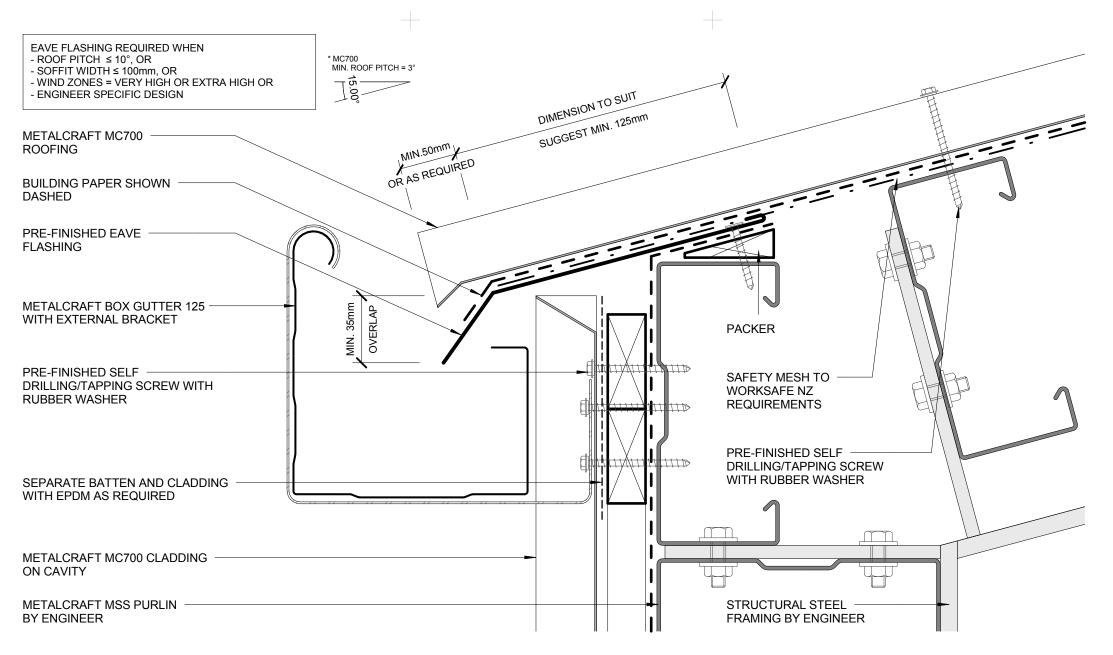
03/14



is the responsibility of the designer. Construction detail can vary for wall cladding. The underlay is detailed as a single line for simplicity and is indicative only. Building paper type and method of installation should comply with underlay manufacturers recommendations and NZBC regulations.

Roofing

MC700		COMM			
Reference	Date 2014	Scale 1 : 2	Sheet	04 / 1	

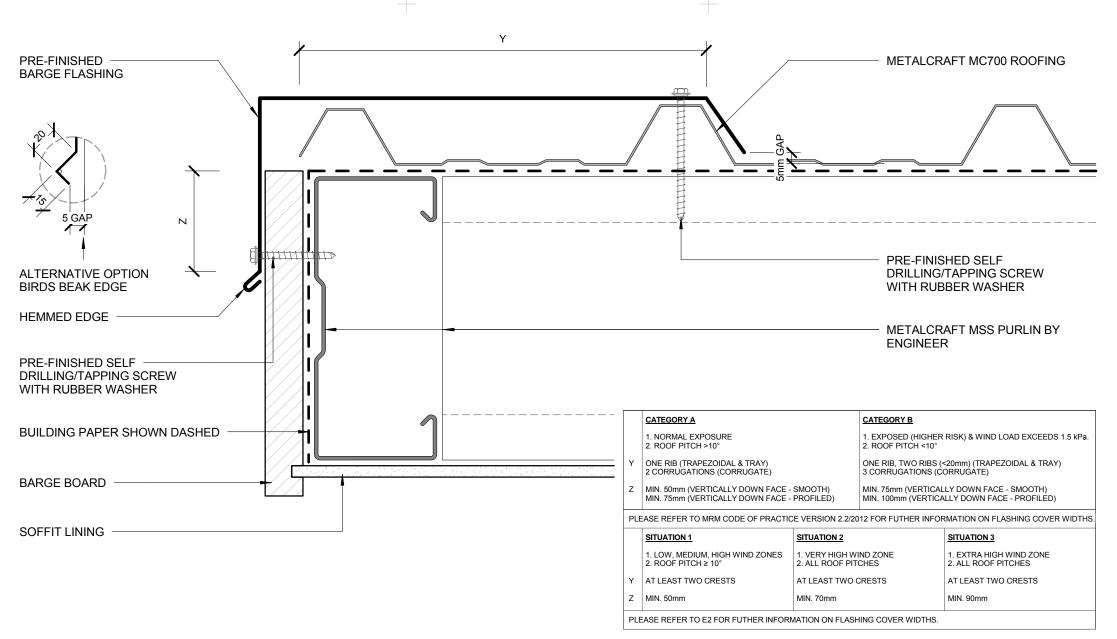


- BUILDING PAPER IS THE COMMON GENERIC NAME FOR PERMEABLE ROOF AND WALL UNDERLAYS. PLEASE REFER TO NZBC E2/AS1 AND MRM CODE OF PRACTICE VERSION 2.2 (2012.

* - PLEASE REFER TO MRM CODE OF PRACTICE VERSION 2.2 /2012 AS MINIMUM PITCH WILL INCREASE DEPENDING ON SHEET LENGTH.



	FLUSH EAVE WITH PAN FIXED GUTTER			
MC700			COMMERCI	AL ROOFING
Reference	Date 2014	Scale 1 : 2	Sheet	05/14



- BUILDING PAPER IS THE COMMON GENERIC NAME FOR PERMEABLE ROOF AND WALL UNDERLAYS. PLEASE REFER TO NZBC E2/AS1 AND MRM CODE OF PRACTICE VERSION 2.2 /2012.

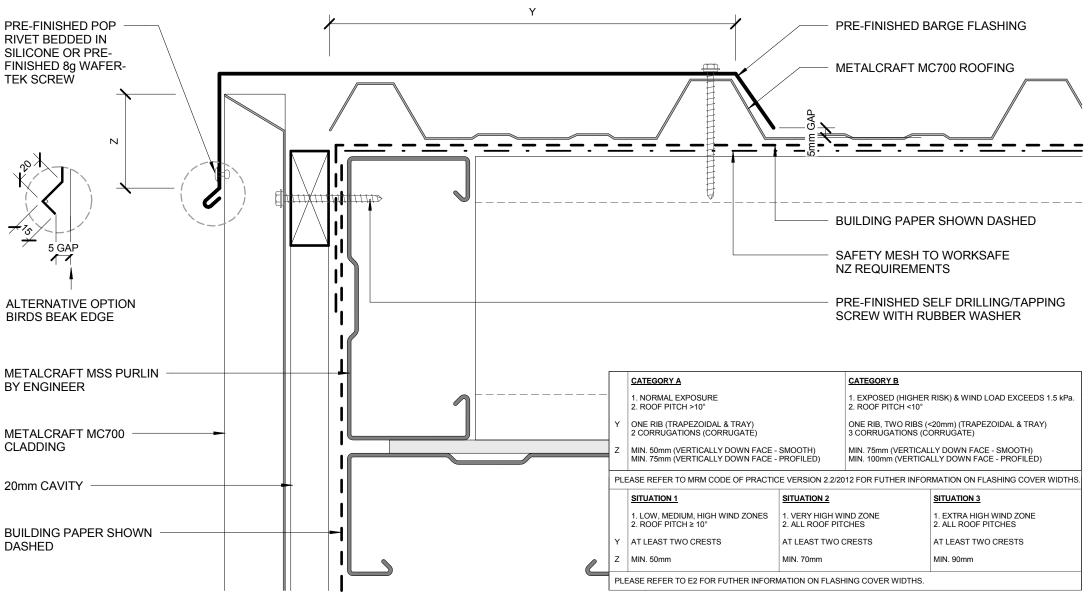
Metalcraft Roofing

DISCLAIMER: All details are to be used for indicative purposes only and the designer should consult both the MRM code of pratice version 2.2./2012, E2 and all other relevant building codes Details of the supporting mechanisms are indicative only. Compliance of the supporting mechanisms

is the responsibility of the designer. Construction detail can vary for wall cladding. The underlay is detailed as a single line for simplicity and is indicative only. Building paper type and method of installation should comply with underlay manufacturers recommendations and NZBC regulations.

MC700		COMMERCIAL ROOFING		
Reference	Date 2014	Scale 1 : 2	Sheet	06 / 14

BARGE OVERHANG



- BUILDING PAPER IS THE COMMON GENERIC NAME FOR PERMEABLE ROOF AND WALL UNDERLAYS. PLEASE REFER TO NZBC E2/AS1 AND MRM CODE OF PRACTICE VERSION 2.2 /2012.

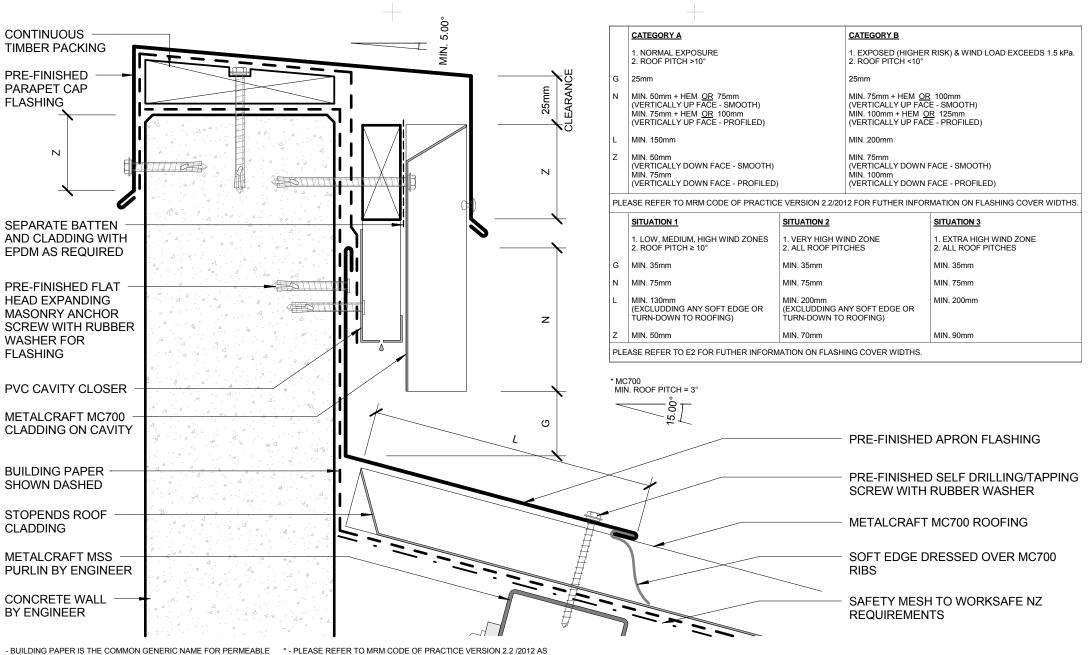


DISCLAIMER: All details are to be used for indicative purposes only and the designer should consult both the MRM code of pratice version 2.2 /2012, E2 and all other relevant building codes

Details of the supporting mechanisms are indicative only. Compliance of the supporting mechanisms is the responsibility of the designer. Construction detail can vary for wall cladding. The underlay is detailed as a single line for simplicity and is indicative only. Building paper type and method of installation should comply with underlay manufacturers recommendations and NZBC regulations.

BARGE WITH PROFILED CLADDING

MC700			COMMERCI	AL ROOFING
Reference	Date 2014	Scale 1:2	Sheet	07 / 14

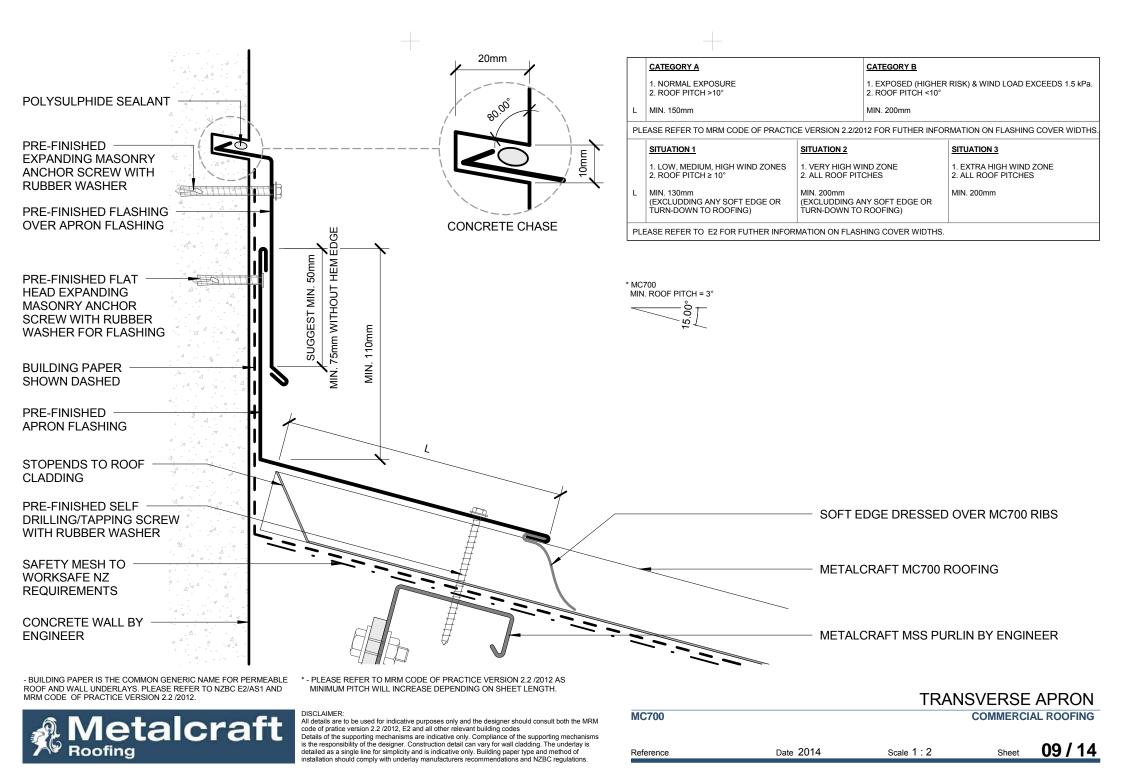


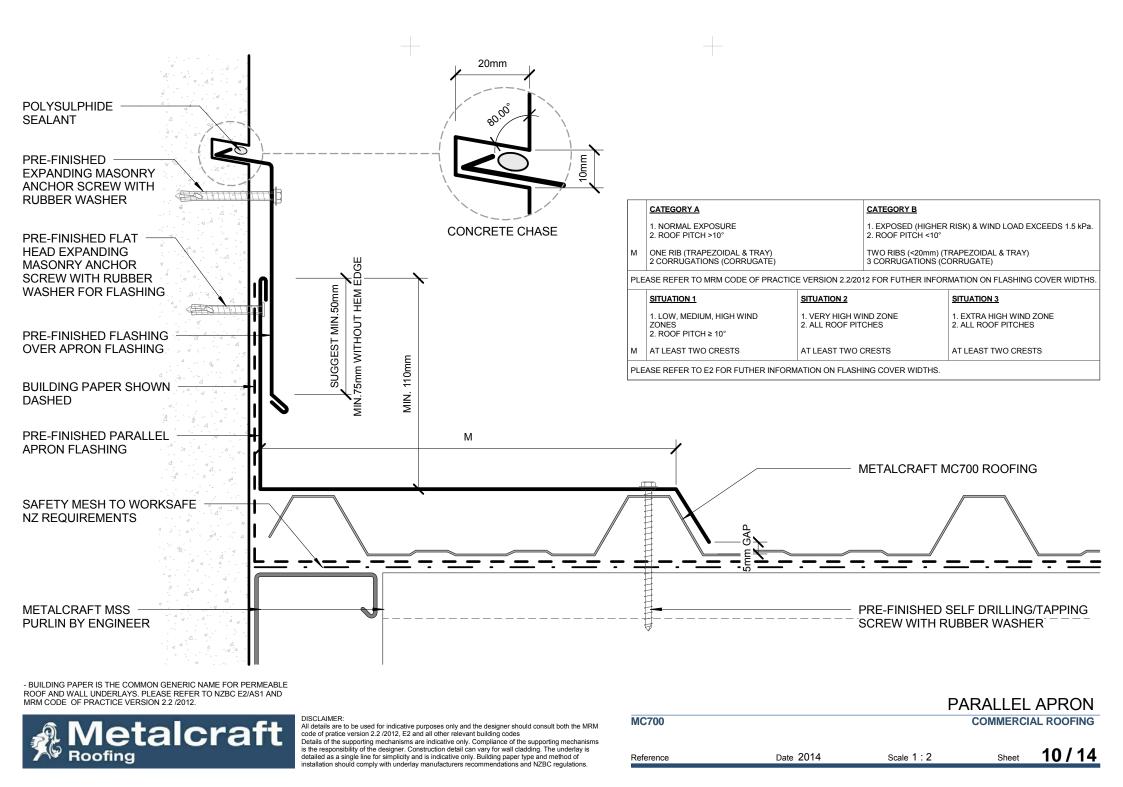
ROOF AND WALL UNDERLAYS. PLEASE REFER TO NZBC E2/AS1 AND MRM CODE OF PRACTICE VERSION 2.2 /2012.

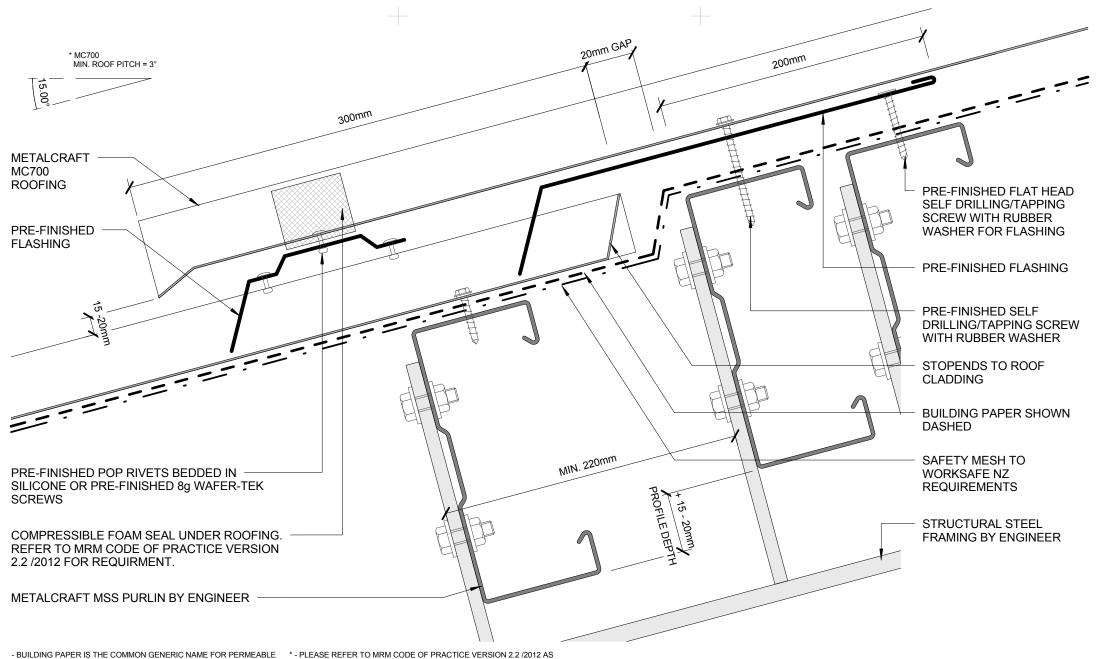
MINIMUM PITCH WILL INCREASE DEPENDING ON SHEET LENGTH.



	PARAPE	I WITH TRAN	SVERSE	APRON	
MC700		COMMERCIAL ROOFING			
Reference	Date 2014	Scale 1 : 2	Sheet	08/14	





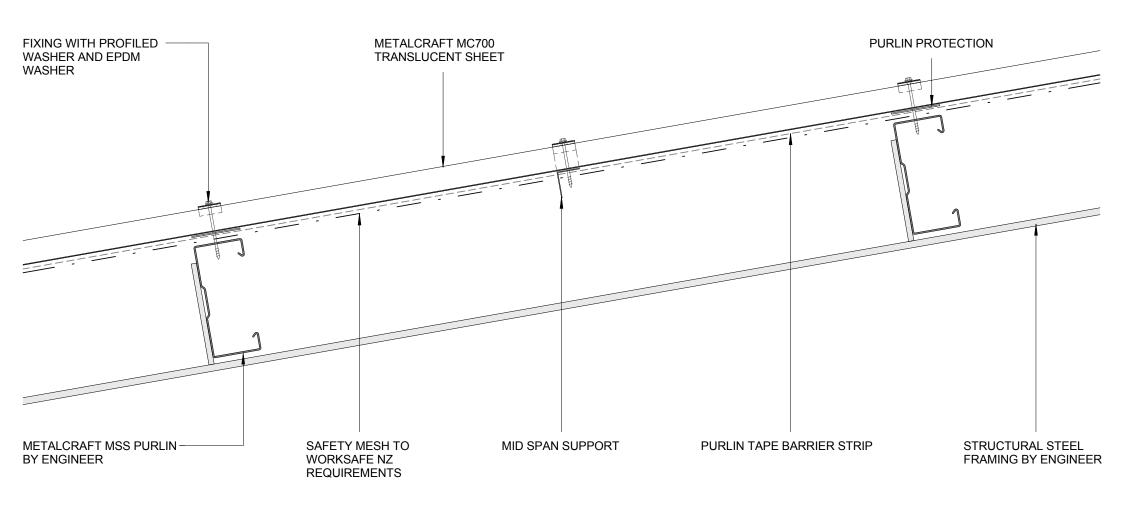


ROOF AND WALL UNDERLAYS. PLEASE REFER TO NZBC E2/AS1 AND MRM CODE OF PRACTICE VERSION 2.2 /2012.

* - PLEASE REFER TO MRM CODE OF PRACTICE VERSION 2.2 /2012 AS MINIMUM PITCH WILL INCREASE DEPENDING ON SHEET LENGTH.



			ROC	OF STEP
MC700			COMMERCIA	AL ROOFING
Reference	Date 2014	Scale 1 : 2	Sheet	11/14



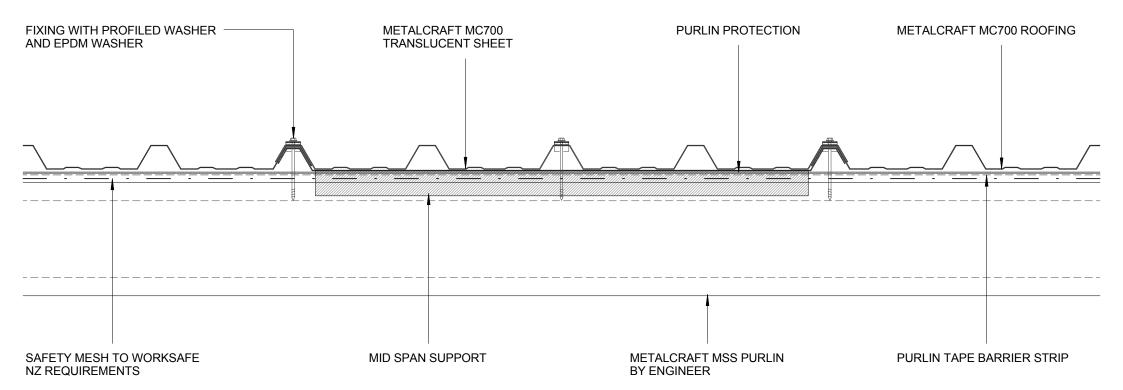
- BUILDING PAPER IS THE COMMON GENERIC NAME FOR PERMEABLE ROOF AND WALL UNDERLAYS. PLEASE REFER TO NZBC E2/AS1 AND MRM CODE OF PRACTICE VERSION 2.2 /2012.



DISCLAIMER: All details are to be used for indicative purposes only and the designer should consult both the MRM code of pratice version 2.2./2012, E2 and all other relevant building codes Details of the supporting mechanisms are indicative only. Compliance of the supporting mechanisms is the responsibility of the designer. Construction detail can vary for wall cladding. The underlay is detailed as a single line for simplicity and is indicative only. Building paper type and method of instruction detailed construction detailings and XIPC canulations

installation should comply with underlay manufacturers recommendations and NZBC regulations.

MC700			COMMERCI	AL ROOFING
Reference	Date 2014	Scale 1 : 5	Sheet	12/14



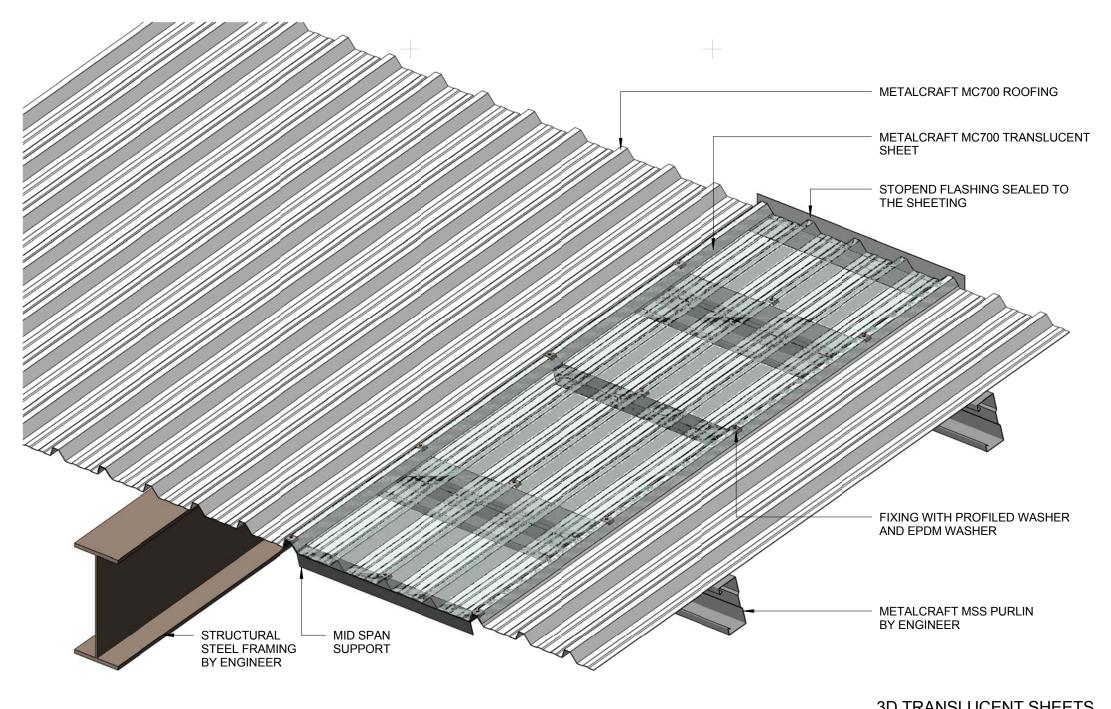
- BUILDING PAPER IS THE COMMON GENERIC NAME FOR PERMEABLE ROOF AND WALL UNDERLAYS. PLEASE REFER TO NZBC E2/AS1 AND MRM CODE OF PRACTICE VERSION 2.2 /2012.



DISCLAIMER: All details are to be used for indicative purposes only and the designer should consult both the MRM code of pratice version 2.2 /2012, E2 and all other relevant building codes Details of the supporting mechanisms are indicative only. Compliance of the supporting mechanisms is the responsibility of the designer. Construction detail can vary for wall cladding. The underlay is detailed as a single line for simplicity and is indicative only. Building paper type and method of

installation should comply with underlay manufacturers recommendations and NZBC regulations.

	TRANSLUCENT SHEETS - CROSS			
MC700			COMMERCI	AL ROOFING
Reference	Date 2014	Scale 1 : 5	Sheet	13/14





DISCLAIMER: All details are to be used for indicative purposes only and the designer should consult both the MRM code of pratice version 2.2/2012, E2 and all other relevant building codes Details of the supporting mechanisms are indicative only. Compliance of the supporting mechanisms is the responsibility of the designer. Construction detail can vary for wall cladding. The underlay is detailed as a single line for simplicity and is indicative only. Building paper type and method of interview the dual descention of the underlay method was a single line for simplicity and is indicative only. Building paper type and method of

installation should comply with underlay manufacturers recommendations and NZBC regulations.

			SLUCENT S		
MC700			COMMERCIAL	ROOFING	
Reference	Date 2014	Scale	Sheet	14/14	