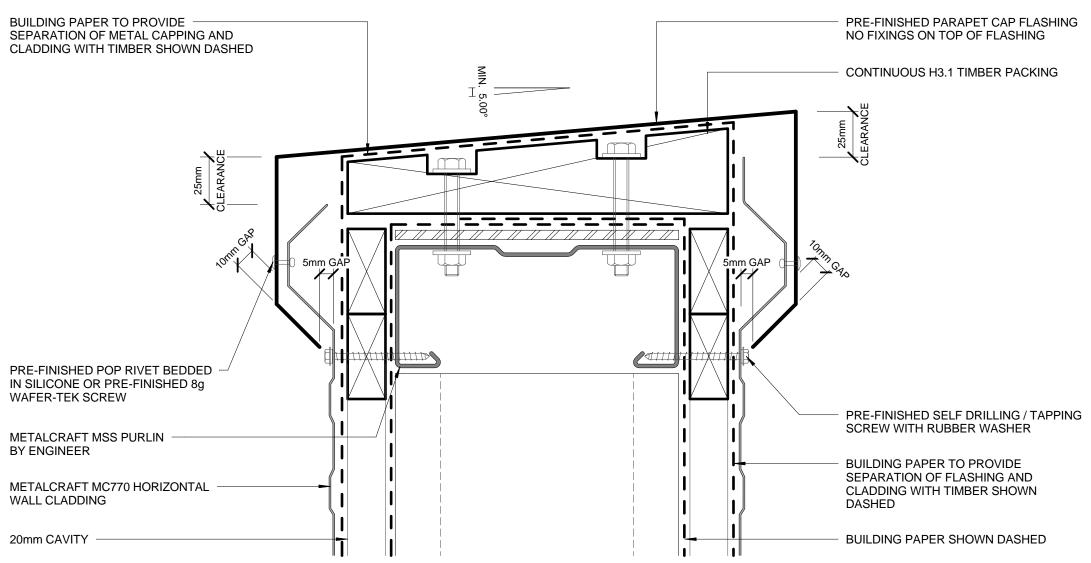
MC770

COMMERCIAL HORIZONTAL CLADDING

DETAIL LIST

00 / 23 **COVER SHEET** 01 / 23 PARAPET AND BALUSTRADE CAPPING 02 / 23 SOFFIT 03 / 23 **FLUSH WINDOW HEAD FLUSH WINDOW SILL** 04 / 23 05 / 23 **FLUSH WINDOW JAMB** 06 / 23 RECESSED WINDOW HEAD 07 / 23 **RECESSED WINDOW SILL** 08 / 23 **RECESSED WINDOW JAMB** 09 / 23 **BUTT WINDOW HEAD** 10/23 **BUTT WINDOW SILL** 11 / 23 **BUTT WINDOW JAMB** 12 / 23 **METERBOX HEAD** 13 / 23 **METERBOX SILL** 14 / 23 **METERBOX JAMB** 15 / 23 INTERNAL CORNER **EXTERNAL CORNER** 16 / 23 17 / 23 **INTERNAL CORNER BOX TYPE** 18 / 23 **EXTERNAL CORNER BOX TYPE** 19 / 23 SOAKER FLASHING 20 / 23 **VERTICAL BUTT JOINT** 21 / 23 **BOTTOM OF CLADDING (FLUSH)** 22 / 23 **BOTTOM OF CLADDING (RECESSED)** 23 / 23 3D WINDOW FLASHINGS







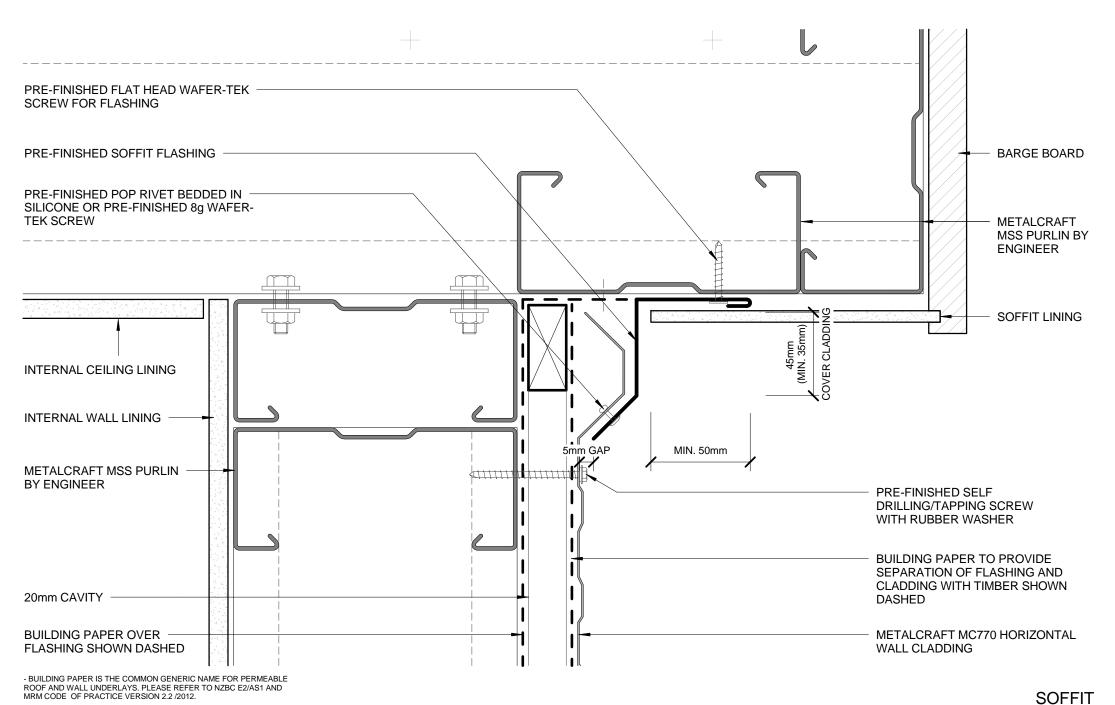
DISCLAIMER:
All details are to be used for indicative purposes only and the designer should consult both the MRM code of pratice version 2.2 /2012, E2 and all other relevant building codes
Details of the supporting mechanisms are indicative only. Compliance of the supporting mechanisms is the responsibility of the designer. Construction detail can vary for wall cladding. The underlay is detailed as a single line for simplicity and is indicative only. Building paper type and method of

PARAPET AND BALUSTRADE CAPPING

MC770

COMMERCIAL HORIZONTAL CLADDING

Sheet **01 / 23** Reference CHMC770 Date 2014 Scale 1:2





DISCLAIMER:
All details are to be used for indicative purposes only and the designer should consult both the MRM code of pratice version 2.2 /2012, E2 and all other relevant building codes
Details of the supporting mechanisms are indicative only. Compliance of the supporting mechanisms

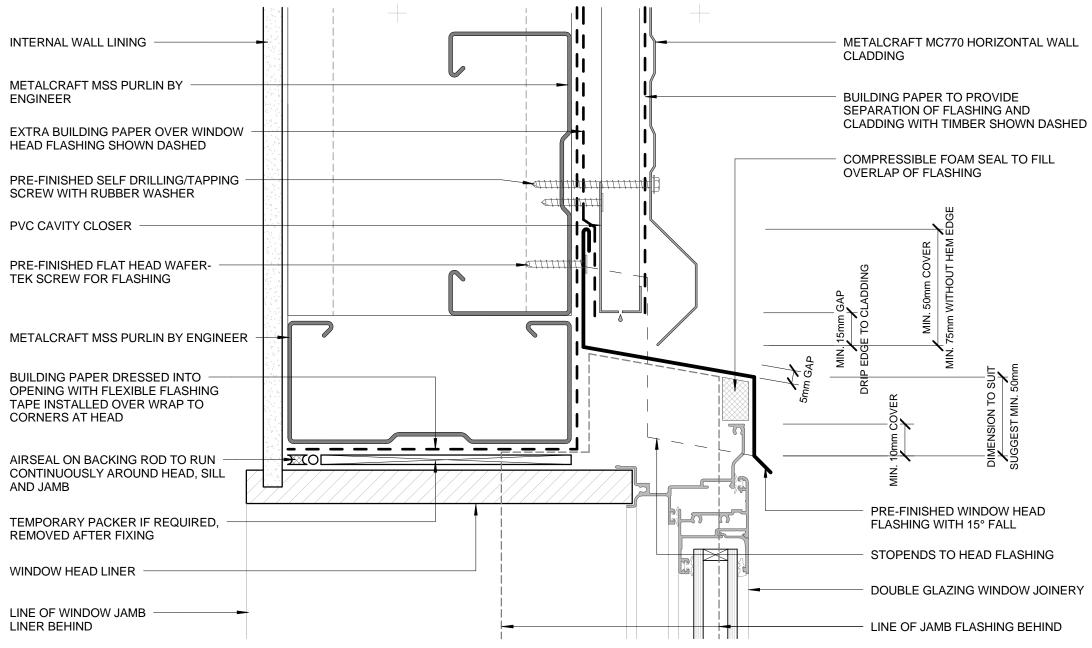
is the responsibility of the designer. Construction detail can vary for wall cladding. The underlay is detailed as a single line for simplicity and is indicative only. Building paper type and method of installation should comply with underlay manufacturers recommendations and NZBC regulations.

MC770

COMMERCIAL HORIZONTAL CLADDING

Reference CHMC770 Date 2014 Scale 1:2

Sheet **02 / 23**





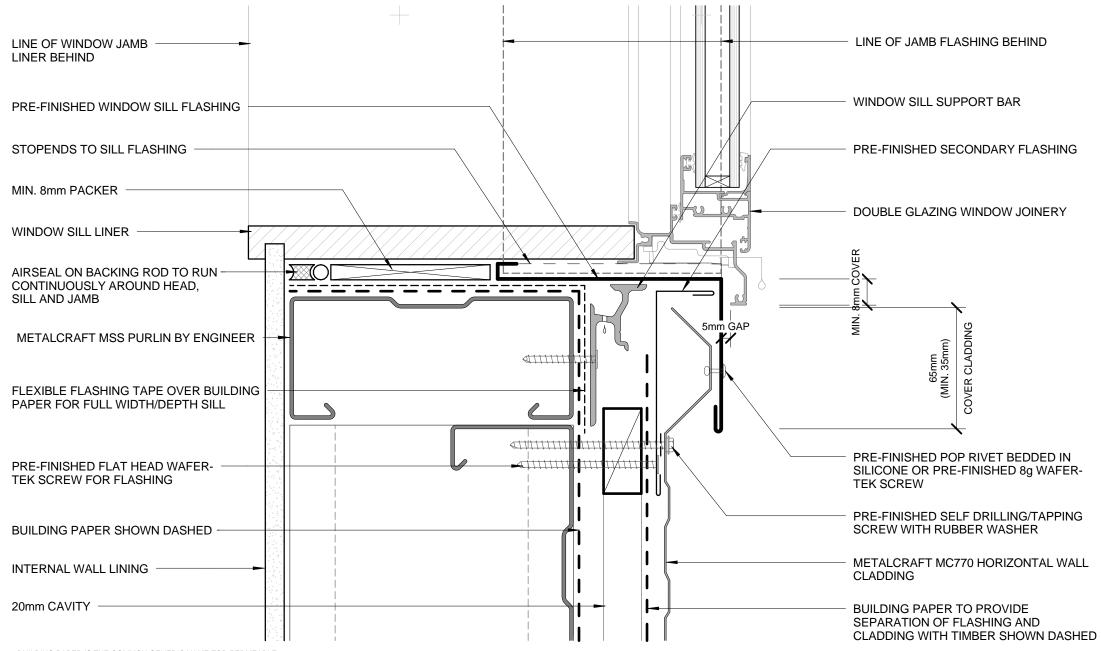
DISCLAIMER:

All details are to be used for indicative purposes only and the designer should consult both the MRM code of pratice version 2.2 /2012, E2 and all other relevant building codes Details of the supporting mechanisms are indicative only. Compliance of the supporting mechanisms is the responsibility of the designer. Construction detail can vary for wall cladding. The underlay is

detailed as a single line for simplicity and is indicative only. Building paper type and method of installation should comply with underlay manufacturers recommendations and NZBC regulations FLUSH WINDOW HEAD

MC770 **COMMERCIAL HORIZONTAL CLADDING**

Sheet **03 / 23** Reference CHMC770 Date 2014 Scale 1:2





DISCLAIMER:

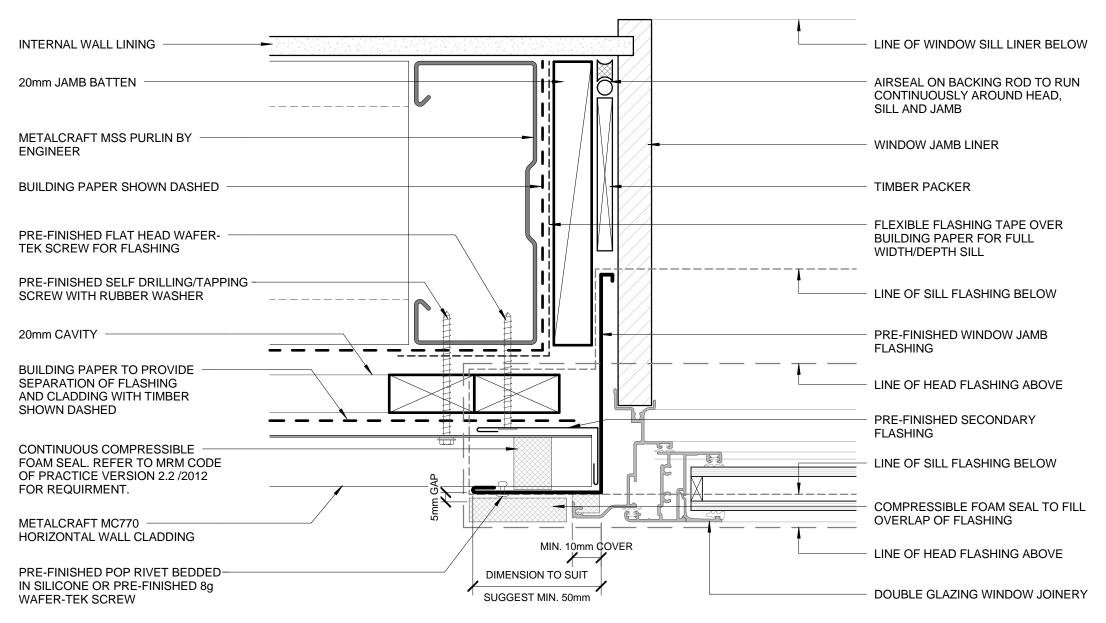
All details are to be used for indicative purposes only and the designer should consult both the MRM code of pratice version 2.2 /2012, E2 and all other relevant building codes

Details of the supporting mechanisms are indicative only. Compliance of the supporting mechanisms is the responsibility of the designer. Construction detail can vary for wall cladding. The underlay is detailed as a single line for simplicity and is indicative only. Building paper type and method of installation should comply with underlay manufacturers recommendations and NZBC regulations

FLUSH WINDOW SILL

MC770 **COMMERCIAL HORIZONTAL CLADDING**

Sheet **04 / 23** Reference CHMC770 Date 2014 Scale 1:2





DISCLAIMER:

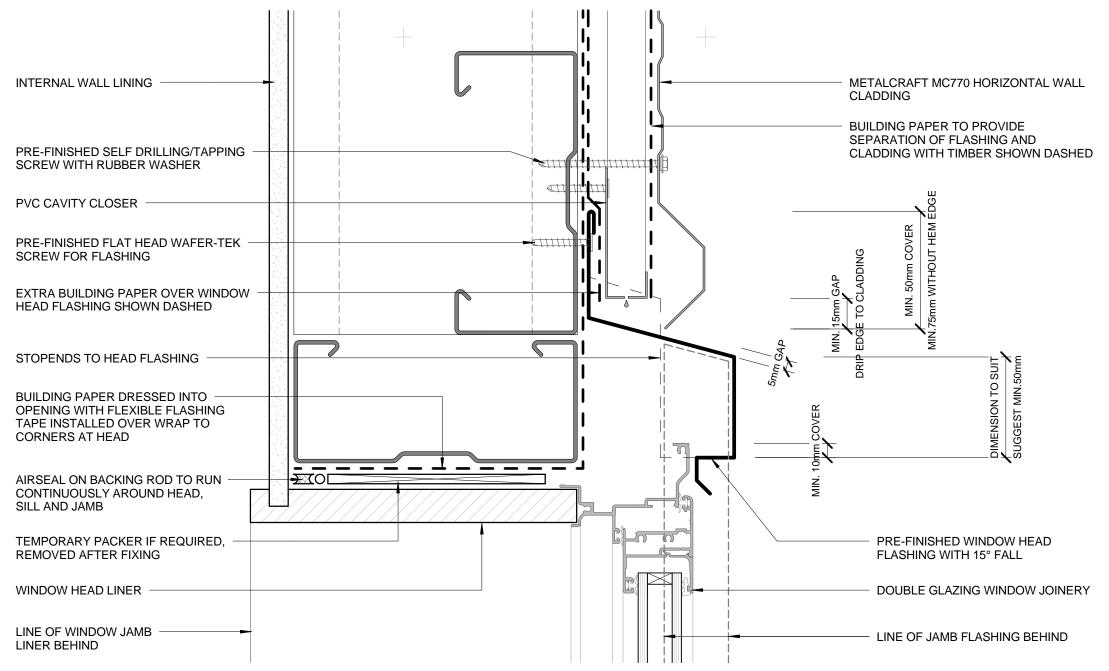
All details are to be used for indicative purposes only and the designer should consult both the MRM code of pratice version 2.2/2012, E2 and all other relevant building codes

Details of the supporting mechanisms are indicative only. Compliance of the supporting mechanisms is the responsibility of the designer. Construction detail can vary for wall cladding. The underlay is detailed as a single line for simplicity and is indicative only. Building paper type and method of

FLUSH WINDOW JAMB

MC770 COMMERCIAL HORIZONTAL CLADDING

Reference CHMC770 Date 2014 Scale 1:2 Sheet **05 / 23**





DISCLAIMER:

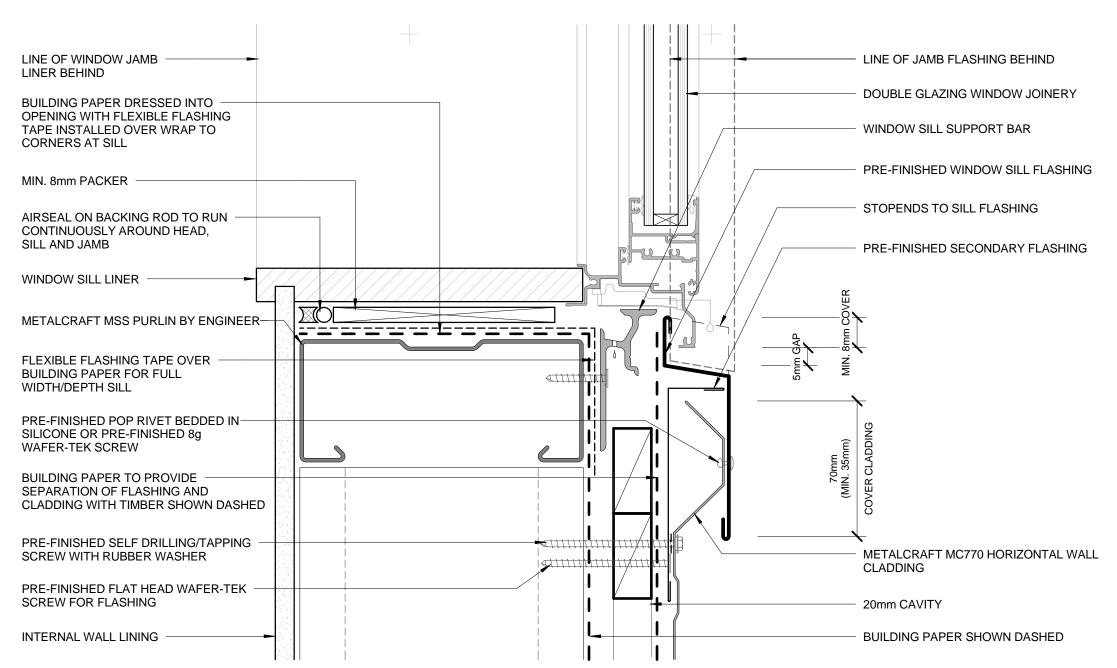
All details are to be used for indicative purposes only and the designer should consult both the MRM code of pratice version 2.2 /2012, E2 and all other relevant building codes Details of the supporting mechanisms are indicative only. Compliance of the supporting mechanisms is the responsibility of the designer. Construction detail can vary for wall cladding. The underlay is detailed as a single line for simplicity and is indicative only. Building paper type and method of

installation should comply with underlay manufacturers recommendations and NZBC regulations

RECESSED WINDOW HEAD

MC770 COMMERCIAL HORIZONTAL CLADDING

Reference CHMC770 Date 2014 Scale 1:2 Sheet **06 / 23**





DISCLAIMER:

All details are to be used for indicative purposes only and the designer should consult both the MRM code of pratice version 2.2 /2012, E2 and all other relevant building codes

Details of the supporting mechanisms are indicative only. Compliance of the supporting mechanisms is the responsibility of the designer. Construction detail can vary for wall cladding. The underlay is detailed as a single line for simplicity and is indicative only. Building paper type and method of installation should comply with underlay manufacturers recommendations and NZBC regulations

RECESSED WINDOW SILL

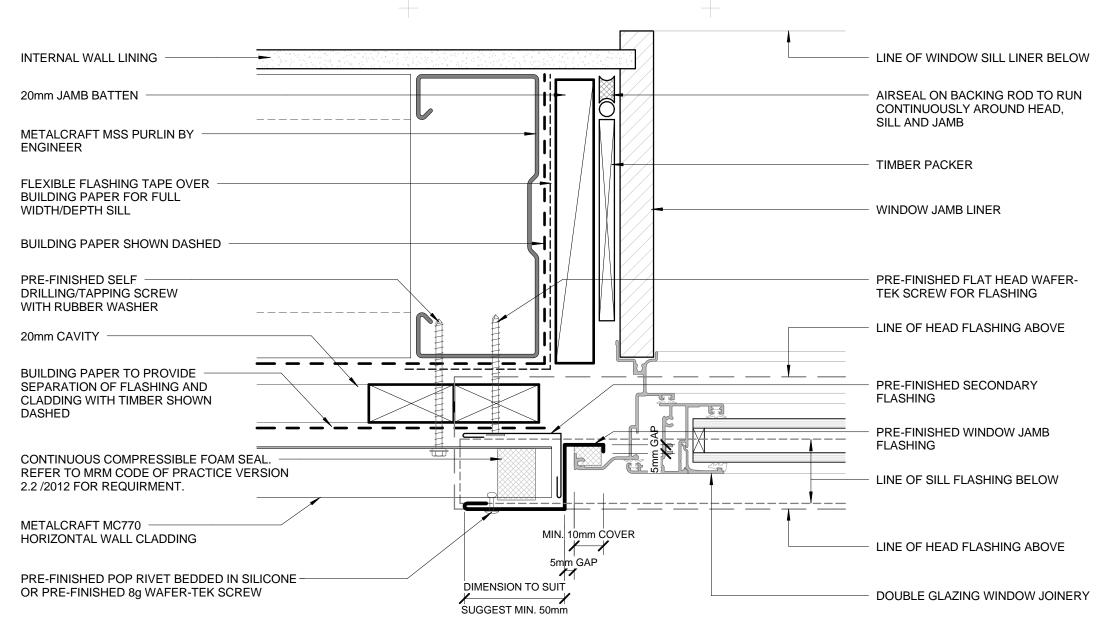
COMMERCIAL HORIZONTAL CLADDING

Reference CHMC770 Date 2014

MC770

Sheet **07 / 23**

Scale 1:2





DISCLAIMER

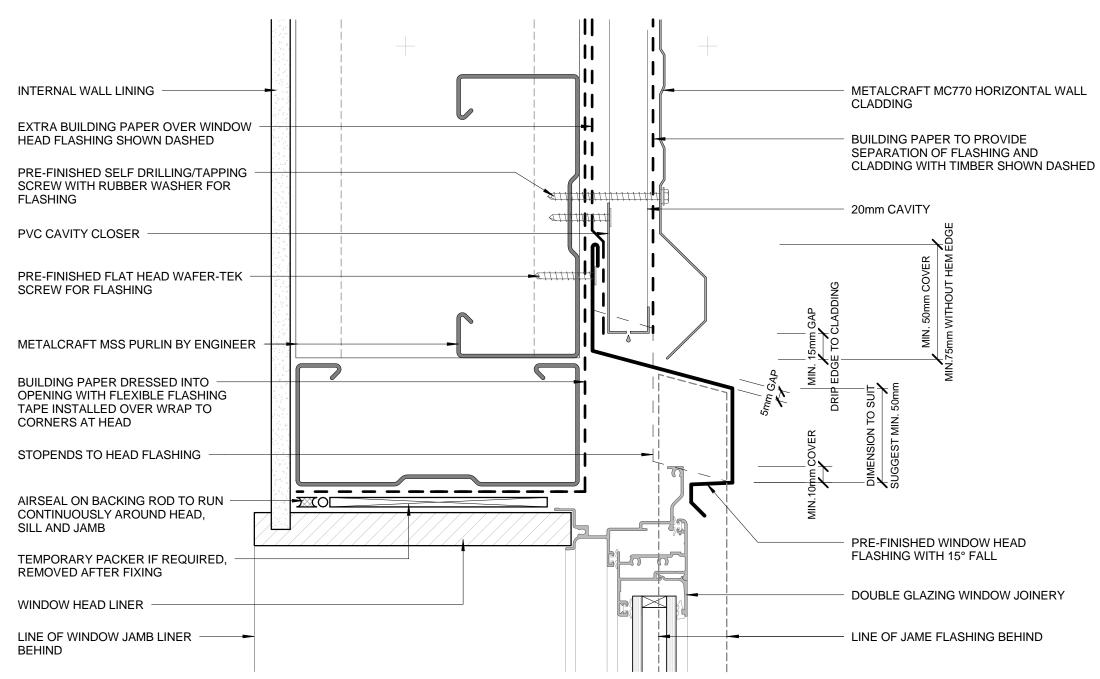
All details are to be used for indicative purposes only and the designer should consult both the MRM code of pratice version 2.2 /2012, E2 and all other relevant building codes

Details of the supporting mechanisms are indicative only. Compliance of the supporting mechanisms is the responsibility of the designer. Construction detail can vary for wall cladding. The underlay is detailed as a single line for simplicity and is indicative only. Building paper type and method of

RECESSED WINDOW JAMB

MC770 COMMERCIAL HORIZONTAL CLADDING

Reference CHMC770 Date 2014 Scale 1:2 Sheet **08 / 23**





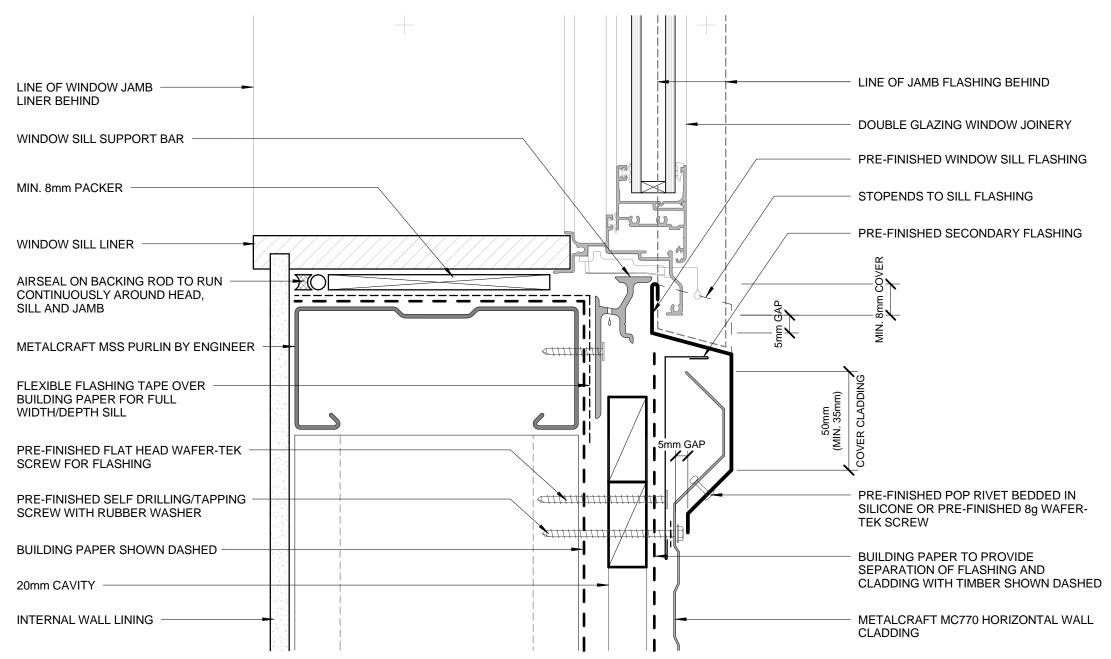
DISCLAIMER:

All details are to be used for indicative purposes only and the designer should consult both the MRM code of pratice version 2.2 /2012, E2 and all other relevant building codes Details of the supporting mechanisms are indicative only. Compliance of the supporting mechanisms is the responsibility of the designer. Construction detail can vary for wall cladding. The underlay is detailed as a single line for simplicity and is indicative only. Building paper type and method of installation should comply with underlay manufacturers recommendations and NZBC regulations.

BUTT WINDOW HEAD

MC770 COMMERCIAL HORIZONTAL CLADDING

Reference CHMC770 Date 2014 Scale 1:2 Sheet **09 / 23**





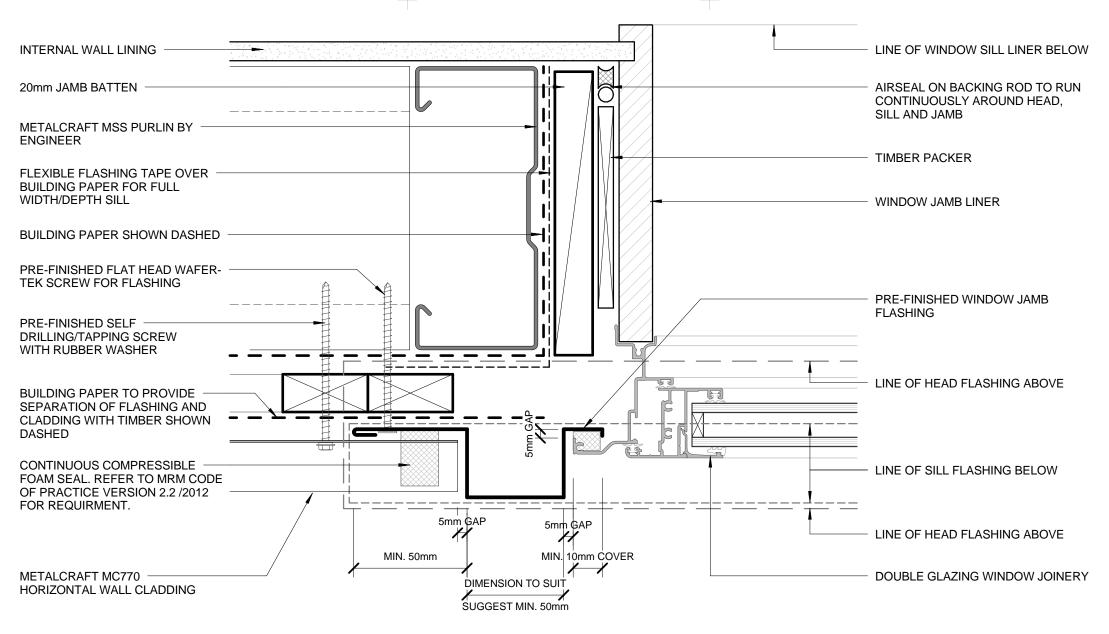
DISCLAIMER:

All details are to be used for indicative purposes only and the designer should consult both the MRM code of pratice version 2.2/2012, E2 and all other relevant building codes Details of the supporting mechanisms are indicative only. Compliance of the supporting mechanisms is the responsibility of the designer. Construction detail can vary for wall cladding. The underlay is detailed as a single line for simplicity and is indicative only. Building paper type and method of installation should comply with underlay manufacturers recommendations and NZBC regulations.

BUTT WINDOW SILL

MC770 COMMERCIAL HORIZONTAL CLADDING

Reference CHMC770 Date 2014 Scale 1:2 Sheet 10 / 23





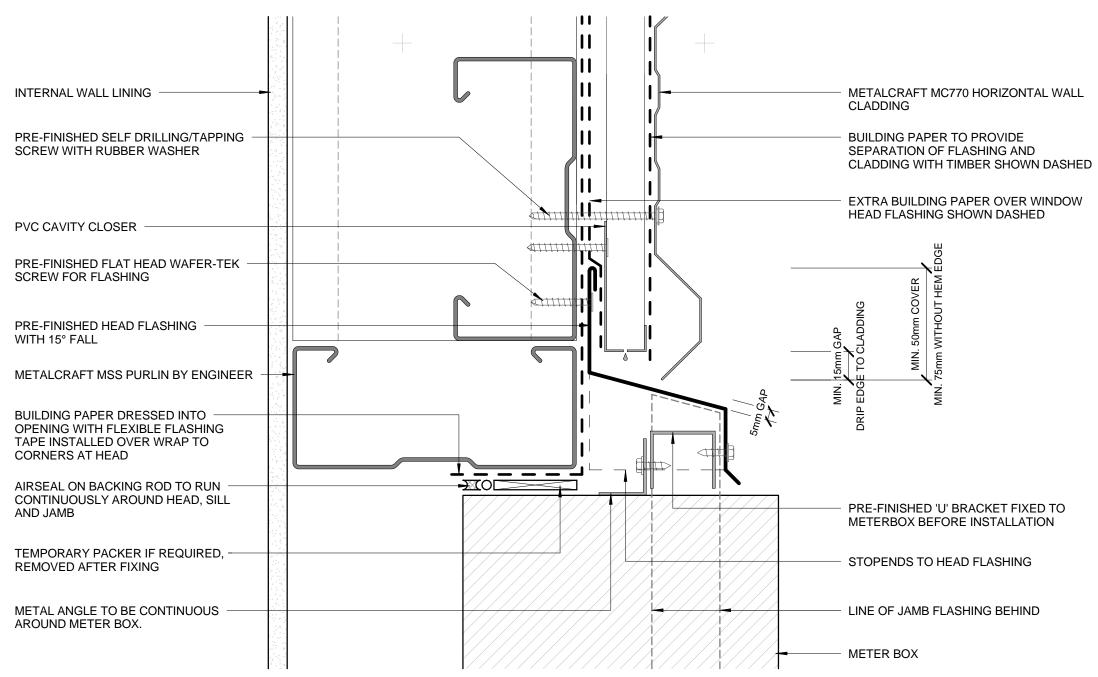
DISCLAIMER:

All details are to be used for indicative purposes only and the designer should consult both the MRM code of pratice version 2.2 (2012, E2 and all other relevant building codes Details of the supporting mechanisms er indicative only. Compliance of the supporting mechanisms is the responsibility of the designer. Construction detail can vary for wall cladding. The underlay is detailed as a single line for simplicity and is indicative only. Building paper type and method of installation should comply with underlay manufacturers recommendations and NZBC regulations.

BUTT WINDOW JAMB

MC770 COMMERCIAL HORIZONTAL CLADDING

Reference CHMC770 Date 2014 Scale 1:2 Sheet 11/23





DISCLAIMER:

All details are to be used for indicative purposes only and the designer should consult both the MRM code of pratice version 2.2 /2012, E2 and all other relevant building codes

Details of the supporting mechanisms are indicative only. Compliance of the supporting mechanisms is the responsibility of the designer. Construction detail can vary for wall cladding. The underlay is detailed as a single line for simplicity and is indicative only. Building paper type and method of installation should comply with underlay manufacturers recommendations and NZBC regulations.

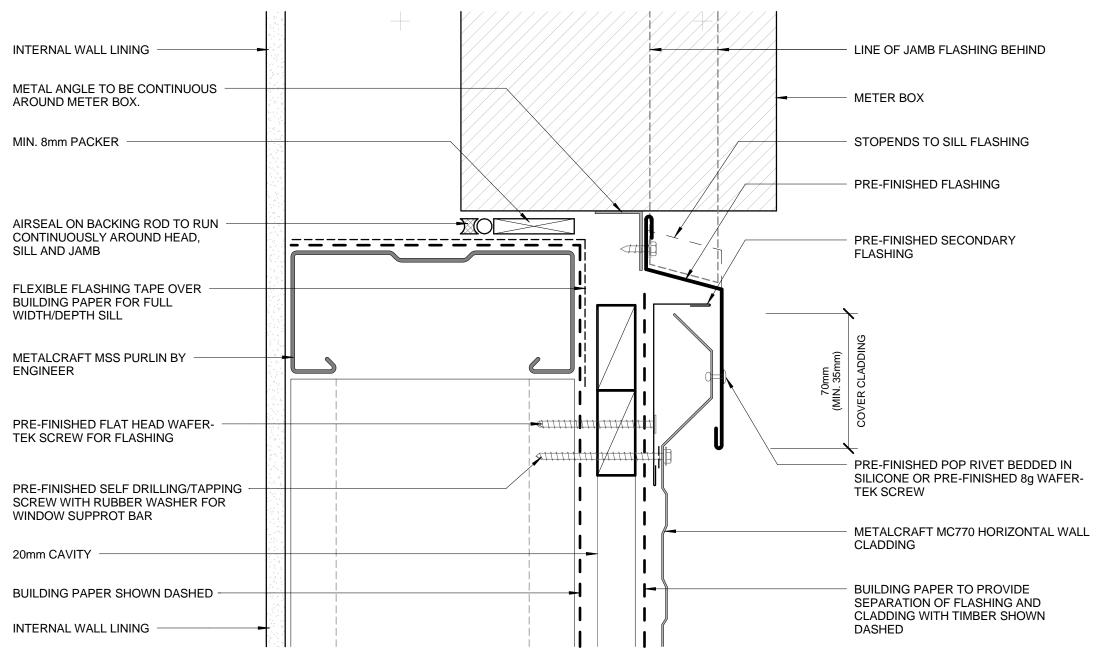
METERBOX HEAD

Reference CHMC770 Date 2014 Sheet 12 / 23

MC770

Scale 1:2

COMMERCIAL HORIZONTAL CLADDING



MC770

- BUILDING PAPER IS THE COMMON GENERIC NAME FOR PERMEABLE ROOF AND WALL UNDERLAYS. PLEASE REFER TO NZBC E2/AS1 AND MRM CODE OF PRACTICE VERSION 2.2 /2012.



DISCLAIMER:

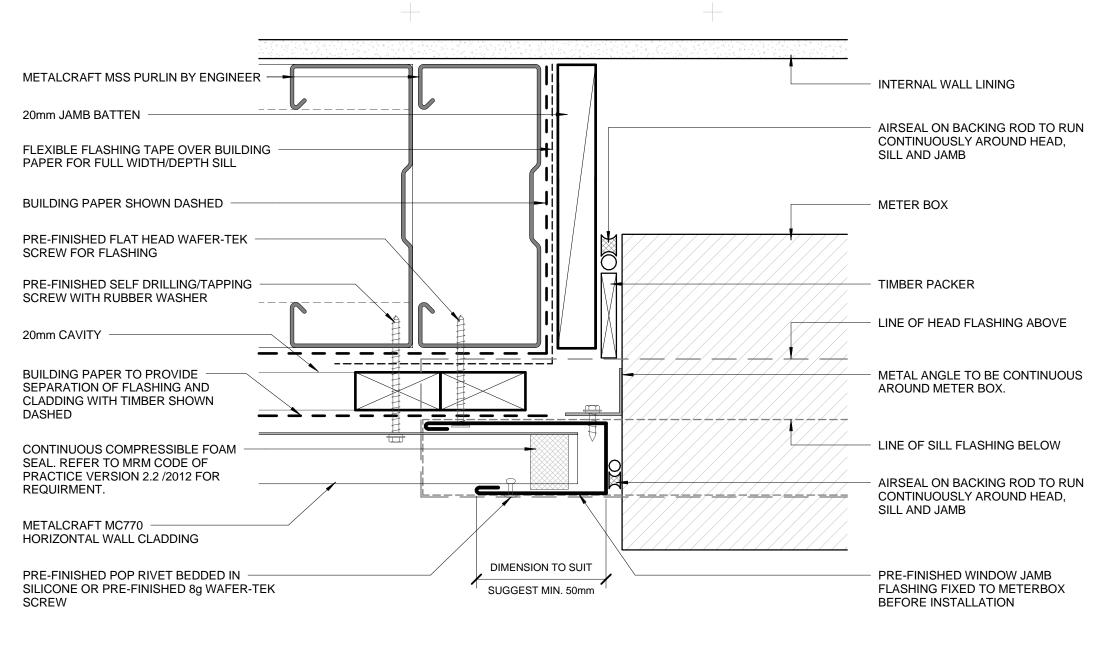
All details are to be used for indicative purposes only and the designer should consult both the MRM code of pratice version 2.2 /2012, E2 and all other relevant building codes Details of the supporting mechanisms are indicative only. Compliance of the supporting mechanisms is the responsibility of the designer. Construction detail can vary for wall cladding. The underlay is

detailed as a single line for simplicity and is indicative only. Building paper type and method of installation should comply with underlay manufacturers recommendations and NZBC regulations. METERBOX SILL

COMMERCIAL HORIZONTAL CLADDING

Reference CHMC770 Date 2014 Scale 1:2

Sheet 13 / 23





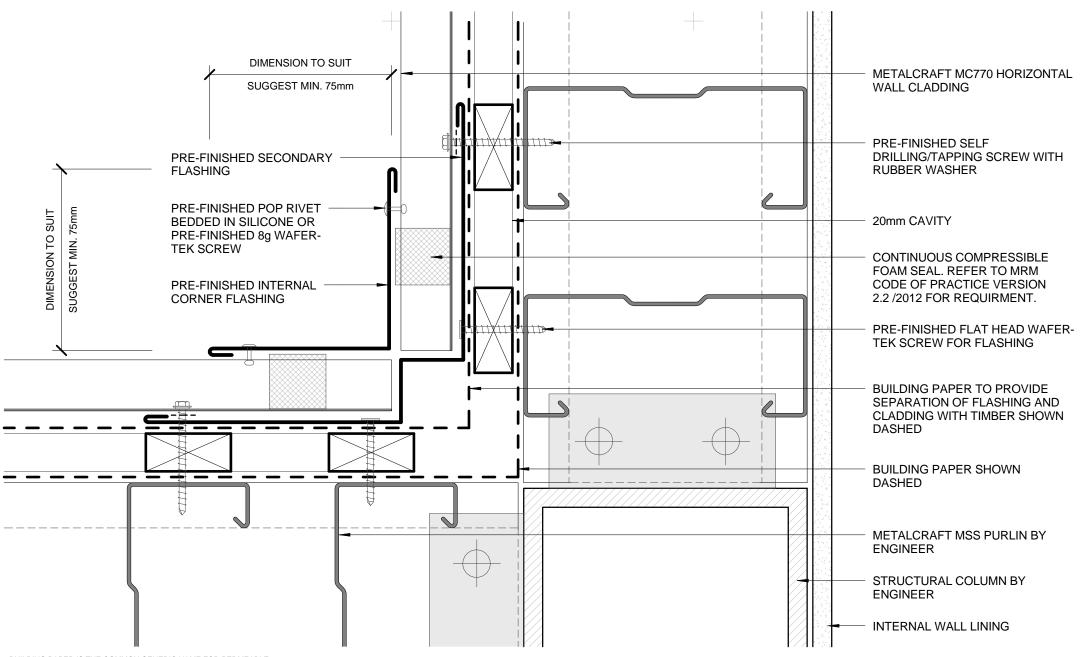
DISCLAIMER:

All details are to be used for indicative purposes only and the designer should consult both the MRM code of pratice version 2.2 /2012, E2 and all other relevant building codes. Details of the supporting mechanisms are indicative only. Compliance of the supporting mechanisms is the responsibility of the designer. Construction detail can vary for wall cladding. The underlay is detailed as a single line for simplicity and is indicative only. Building paper type and method of installation should comply with underlay manufacturers recommendations and NZBC regulations.

METERBOX JAMB

MC770 COMMERCIAL HORIZONTAL CLADDING

Reference CHMC770 Date 2014 Scale 1:2 Sheet 14/23



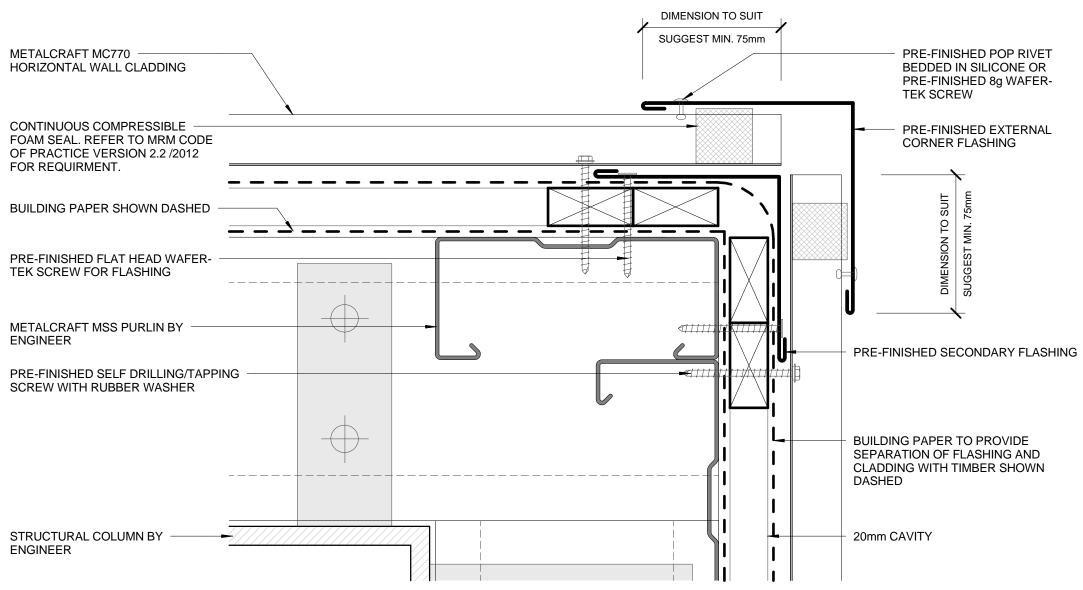


DISCLAIMER:
All details are to be used for indicative purposes only and the designer should consult both the MRM code of pratice version 2.2 /2012, E2 and all other relevant building codes
Details of the supporting mechanisms are indicative only. Compliance of the supporting mechanisms is the responsibility of the designer. Construction detail can vary for wall cladding. The underlay is detailed as a single line for simplicity and is indicative only. Building paper type and method of installation should comply with underlay manufacturers recommendations and NZBC regulations.

INTERNAL CORNER

MC770 **COMMERCIAL HORIZONTAL CLADDING**

Sheet 15 / 23 Reference CHMC770 Date 2014 Scale 1:2





DISCLAIMER:

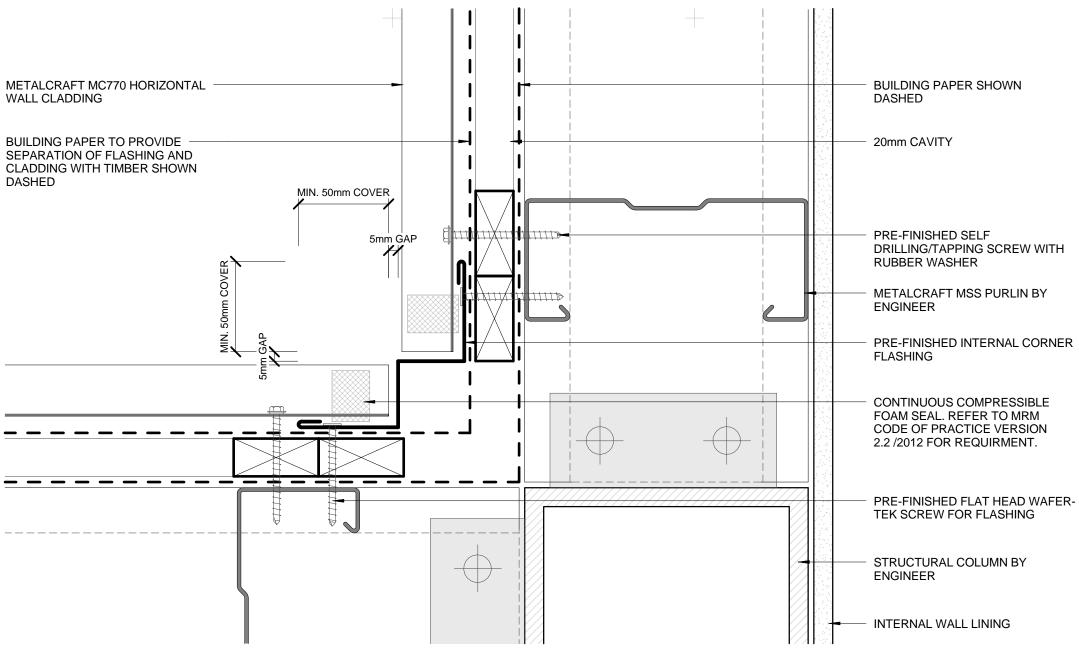
All details are to be used for indicative purposes only and the designer should consult both the MRM code of pratice version 2.2 (2012, E2 and all other relevant building codes Details of the supporting mechanisms er indicative only. Compliance of the supporting mechanisms is the responsibility of the designer. Construction detail can vary for wall cladding. The underlay is detailed as a single line for simplicity and is indicative only. Building paper type and method of installation should comply with underlay manufacturers recommendations and NZBC regulations.

EXTERNAL CORNER

MC770 COMMERCIAL HORIZONTAL CLADDING

Reference CHMC770 Date 2014 Scale 1:2 Shee

Sheet 16 / 23



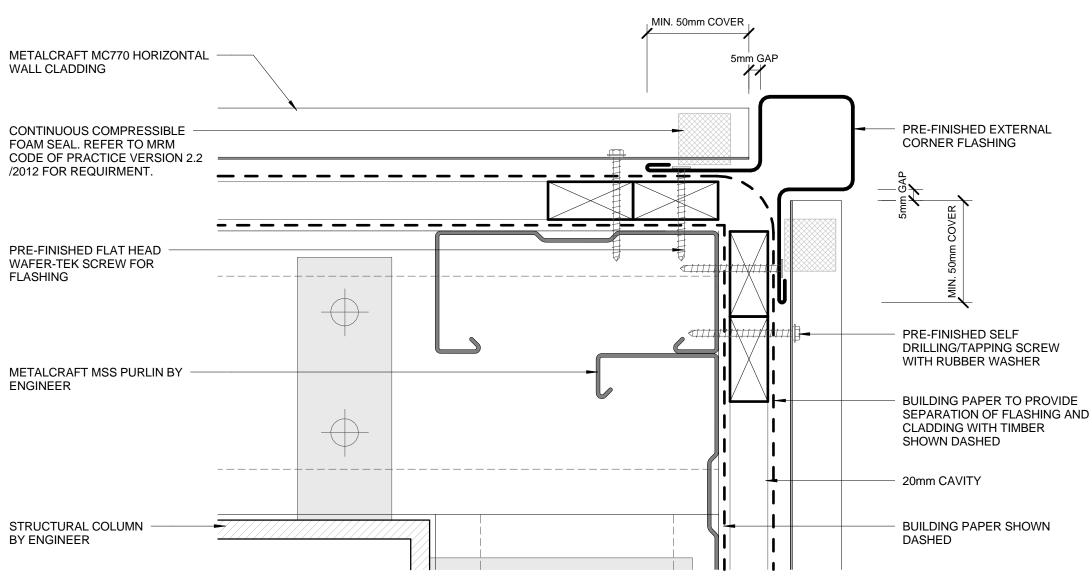


DISCLAIMER:
All details are to be used for indicative purposes only and the designer should consult both the MRM code of pratice version 2.2 /2012, E2 and all other relevant building codes
Details of the supporting mechanisms are indicative only. Compliance of the supporting mechanisms is the responsibility of the designer. Construction detail can vary for wall cladding. The underlay is detailed as a single line for simplicity and is indicative only. Building paper type and method of installation should comply with underlay manufacturers recommendations and NZBC regulations.

INTERNAL CORNER BOX TYPE

MC770 COMMERCIAL HORIZONTAL CLADDING

Sheet 17 / 23 Reference CHMC770 Date 2014 Scale 1:2



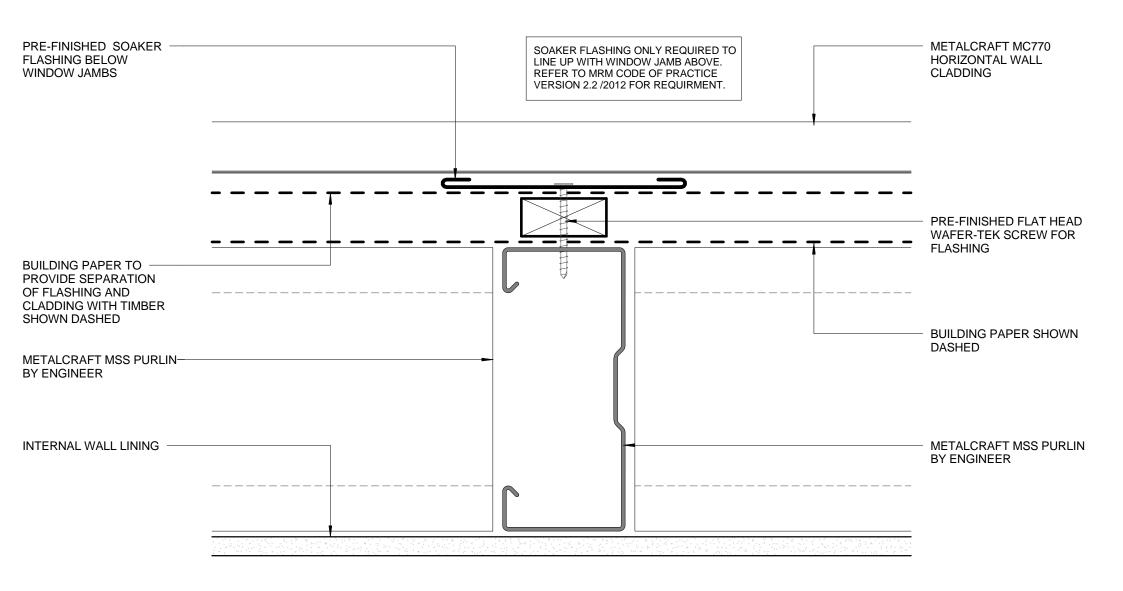


DISCLAIMER:
All details are to be used for indicative purposes only and the designer should consult both the MRM code of pratice version 2.2 /2012, E2 and all other relevant building codes
Details of the supporting mechanisms are indicative only. Compliance of the supporting mechanisms is the responsibility of the designer. Construction detail can vary for wall cladding. The underlay is detailed as a single line for simplicity and is indicative only. Building paper type and method of

EXTERNAL CORNER BOX TYPE

MC770 COMMERCIAL HORIZONTAL CLADDING

Sheet 18 / 23 Reference CHMC770 Date 2014 Scale 1:2



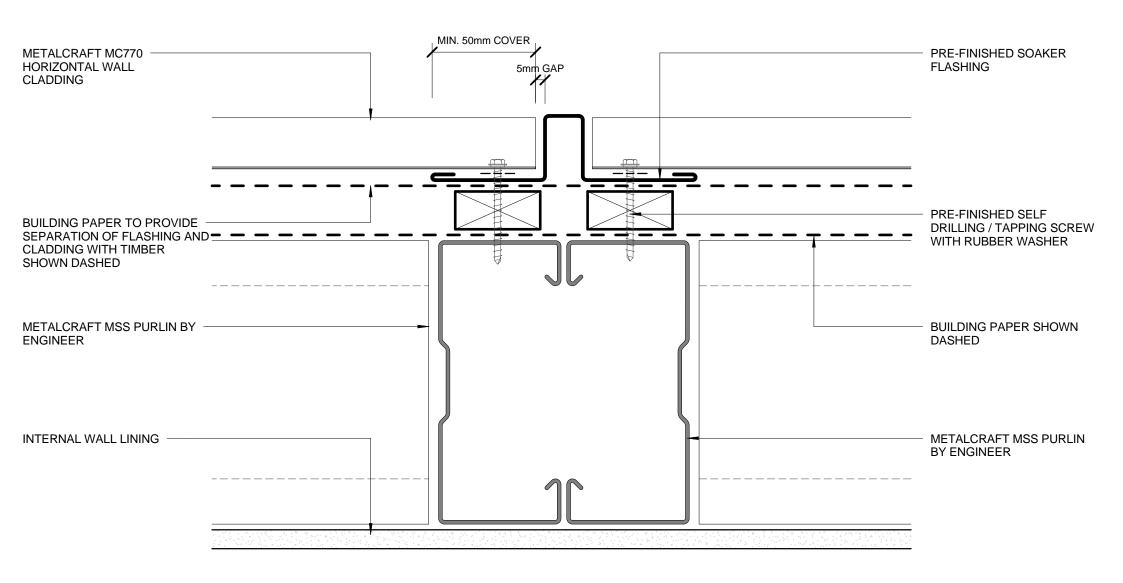


DISCLAIMER:
All details are to be used for indicative purposes only and the designer should consult both the MRM code of pratice version 2.2 /2012, E2 and all other relevant building codes
Details of the supporting mechanisms are indicative only. Compliance of the supporting mechanisms is the responsibility of the designer. Construction detail can vary for wall cladding. The underlay is detailed as a single line for simplicity and is indicative only. Building paper type and method of installation should comply with underlay manufacturers recommendations and NZBC regulations.

SOAKER FLASHING

MC770 **COMMERCIAL HORIZONTAL CLADDING**

Sheet 19 / 23 Reference CHMC770 Date 2014 Scale 1:2



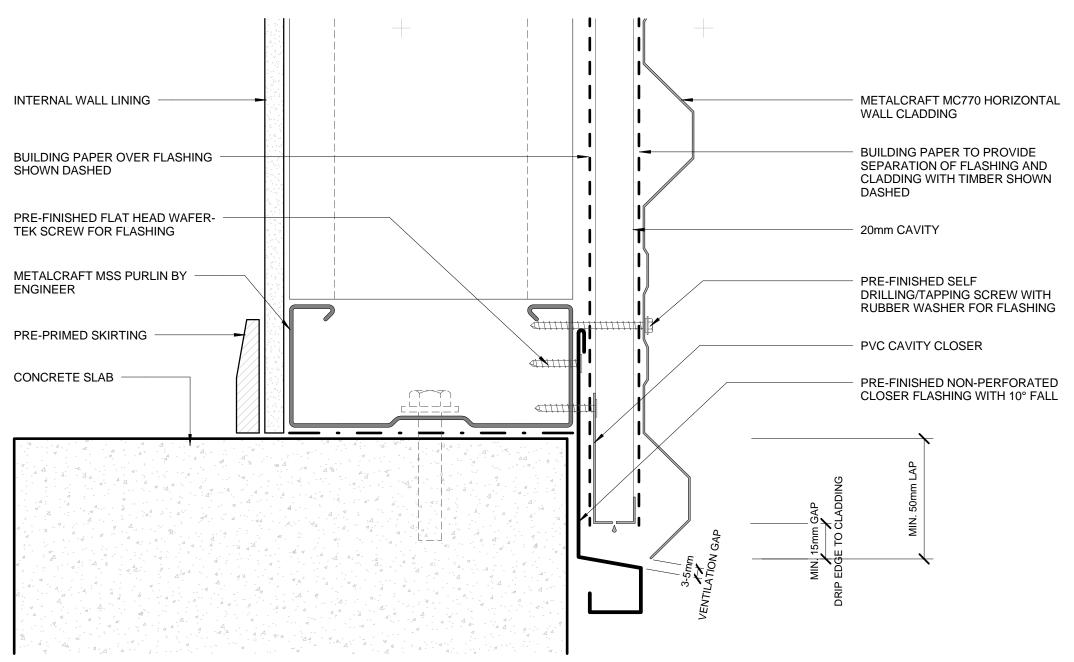


DISCLAIMER:
All details are to be used for indicative purposes only and the designer should consult both the MRM code of pratice version 2.2 /2012, E2 and all other relevant building codes
Details of the supporting mechanisms are indicative only. Compliance of the supporting mechanisms is the responsibility of the designer. Construction detail can vary for wall cladding. The underlay is detailed as a single line for simplicity and is indicative only. Building paper type and method of installation should comply with underlay manufacturers recommendations and NZBC regulations.

VERTICAL BUTT JOINT

MC770 **COMMERCIAL HORIZONTAL CLADDING**

Sheet **20 / 23** Reference CHMC770 Date 2014 Scale 1:2





DISCLAIMER:
All details are to be used for indicative purposes only and the designer should consult both the MRM code of pratice version 2.2 /2012, E2 and all other relevant building codes
Details of the supporting mechanisms are indicative only. Compliance of the supporting mechanisms is the responsibility of the designer. Construction detail can vary for wall cladding. The underlay is

detailed as a single line for simplicity and is indicative only. Building paper type and method of

installation should comply with underlay manufacturers recommendations and NZBC regulations.

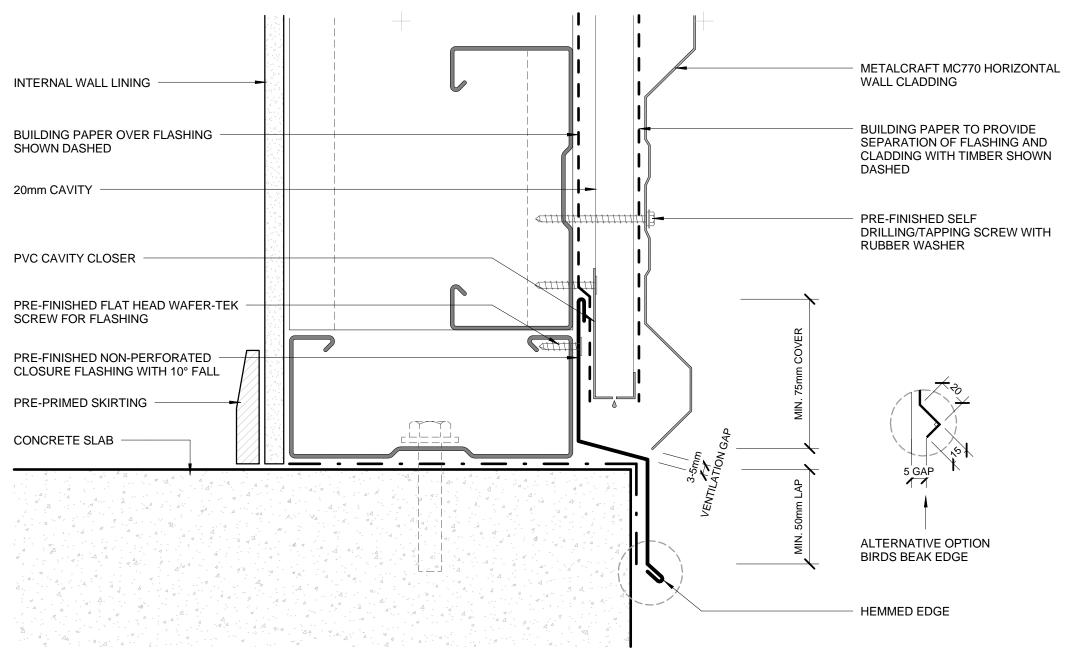
MC770

BOTTOM OF CLADDING (FLUSH)

COMMERCIAL HORIZONTAL CLADDING

Reference CHMC770 Date 2014 Scale 1:2

Sheet **21 / 23**



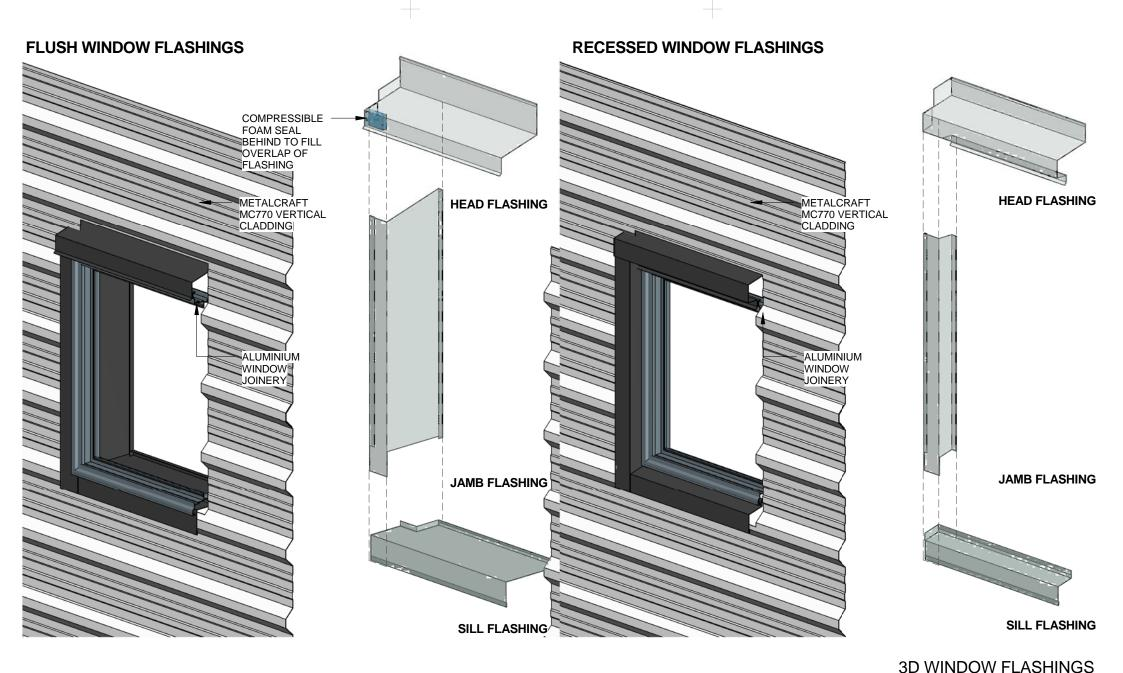


DISCLAIMER:
All details are to be used for indicative purposes only and the designer should consult both the MRM code of pratice version 2.2 /2012, E2 and all other relevant building codes
Details of the supporting mechanisms are indicative only. Compliance of the supporting mechanisms is the responsibility of the designer. Construction detail can vary for wall cladding. The underlay is detailed as a single line for simplicity and is indicative only. Building paper type and method of installation should comply with underlay manufacturers recommendations and NZBC regulations.

BOTTOM OF CLADDING (RECESSED)

MC770 **COMMERCIAL HORIZONTAL CLADDING**

Reference CHMC770 Date 2014 Scale 1:2 Sheet **22 / 23**





DISCLAIMER:
All details are to be used for indicative purposes only and the designer should consult both the MRM code of pratice version 2.2 /2012, E2 and all other relevant building codes
Details of the supporting mechanisms are indicative only. Compliance of the supporting mechanisms is the responsibility of the designer. Construction detail can vary for wall cladding. The underlay is detailed as a single line for simplicity and is indicative only. Building paper type and method of installation should comply with underlay manufacturers recommendations and NZBC regulations.

MC770

COMMERCIAL HORIZONTAL CLADDING

Reference CHMC770 Date 2014 Sheet **23 / 23**