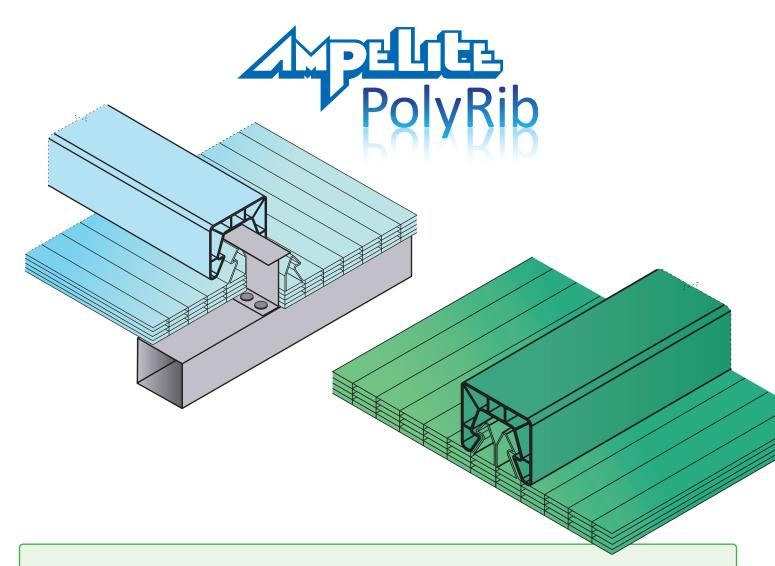
Installation Guide





Liability clause: all the indications and technical consultancy provided is given in good faith and according to the best available knowledge; however, as we have no control over our own materials' use by others, all responsibility is declined for their applications. The indications do not exonerate the purchaser from caring out his own checks in order to determine the compliance of the materials with his own requirements and with current applicable standards. Ampelite Australia Pty Ltd reserves the right to make modifications without prior notice to its own products and the contents of the documentation.



VIC & TAS	Tel 03 8710 9110	Fax 03 9794 0710	NSW & ACT	Tel 02 9625 7200	Fax 02 9625 7211
QLD	Tel 07 3382 8300	Fax 07 3200 8703	Nth QLD	Tel 07 4774 5007	Fax 07 4774 7898
SA & NT	Tel 08 8260 7391	Fax 08 8260 7397	WA	Tel 08 9302 6833	Fax 08 9302 6855
NZ	Tel 09 634 5366	Fax 09 622 2060		www.ampelite.co.nz	



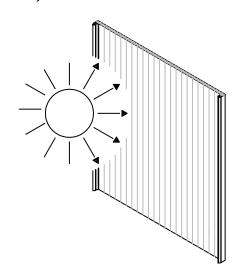


BEFORE STARTING:

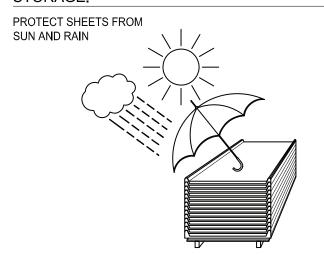
Ampelite PolyRib
Installation Guide
September 2014

PROTECT SIDE:

AMPELITE POlyRib IS UV PROTECTED ON BOTH SIDES



STORAGE:

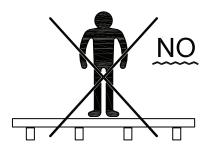


SAFETY:

IT IS FORBIDDEN TO WALK ON AMPELITE POLYCARBONATE SHEETS

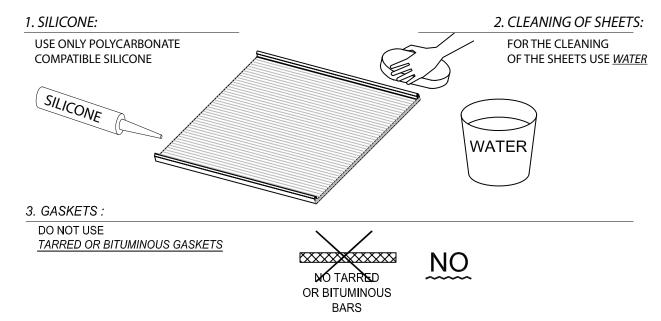
DO NOT WALK ON SHEETS BEFORE AND AFTER THE INSTALLATION

DURING THE INSTALLATION USE ALL SAFETY DEVICES PROVIDED BY LAWS IN FORCE



CARE OF THE PRODUCT:

POLYCARBONATE SUFFERS THE CHEMICAL AGGRESSION OF CERTAIN PRODUCTS SO:



ACCESSORIES



AMPELITE PolyRib SHEET



FASTENING CLAMP IN STAINLESS STEEL



POLYCARBONATE CLOSING CAP



POLYCARBONATE JOINING STRIP



POLYCARBONATE EDGE CLOSURE



POLYCARBONATE END STRIP



TOP & BOTTOM CLOSING CHANNEL IN ANODISED ALUMINIUM



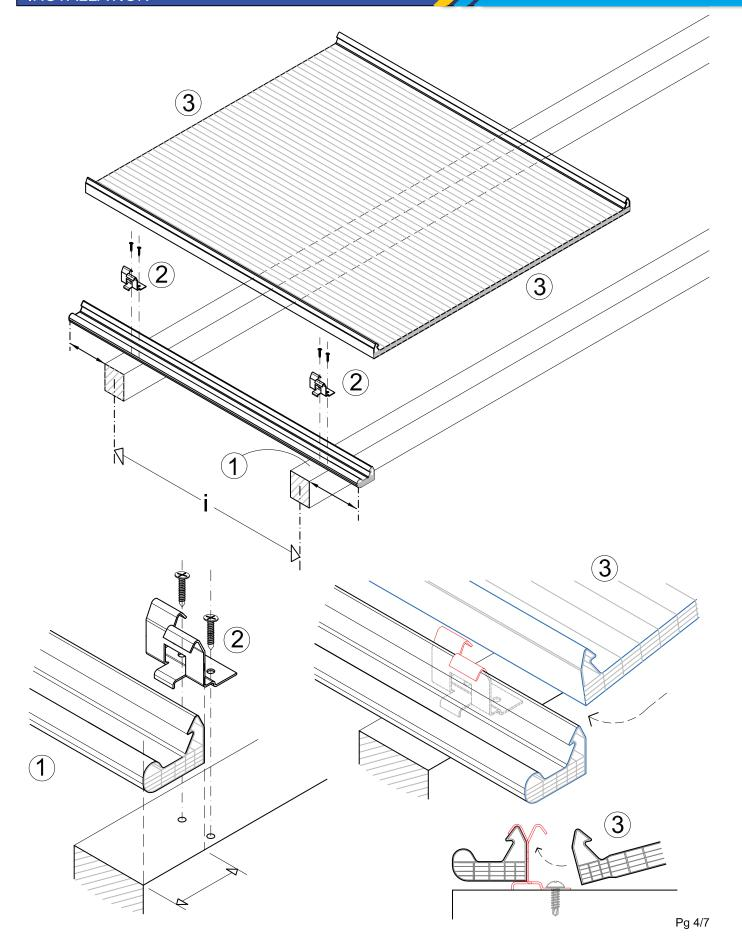
BREATHER TAPE



SEALING TAPE

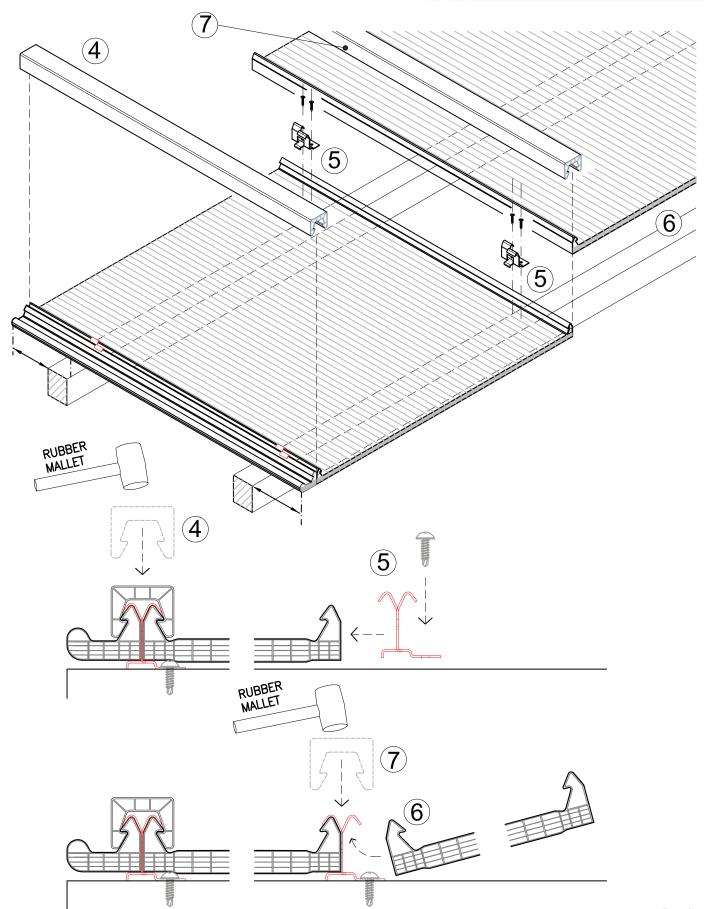


Ampelite PolyRib Installation Guide September 2014



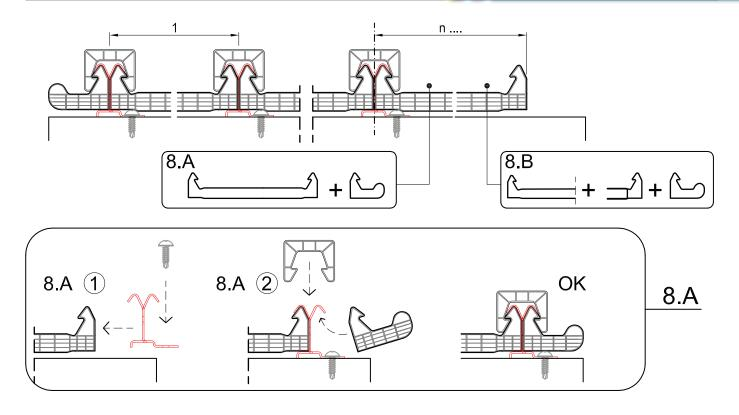


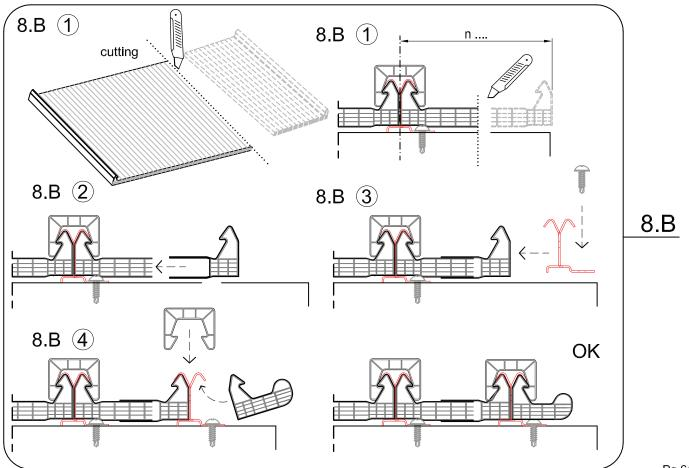














Ampelite PolyRib
Installation Guide
September 2014

