ThermoSpan EPS

DETAIL LIST

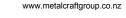
00 / 25

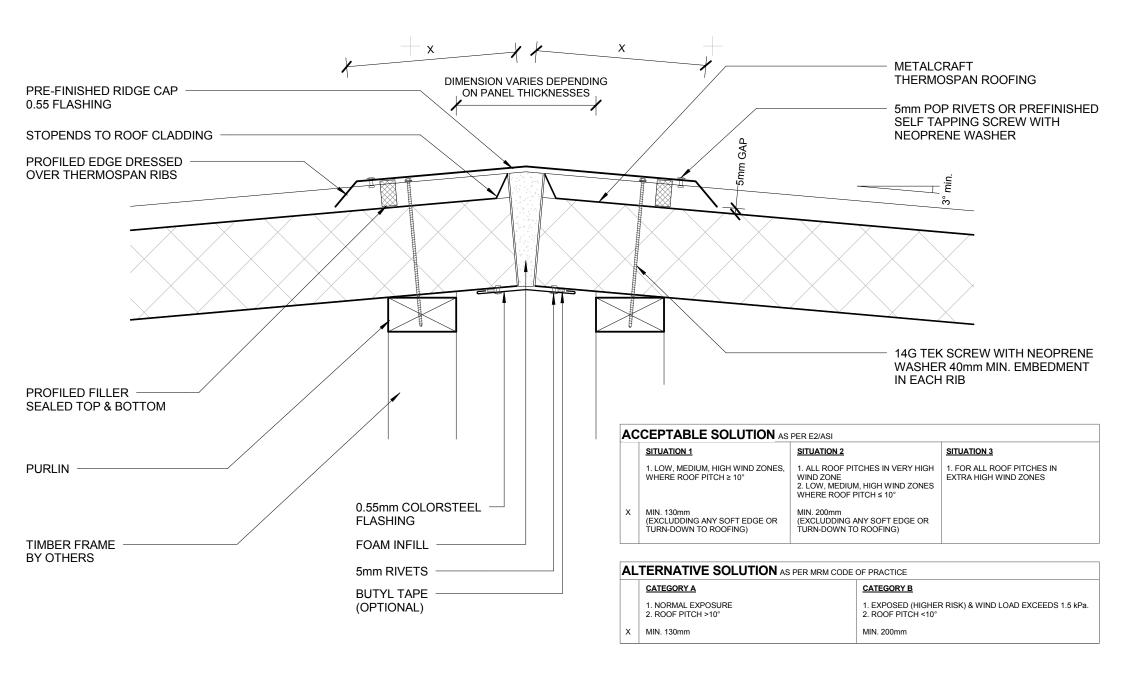
RESIDENTIAL ROOFING

01 / 25	ROOF RIDGE
02 / 25	ROOF RIDGE 2
03 / 25	SAWTOOTH RIDGE
04 / 25	SAWTOOTH EAVE
05 / 25	SAW TOOTH SOFFIT DETAIL
06 / 25	ROOF VALLEY
07 / 25	BARGE WITH PROFILED CLADDING
08 / 25	GUTTER DETAIL
09 / 25	CANTILEVER BARGE CAPPING DETAIL
10 / 25	PARAPET WITH TRANSVERSE APRON
11 / 25	TRANSVERSE APRON
12 / 25	PARALLEL APRON
13 / 25	MAX. 85mm DIAMETER PIPE PENETRATION
14 / 25	OVER 85mm DIAMETER PIPE PENETRATION
15 / 25	RESIDENTIAL STEP DETAIL
15A / 25	EXPANSION STEP DETAIL
16 / 25	CHIMNEY PENETRATION DETAIL
17 / 25	FASCIA AND BARGE FLASHING DIMENSIONS
18 / 25	3D RIDGE TO BARGE JUCTION
19 / 25	3D DUTCH GABLE
20 / 25	3D APRON
21 / 25	3D OVER 85mm DIAMETER PIPE PENETRATION
22 / 25	3D CHIMNEY PENETRATION
23 / 25	3D RIDGE/BARGE FLASHINGS
24 / 25	3D DUTCH GABLE FLASHINGS
25 / 25	PANEL PROFILE AND SIZE

COVER SHEET









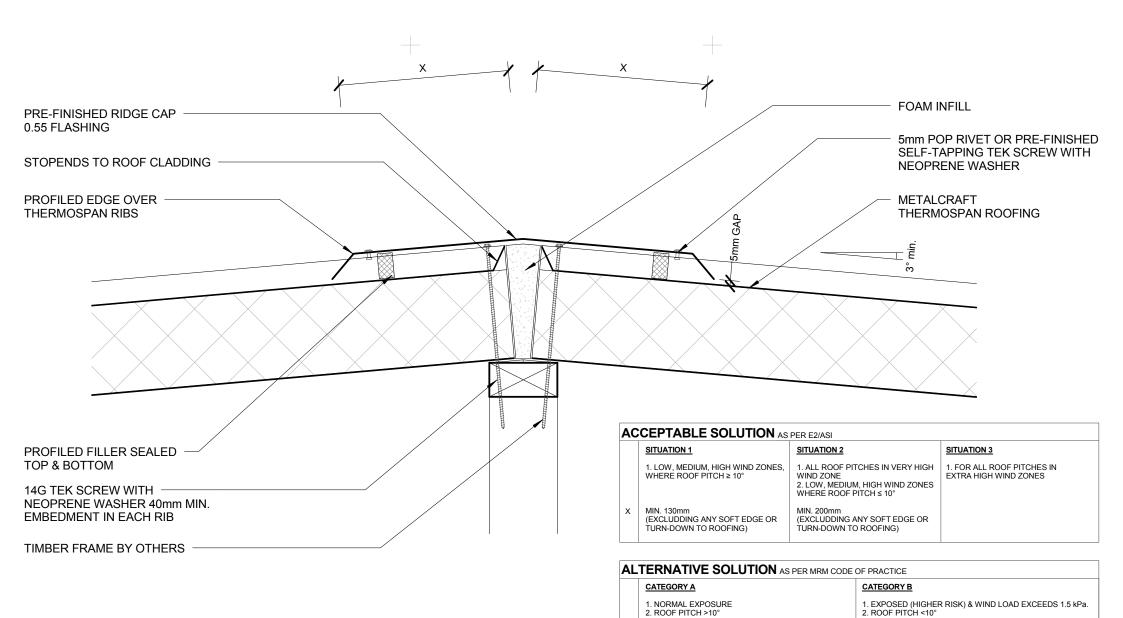
DISCLAIMER:
All details are to be used for indicative purposes only and the designer should consult both the MRM code of practice version 2.2 /2012, E2 and all other relevant building codes

Details of the supporting mechanisms are indicative only. Compliance of the supporting mechanisms is the responsibility of the designer.

ThermoSpan Residental

ROOF RIDGE RESIDENTIAL ROOFING

01 / 25 Date 30.08.2016 Reference RRTS Scale 1:5



Metalcra [*]	
Insulated Panel Syste	ms
iniculated i diloi cyclo	

DISCLAIMER:

All details are to be used for indicative purposes only and the designer should consult both the MRM code of practice version 2.2 /2012, E2 and all other relevant building codes

Details of the supporting mechanisms are indicative only. Compliance of the supporting mechanisms is the responsibility of the designer.

ThermoSpan Residental

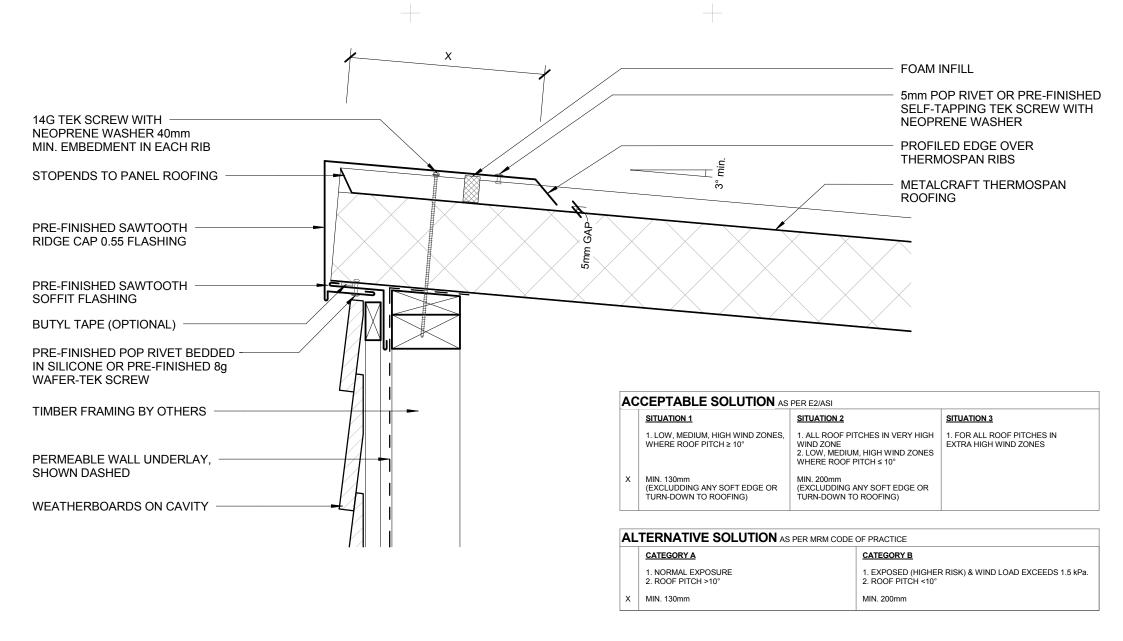
MIN. 130mm

ROOF RIDGE 2

RESIDENTIAL ROOFING

Reference RRTS Date 30.08.2016 Scale 1:5 Sheet **02 / 25**

MIN. 200mm





DISCLAIMER:

All details are to be used for indicative purposes only and the designer should consult both the MRM code of practice version 2.2 /2012, E2 and all other relevant building codes

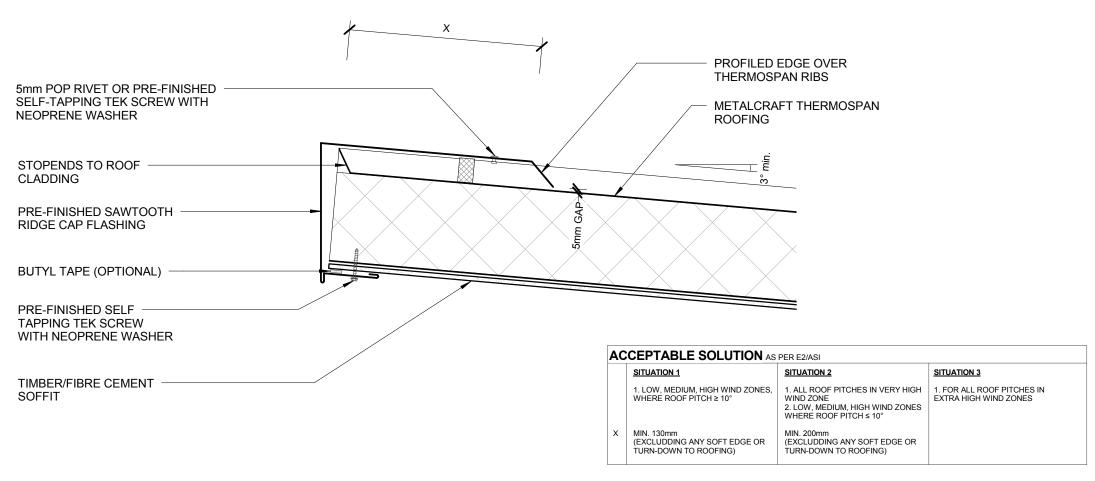
Details of the supporting mechanisms are indicative only. Compliance of the supporting mechanisms is the responsibility of the designer.

ThermoSpan Residental

SAWTOOTH RIDGE

Reference RRTS Date 30.08.2016 Scale 1:5 Sheet 03 / 25

RESIDENTIAL ROOFING



AL	ALTERNATIVE SOLUTION AS PER MRM CODE OF PRACTICE				
	CATEGORY A	CATEGORY B			
	1. NORMAL EXPOSURE 2. ROOF PITCH >10°	1. EXPOSED (HIGHER RISK) & WIND LOAD EXCEEDS 1.5 kPa. 2. ROOF PITCH <10°			
x	MIN. 130mm	MIN. 200mm			

SAWTOOTH EAVE

Metalcraft Insulated Panel Systems

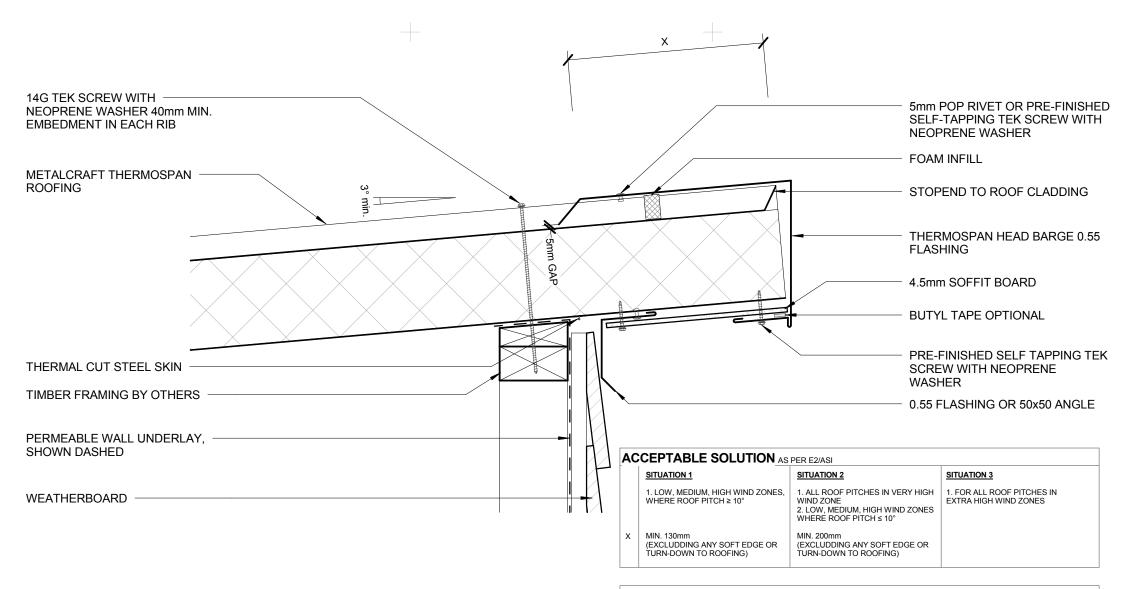
DISCLAIMER:
All details are to be used for indicative purposes only and the designer should consult both the MRM code of practice version 2.2 /2012, E2 and all other relevant building codes

Details of the supporting mechanisms are indicative only. Compliance of the supporting mechanisms is the responsibility of the designer.

ThermoSpan Residental

RESIDENTIAL ROOFING

04 / 25 Date 30.08.2016 Reference RRTS Scale 1:5



ALTER	NATIVE SO	LUTION AS PER MRM CODE OF PRACTICE

	CATEGORY A	CATEGORY B
	1. NORMAL EXPOSURE 2. ROOF PITCH >10°	1. EXPOSED (HIGHER RISK) & WIND LOAD EXCEEDS 1.5 kPa. 2. ROOF PITCH <10°
х	MIN. 130mm	MIN. 200mm

SAW TOOTH SOFFIT DETAIL

ThermoSpan Residental

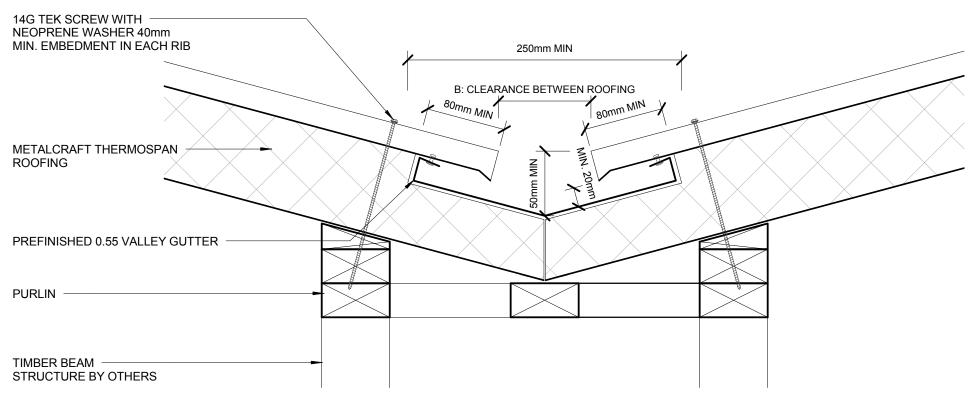
RESIDENTIAL ROOFING

Metalcraft Insulated Panel Systems

DISCLAIMER:
All details are to be used for indicative purposes only and the designer should consult both the MRM code of practice version 2.2 /2012, E2 and all other relevant building codes

Details of the supporting mechanisms are indicative only. Compliance of the supporting mechanisms is the responsibility of the designer.

05 / 25 Date 30.08.2016 Reference RRTS Scale 1:5



A	ACCEPTABLE SOLUTION AS PER E2/ASI			
	SITUATION 1	SITUATION 2		
	MAX. CATCHMENT 25m² MIN. ROOF PITCH 8°	MAX. CATCHMENT 16m ² MIN. ROOF PITCH 12.5°		
Α	MIN. 250mm	160mm - 249mm		
В	MIN. 50mm	MIN. 40mm		
С	MIN. 80mm	MIN. 60mm		

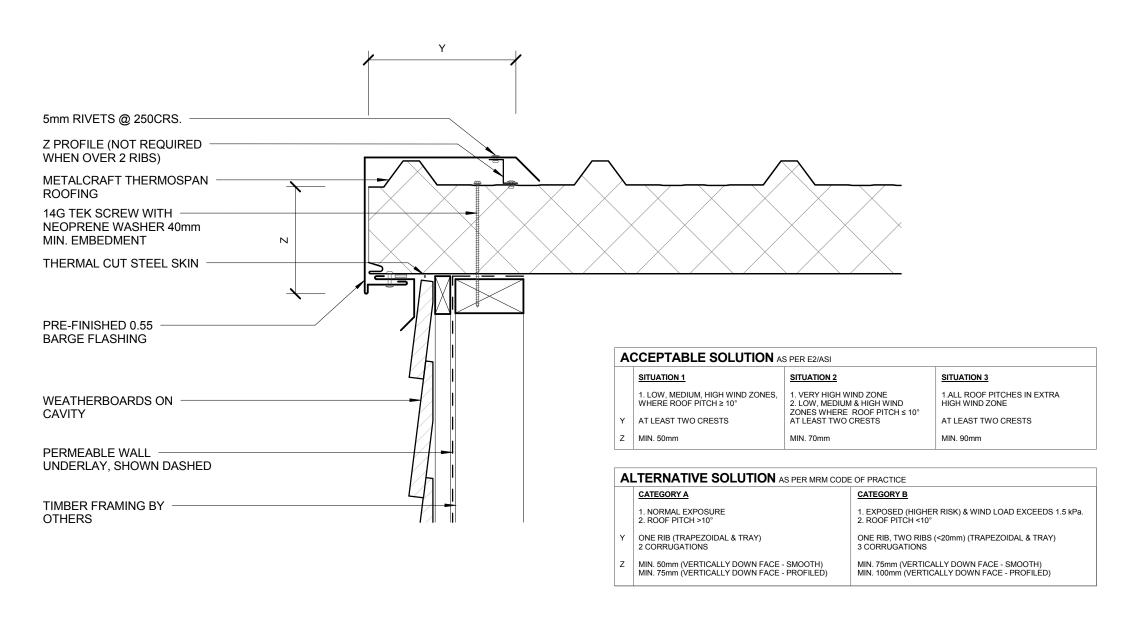


ThermoSpan Residental

ROOF VALLEY RESIDENTIAL ROOFING

Date 30.08.2016 ScaleAs indicated Reference RRTS

06 / 25



Metalcraft Insulated Panel Systems

DISCLAIMER:

All details are to be used for indicative purposes only and the designer should consult both the MRM code of practice version 2.2 /2012, E2 and all other relevant building codes

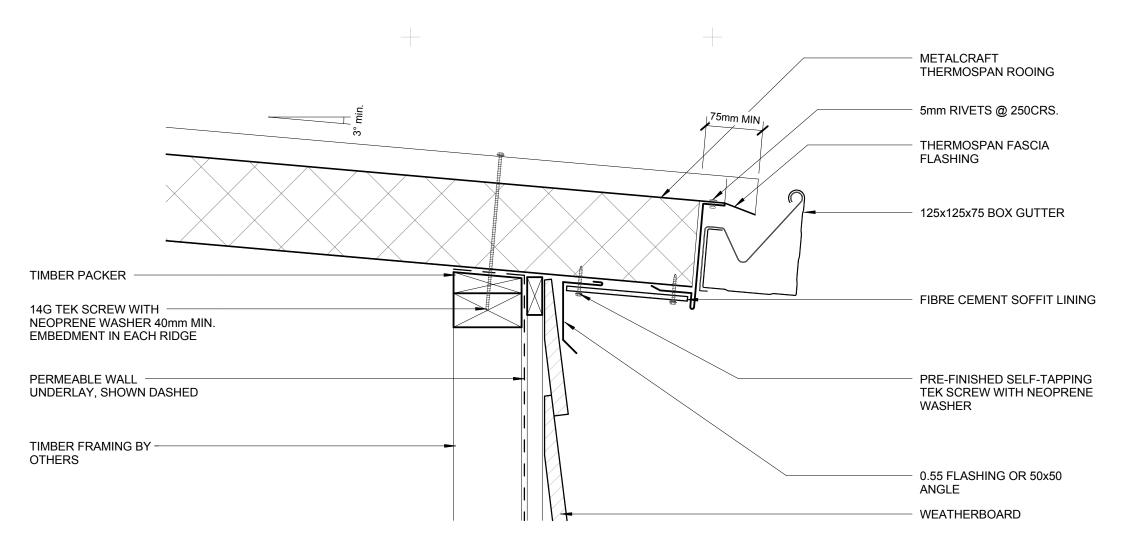
Details of the supporting mechanisms are indicative only. Compliance of the supporting mechanisms is the responsibility of the designer.

BARGE WITH PROFILED CLADDING

ThermoSpan Residental

RESIDENTIAL ROOFING

Reference RRTS Date 30.08.2016 Scale 1:5 Sheet **07 / 25**

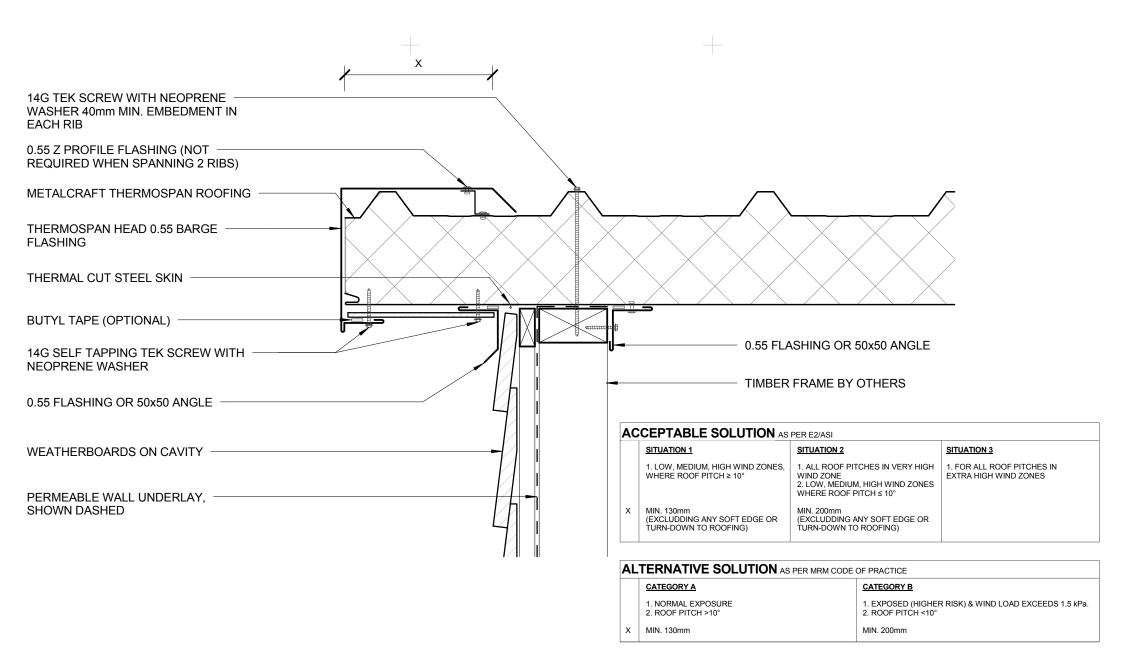




ThermoSpan Residental

GUTTER DETAIL RESIDENTIAL ROOFING

08 / 25 Date 30.08.2016 Scale 1 : 5 Reference RRTS



- BUILDING PAPER IS THE COMMON GENERIC NAME FOR PERMEABLE ROOF AND WALL UNDERLAYS. PLEASE REFER TO NZBC E2/AS1 AND MRM CODE OF PRACTICE VERSION 2.2 /2012.



DISCLAIMER:

All details are to be used for indicative purposes only and the designer should consult both the MRM code of practice version 2.2 /2012, E2 and all other relevant building codes

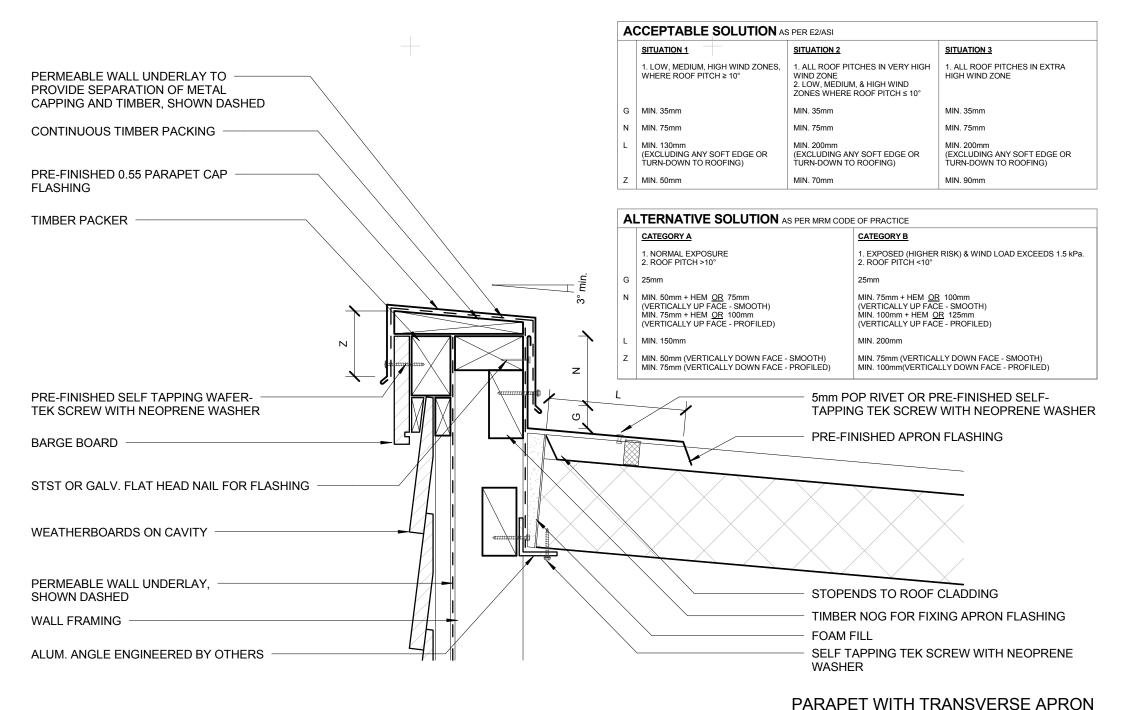
Details of the supporting mechanisms are indicative only. Compliance of the supporting mechanisms is the responsibility of the designer.

CANTILEVER BARGE CAPPING DETAIL

ThermoSpan Residental

RESIDENTIAL ROOFING

Reference RRTS Date 30.08.2016 Scale 1:5 Sheet 09 / 25





DISCLAIMER:

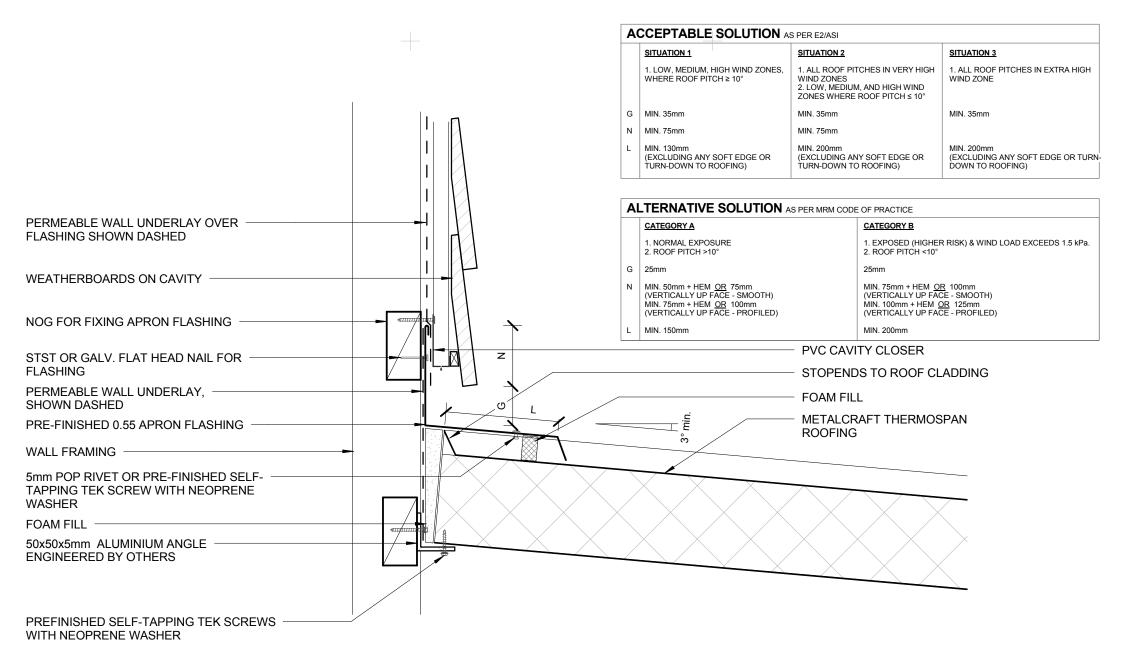
All details are to be used for indicative purposes only and the designer should consult both the MRM code of practice version 2.2 /2012, E2 and all other relevant building codes

Details of the supporting mechanisms are indicative only. Compliance of the supporting mechanisms is the responsibility of the designer.

ThermoSpan Residental

RESIDENTIAL ROOFING

Reference RRTS Date 30.08.2016 Scale 1:5 Sheet 10 / 25





All details are to be used for indicative purposes only and the designer should consult both the MRM code of practice version 2.2 /2012, E2 and all other relevant building codes

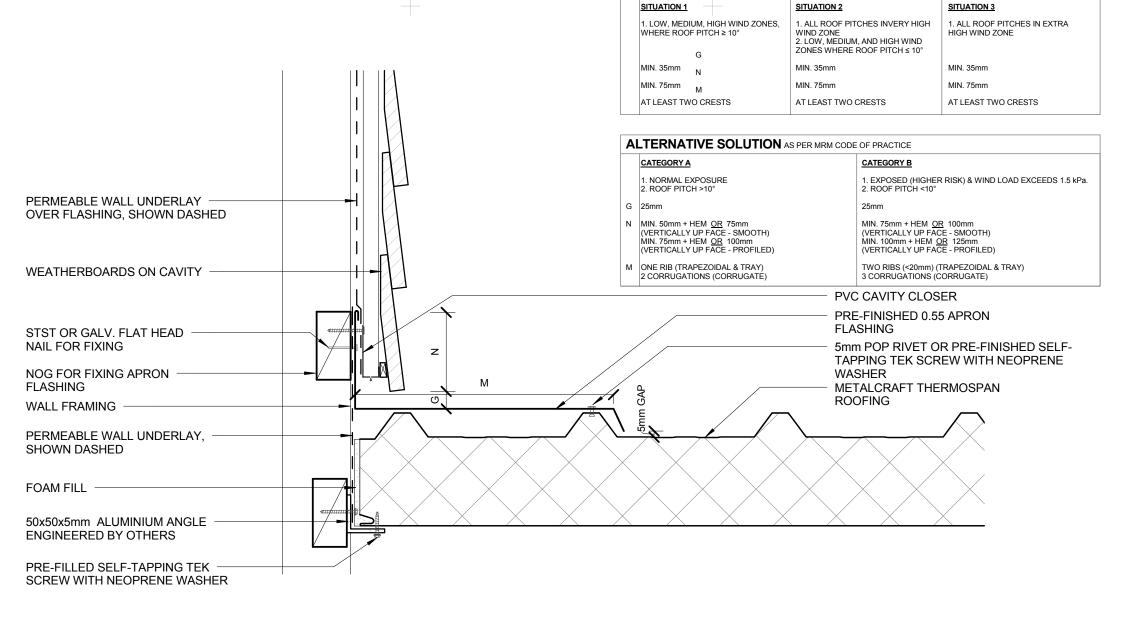
Details of the supporting mechanisms are indicative only. Compliance of the supporting mechanisms is the responsibility of the designer.

ThermoSpan Residental

TRANSVERSE APRON

RESIDENTIAL ROOFING

Reference RRTS Date 30.08.2016 Scale 1:5 11 / 25





All details are to be used for indicative purposes only and the designer should consult both the MRM code of practice version 2.2 /2012, E2 and all other relevant building codes

Details of the supporting mechanisms are indicative only. Compliance of the supporting mechanisms is the responsibility of the designer.

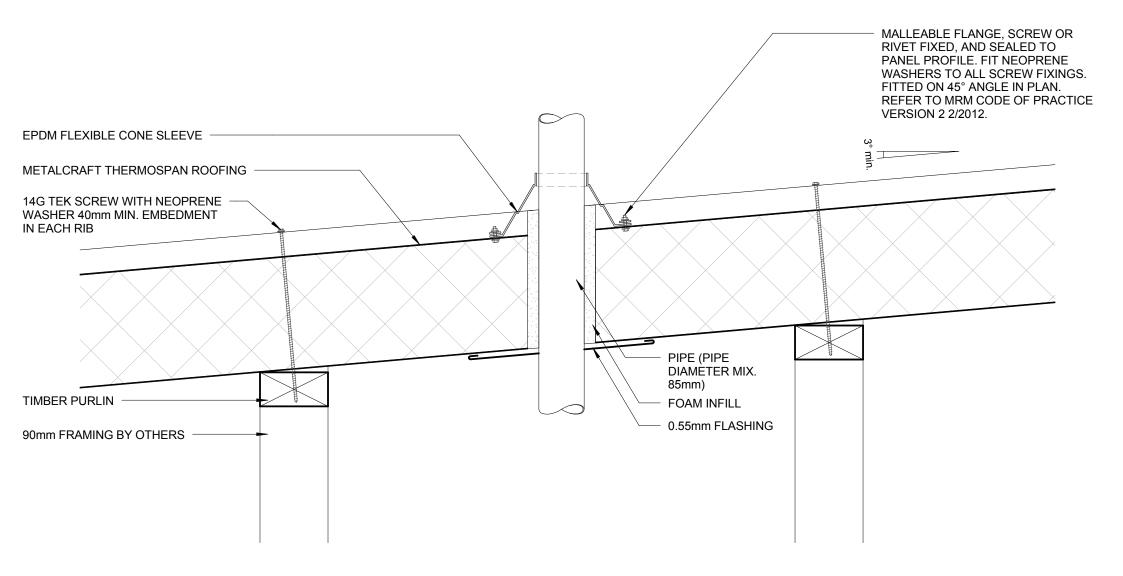
ThermoSpan Residental

ACCEPTABLE SOLUTION AS PER E2/ASI

PARALLEL APRON

RESIDENTIAL ROOFING

12 / 25 Reference RRTS Date 30.08.2016 Scale 1:5



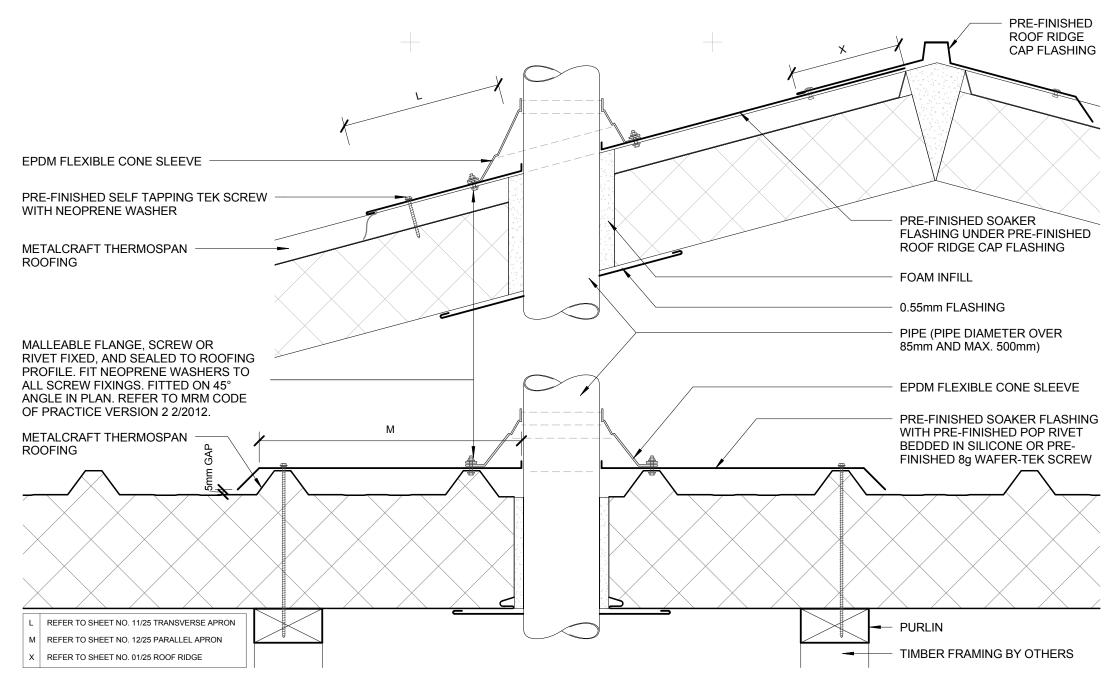


MAX. 85mm DIAMETER PIPE PENETRATION

ThermoSpan Residental

RESIDENTIAL ROOFING

13 / 25 Date 30.08.2016 Scale 1 : 5 Reference RRTS





DISCLAIMER:
All details are to be used for indicative purposes only and the designer should consult both the MRM code of practice version 2.2 /2012, E2 and all other relevant building codes

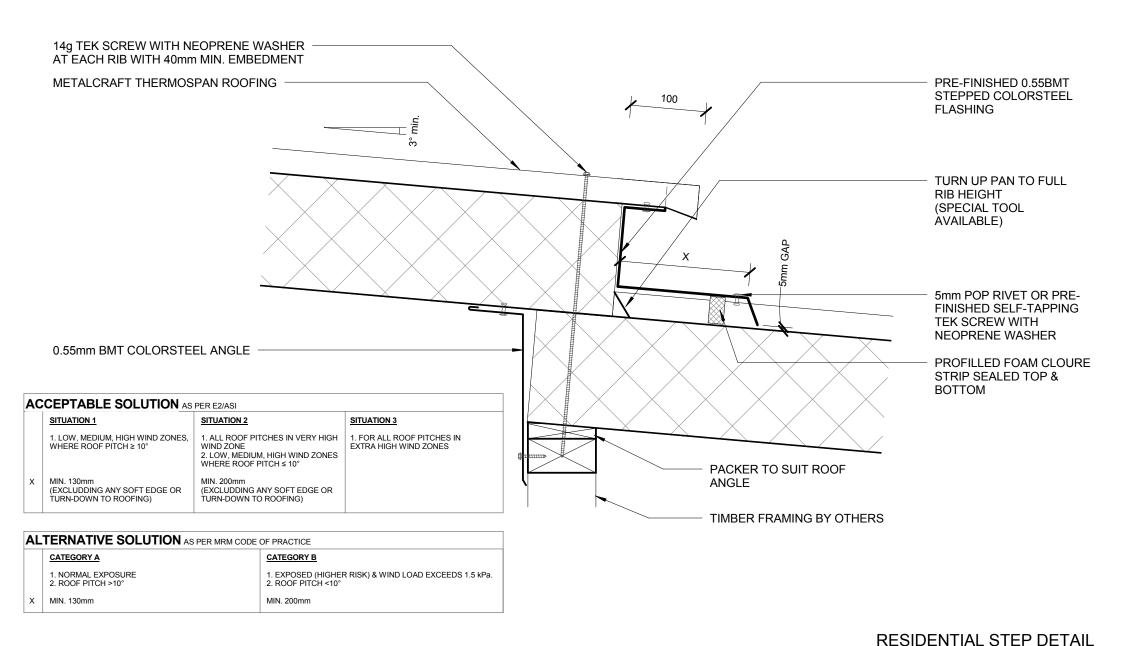
Details of the supporting mechanisms are indicative only. Compliance of the supporting mechanisms is the

OVER 85mm DIAMETER PIPE PENETRATION

ThermoSpan Residental

RESIDENTIAL ROOFING

14 / 25 Date 30.08.2016 Reference RRTS Scale 1:5





DISCLAIMER:

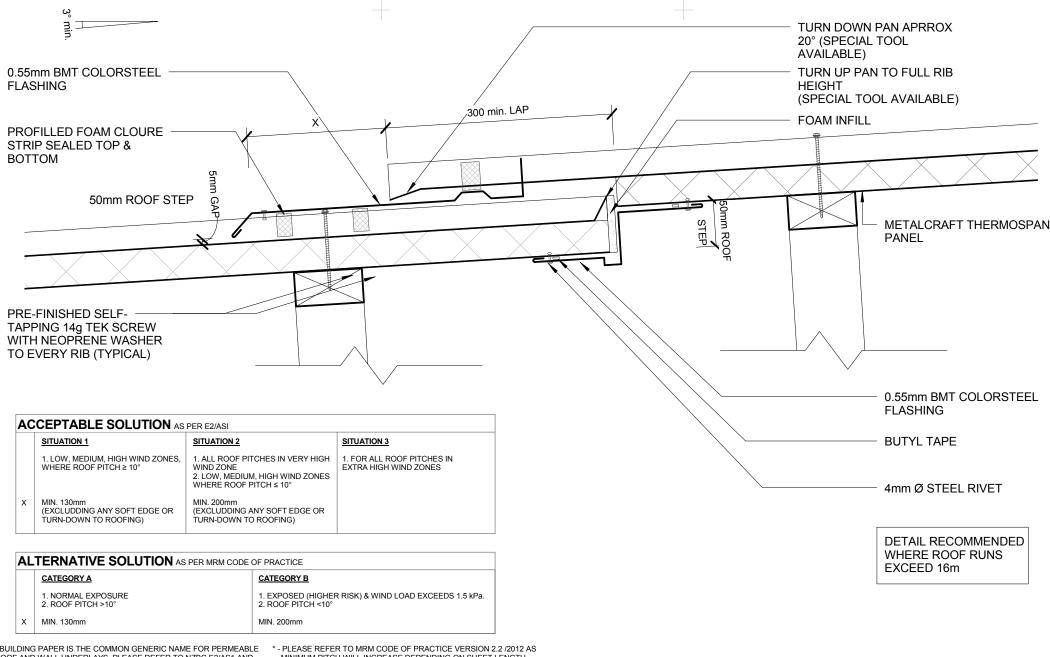
All details are to be used for indicative purposes only and the designer should consult both the MRM code of practice version 2.2 /2012, E2 and all other relevant building codes

Details of the supporting mechanisms are indicative only. Compliance of the supporting mechanisms is the responsibility of the designer.

ThermoSpan Residental

RESIDENTIAL ROOFING

Reference RRTS Date 30.08.2016 Scale 1:5 Sheet 15 / 25



- BUILDING PAPER IS THE COMMON GENERIC NAME FOR PERMEABLE ROOF AND WALL UNDERLAYS. PLEASE REFER TO NZBC E2/AS1 AND MRM CODE OF PRACTICE VERSION 2.2 /2012.

MINIMUM PITCH WILL INCREASE DEPENDING ON SHEET LENGTH.



DISCLAIMER:

All details are to be used for indicative purposes only and the designer should consult both the MRM code of practice version 2.2 /2012, E2 and all other relevant building codes

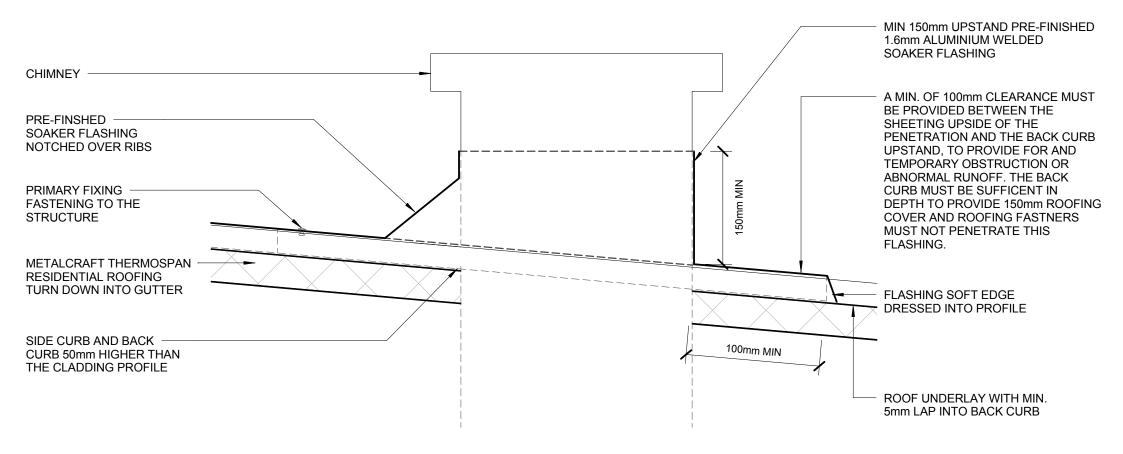
Details of the supporting mechanisms are indicative only. Compliance of the supporting mechanisms is the responsibility of the designer.

EXPANSION STEP DETAIL

ThermoSpan Residental

RESIDENTIAL ROOFING

Sheet 15A / 25 Reference RRTS Date 30.08.2016 Scale 1:5



- BUILDING PAPER IS THE COMMON GENERIC NAME FOR PERMEABLE ROOF AND WALL UNDERLAYS. PLEASE REFER TO NZBC E2/AS1 AND MRM CODE OF PRACTICE VERSION 2.2 (2012. * - PLEASE REFER TO MRM CODE OF PRACTICE VERSION 2.2 /2012 AS MINIMUM PITCH WILL INCREASE DEPENDING ON SHEET LENGTH.

DISCLAIMER:

All details are to be used for indicative purposes only and the designer should consult both the MRM code of practice version 2.2 //2012, E2 and all other relevant building codes

Details of the supporting mechanisms are indicative only. Compliance of the supporting mechanisms is the responsibility of the designer.

CHIMNEY PENETRATION DETAIL

ThermoSpan Residental

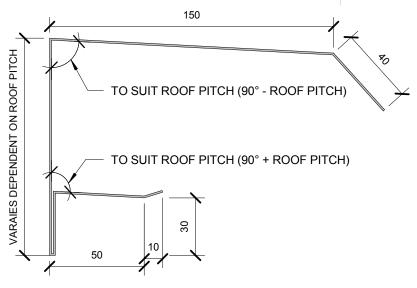
RESIDENTIAL ROOFING

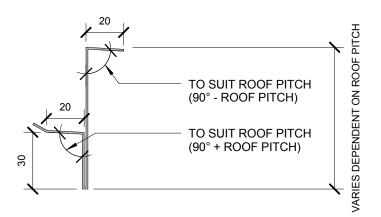
Reference RRTS Date 30.08.2016 Scale 1:5 Sheet 16 / 25

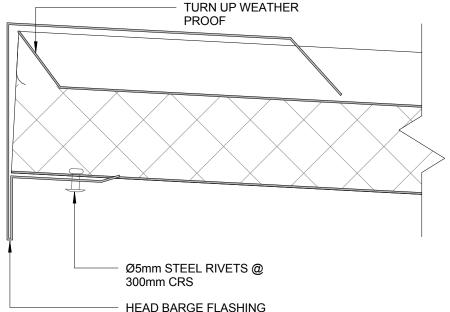


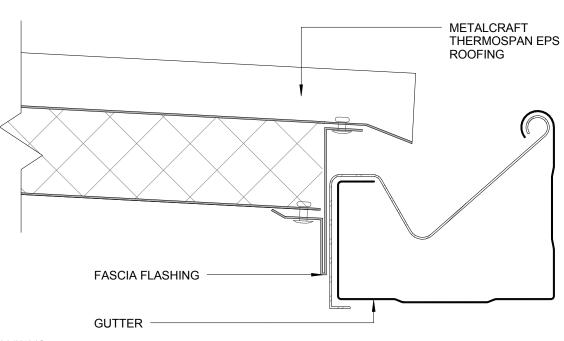


THERMOSPAN FASCIA FLASHING









- BUILDING PAPER IS THE COMMON GENERIC NAME FOR PERMEABLE ROOF AND WALL UNDERLAYS. PLEASE REFER TO NZBC E2/AS1 AND MRM CODE OF PRACTICE VERSION 2.2 /2012.

Insulated Panel Systems

* - PLEASE REFER TO MRM CODE OF PRACTICE VERSION 2.2 /2012 AS MINIMUM PITCH WILL INCREASE DEPENDING ON SHEET LENGTH.

DISCLAIMER:
All details are to be used for indicative purposes only and the designer should consult both the MRM code of practice version 2.2 /2012, E2 and all other relevant building codes

Details of the supporting mechanisms are indicative only. Compliance of the supporting mechanisms is the responsibility of the designer.

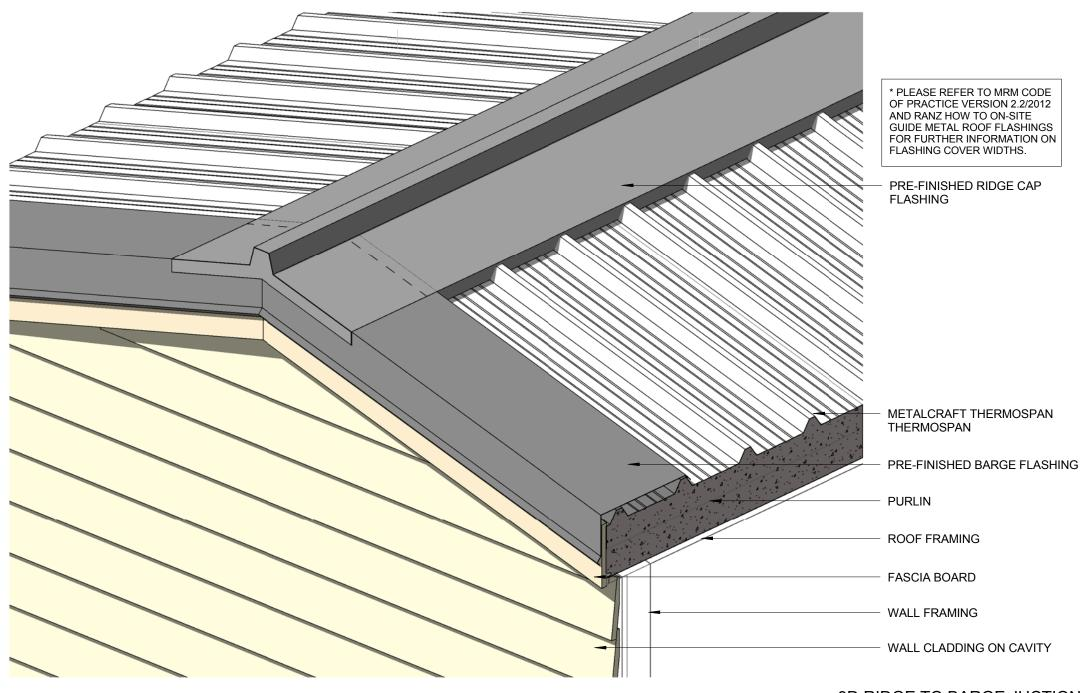
FASCIA AND BARGE FLASHING DIMENSIONS

ThermoSpan Residental

RESIDENTIAL ROOFING

Reference RRTS Date 30.08.2016 Scale 1:2

17 / 25





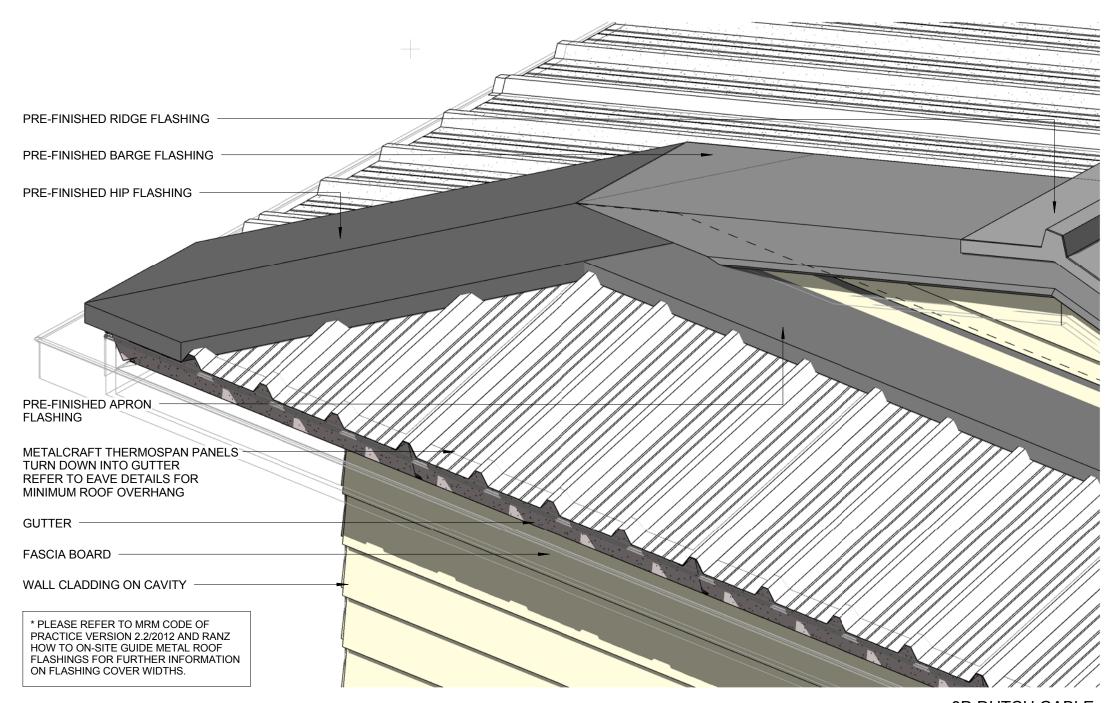
3D RIDGE TO BARGE JUCTION

ThermoSpan Residental

RESIDENTIAL ROOFING

Reference RRTS Date 30.08.2016 Scale

18 / 25



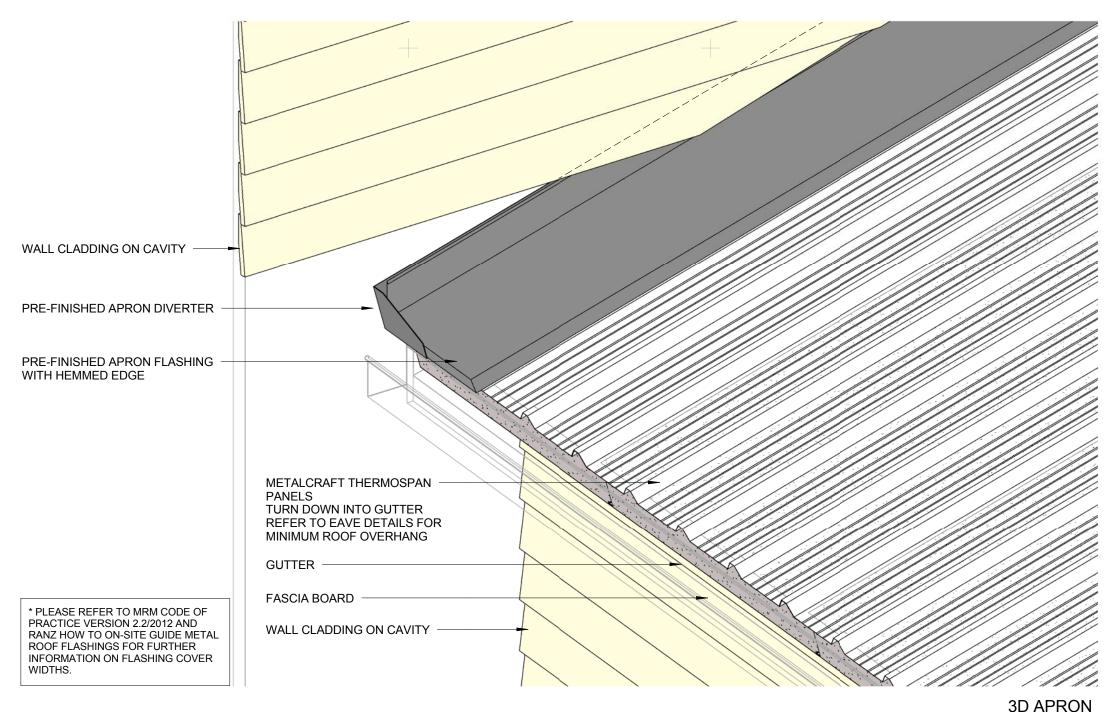


ThermoSpan Residental

3D DUTCH GABLE

RESIDENTIAL ROOFING

19 / 25 Date 30.08.2016 Reference RRTS

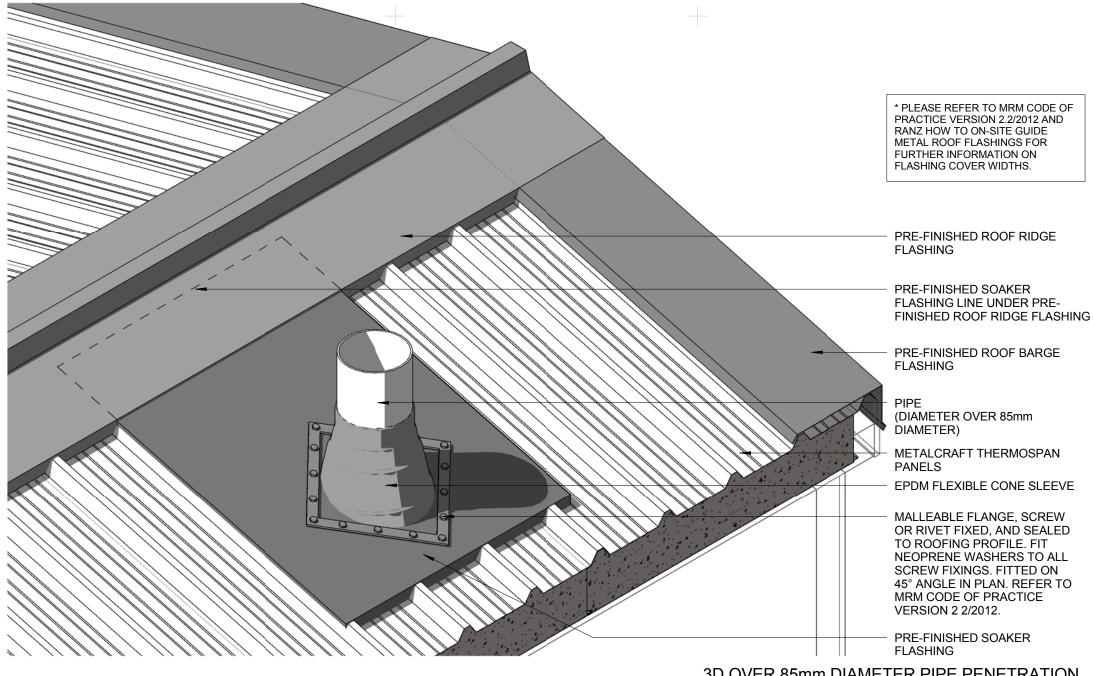




ThermoSpan Residental

RESIDENTIAL ROOFING

20 / 25 Date 30.08.2016 Reference RRTS



Metalcraft Insulated Panel Systems

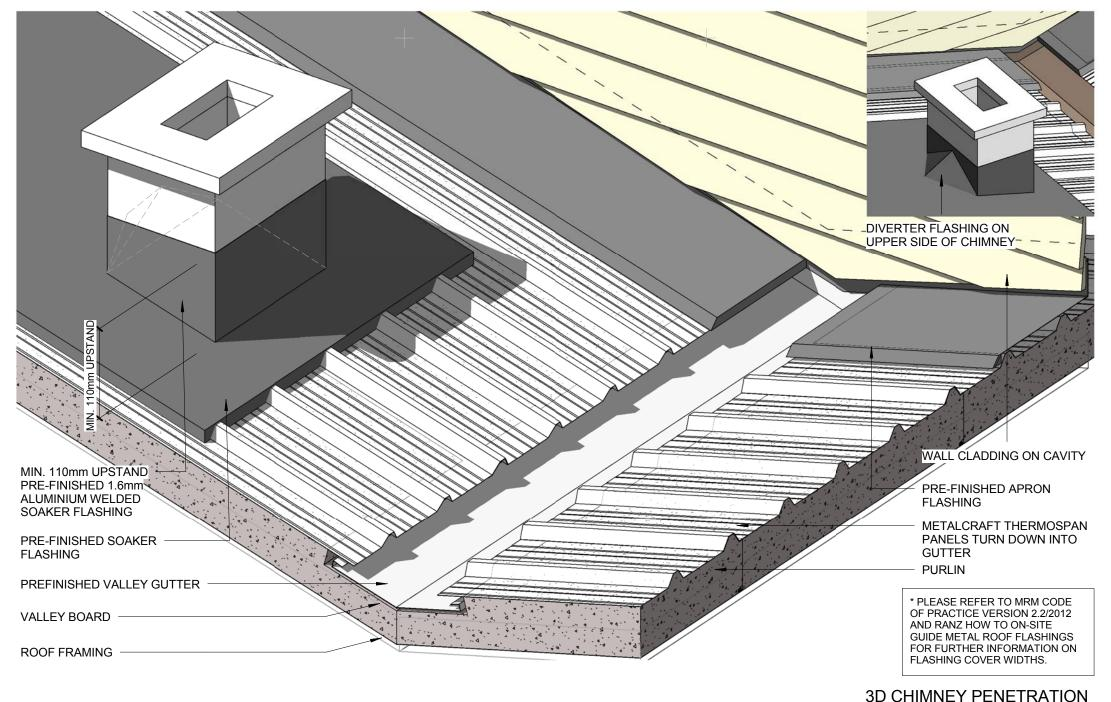
DISCLAIMER:
All details are to be used for indicative purposes only and the designer should consult both the MRM code of practice version 2.2 /2012, E2 and all other relevant building codes
Details of the supporting mechanisms are indicative only. Compliance of the supporting mechanisms is the responsibility of the designer.

3D OVER 85mm DIAMETER PIPE PENETRATION

ThermoSpan Residental

RESIDENTIAL ROOFING

Sheet 21 / 25 Date 30.08.2016 Reference RRTS Scale

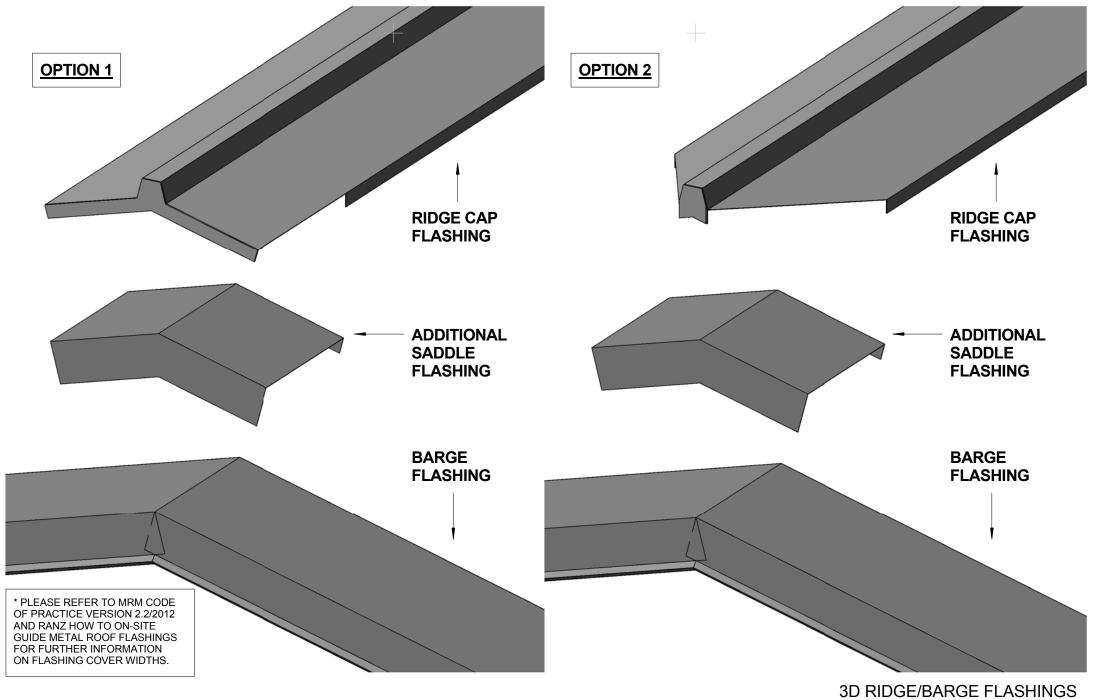




ThermoSpan Residental

RESIDENTIAL ROOFING

22 / 25 Date 30.08.2016 Reference RRTS Scale



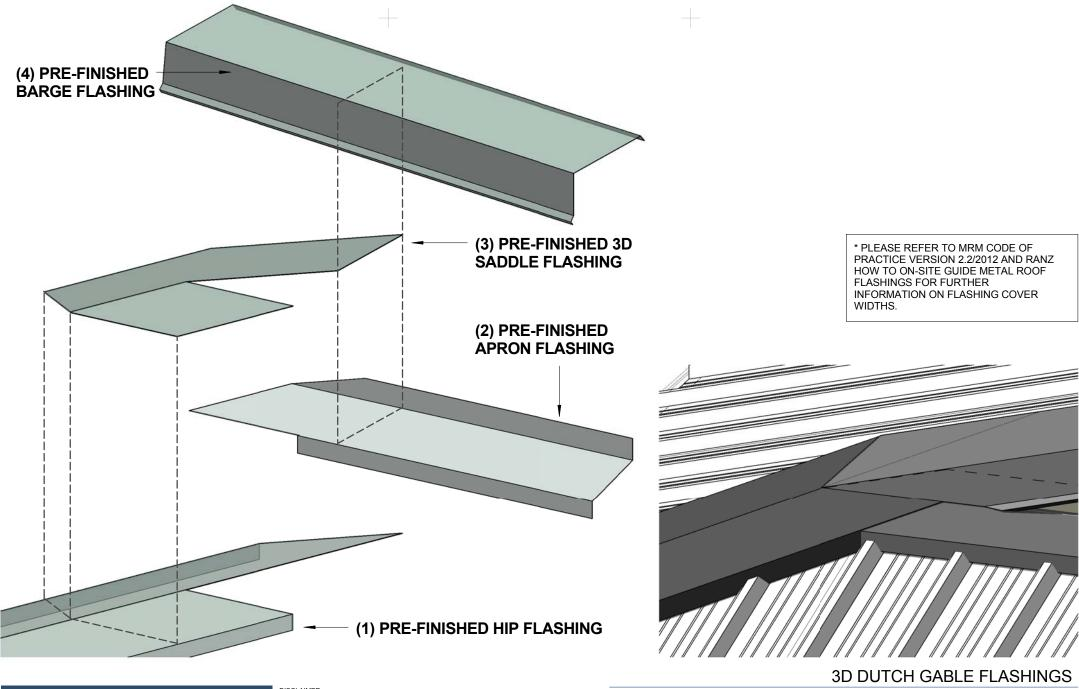
Metalcraft Insulated Panel Systems

DISCLAIMER:
All details are to be used for indicative purposes only and the designer should consult both the MRM code of practice version 2.2 /2012, E2 and all other relevant building codes
Details of the supporting mechanisms are indicative only. Compliance of the supporting mechanisms is the responsibility of the designer.

ThermoSpan Residental

RESIDENTIAL ROOFING

23 / 25 Date 30.08.2016 Reference RRTS Scale



Metalcraft Insulated Panel Systems

DISCLAIMER:
All details are to be used for indicative purposes only and the designer should consult both the MRM code of practice version 2.2 /2012, E2 and all other relevant building codes
Details of the supporting mechanisms are indicative only. Compliance of the supporting mechanisms is the responsibility of the designer.

ThermoSpan Residental

RESIDENTIAL ROOFING

24 / 25 Date 30.08.2016 Reference RRTS

THERMOSPAN EPS 1000

150, 200, 250

A = 50, 75, 100, 125, - PLEASE NOTE FOR RESIDENTIAL ROOFING A MINIMUM THICKNESS OF 150mm IS RECOMMENDED - CONTACT METALCRAFT

FLAT FINISH

SCALE @ 1:5

INTERNAL LINER FINISHES

SILKLINE FINISH

MESA FINISH



RIBBED FINISH



SCALE @ 1:2

PANEL PROFILE AND SIZE

DISCLAIMER:
All details are to be used for indicative purposes only and the designer should consult both the MRM code of practice version 2.2 /2012, E2 and all other relevant building codes
Details of the supporting mechanisms are indicative only. Compliance of the supporting mechanisms is the responsibility of the designer.

Reference RRTS

ThermoSpan Residental

ScaleAs indicated

RESIDENTIAL ROOFING

Metalcraft Insulated Panel Systems

Date 30.08.2016

25 / 25