Metrib 760

RESIDENTIAL HORIZONTAL CLADDING

DETAIL LIST

- 00/23 COVER SHEET 01/23 PARAPET AND BALUSTRADE CAPPING 02/23 SOFFIT 03/23 FLUSH WINDOW HEAD FLUSH WINDOW SILL 04/23 05/23 FLUSH WINDOW JAMB 06/23 RECESSED WINDOW HEAD 07/23 RECESSED WINDOW SILL 08/23 RECESSED WINDOW JAMB 09/23 **BUTT WINDOW HEAD** 10/23 BUTT WINDOW SILL 11/23 **BUTT WINDOW JAMB** 12/23 **METERBOX HEAD** 13/23 METERBOX SILL 14/23 **METERBOX JAMB** 15/23 **INTERNAL CORNER**
- 16/23 EXTERNAL CORNER
- 17/23 INTERNAL CORNER BOX TYPE
- 18 / 23 EXTERNAL CORNER BOX TYPE
- 19/23 SOAKER FLASHING

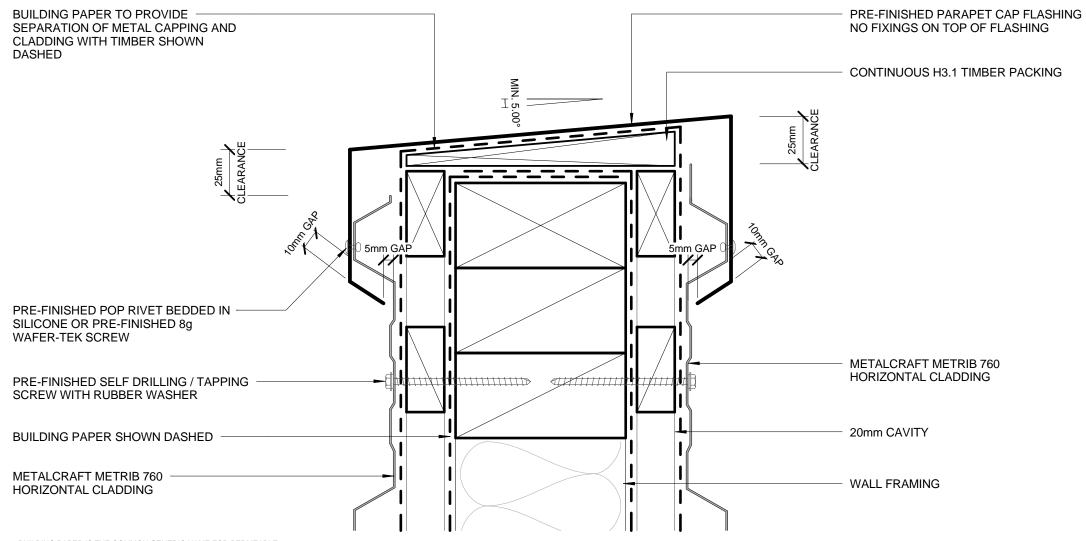
RHMR760

- 20 / 23 VERTICAL BUTT JOINT
- 21 / 23 BOTTOM OF CLADDING (FLUSH)
- 22 / 23 BOTTOM OF CLADDING (RECESSED)
- 23 / 23 3D WINDOW FLASHINGS

0800 ROOFNZ (0800 766 369) www.metalcraftroofing.co.nz

Architectural / Specification Enquiries Ph: 09 274 0408 Mobile: 027 603 1096 Email: Frances.charles@unitedindustries.co.nz

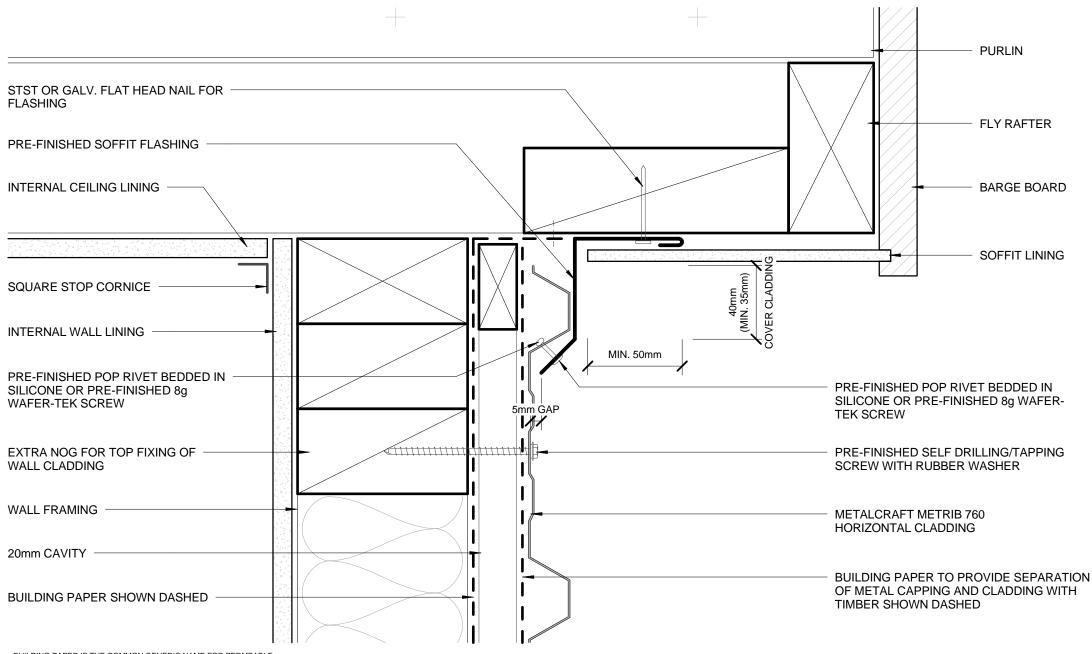






DISCLAIMER: All details are to be used for indicative purposes only and the designer should consult both the MRM code of pratice version 2.2 /2012, E2 and all other relevant building codes Details of the supporting mechanisms are indicative only. Compliance of the supporting mechanisms is the responsibility of the designer. Construction detail can vary for wall cladding. The underlay is detailed as a single line for simplicity and is indicative only. Building paper type and method of installation should comply with underlay manufacturers recommendations and NZBC regulations.

	PARAPET AND BALUSTRADE CAPPING			
Metrib 760	RESIDENTIAL HORIZONTAL CLADDING			
Reference RHMR760	Date 2014	Scale 1 : 2	Sheet 01 / 23	



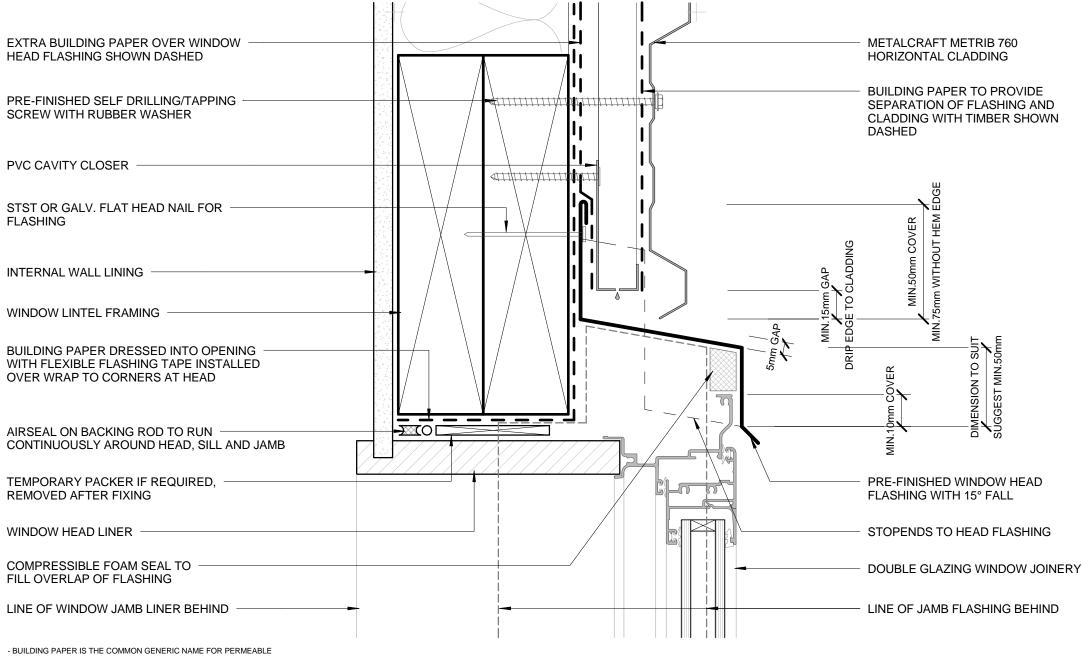


DISCLAIMER: All details are to be used for indicative purposes only and the designer should consult both the MRM code of pratice version 2.2 /2012, E2 and all other relevant building codes

Details of the supporting mechanisms are indicative only. Compliance of the supporting mechanisms is the responsibility of the designer. Construction detail can vary for wall cladding. The underlay is detailed as a single line for simplicity and is indicative only. Building paper type and method of installation should comply with underlay manufacturers recommendations and NZBC regulations.

Metrib 760		RESIDENTIAL HORIZONTAL CLADDING	
Reference RHMR760	Date 2014	Scale 1 : 2	Sheet 02 / 23

SOFFIT



ROOF AND WALL UNDERLAYS. PLEASE REFER TO NZBC E2/AS1 AND MRM CODE OF PRACTICE VERSION 2.2 /2012.



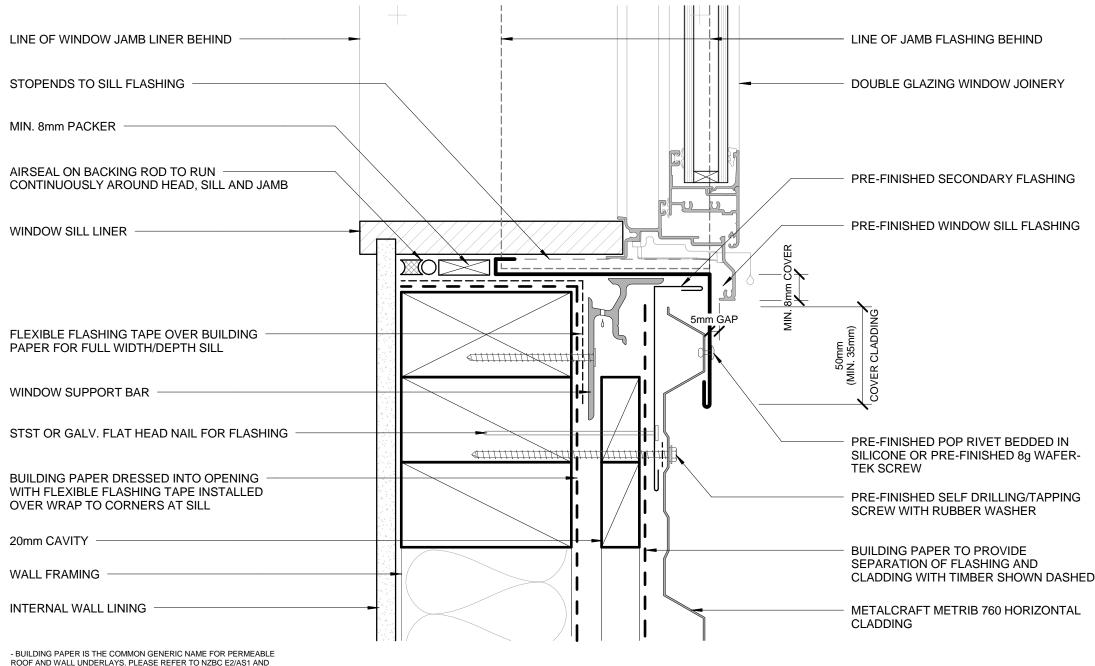
All details are to be used for indicative purposes only and the designer should consult both the MRM code of pratice version 2.2/2012, E2 and all other relevant building codes Details of the supporting mechanisms are indicative only. Compliance of the supporting mechanisms

DISCLAIMER:

Details of the supporting mechanisms are indicative only. Compliance of the supporting mechanism is the responsibility of the designer. Construction detail can vary for wall cladding. The underlay is detailed as a single line for simplicity and is indicative only. Building paper type and method of installation should comply with underlay manufacturers recommendations and NZBC regulations.

Metrib 760			RIZONTAL CLADDING
Reference RHMR760	Date 2014	Scale 1 : 2	Sheet 03 / 23

FILISH WINDOW HEAD



MRM CODE OF PRACTICE VERSION 2.2 /2012.

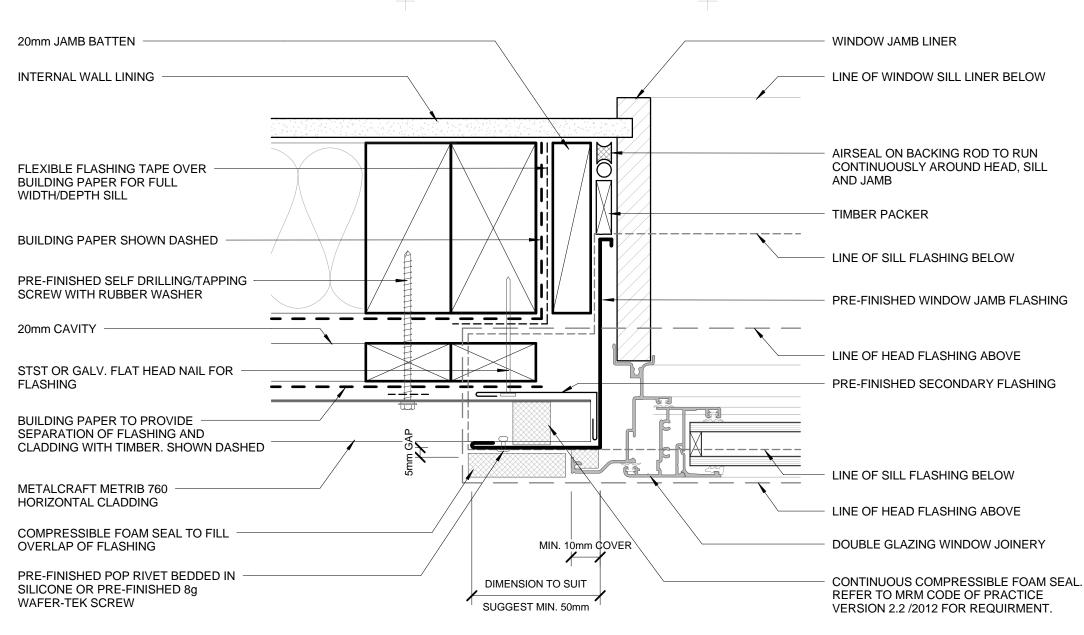


DISCLAIMER: All details are to be used for indicative purposes only and the designer should consult both the MRM code of pratice version 2.2 /2012, E2 and all other relevant building codes Details of the supporting mechanisms are indicative only. Compliance of the supporting mechanisms

Details of the supporting mechanisms are indicative only. Compliance of the supporting mechanism is the responsibility of the designer. Construction detail can vary for wall cladding. The underlay is detailed as a single line for simplicity and is indicative only. Building paper type and method of installation should comply with underlay manufacturers recommendations and NZBC regulations.

Metrib 760		RESIDENTIAL HO	DRIZONTAL CLADDING
Reference RHMR760	Date 2014	Scale 1:2	Sheet 04 / 23

FLUSH WINDOW SILL



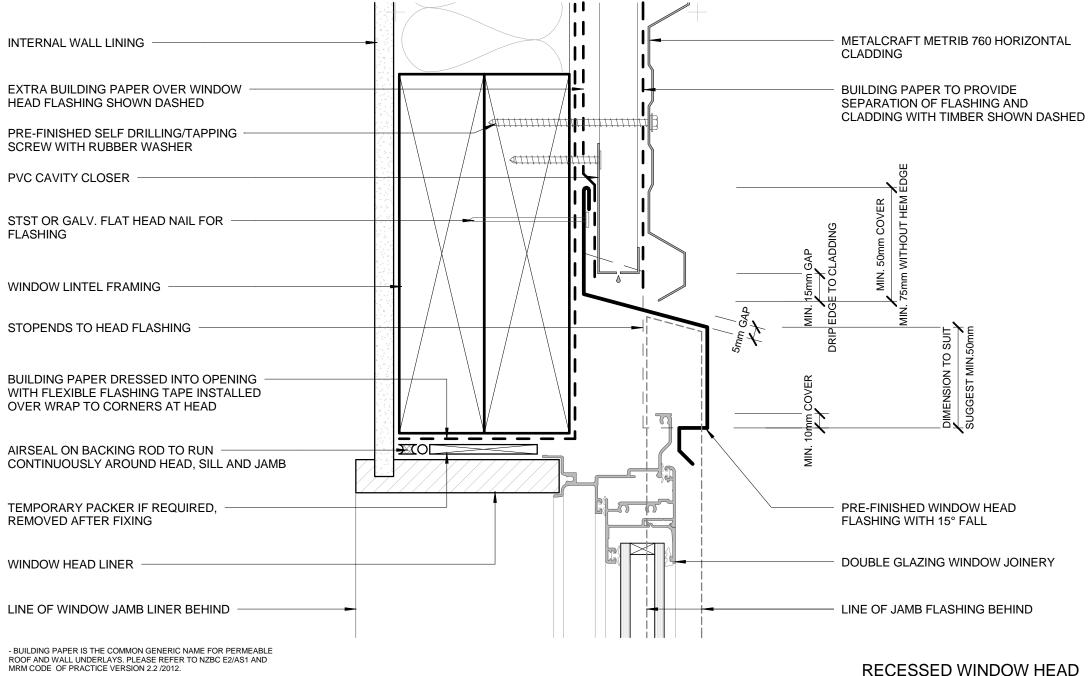
All details are to be used for indicative purposes only and the designer should consult both the MRM code of pratice version 2.2 /2012, E2 and all other relevant building codes Details of the supporting mechanisms are indicative only. Compliance of the supporting mechanisms

DISCLAIMER:

Details of the supporting mechanisms are indicative only. Compliance of the supporting mechanism is the responsibility of the designer. Construction detail can vary for wall cladding. The underlay is detailed as a single line for simplicity and is indicative only. Building paper type and method of installation should comply with underlay manufacturers recommendations and NZBC regulations.

Metrib 760		RESIDENTIAL HO	DRIZONTAL CLADDING
Reference RHMR760	Date 2014	Scale 1 : 2	Sheet 05 / 23

FLUSH WINDOW JAMB



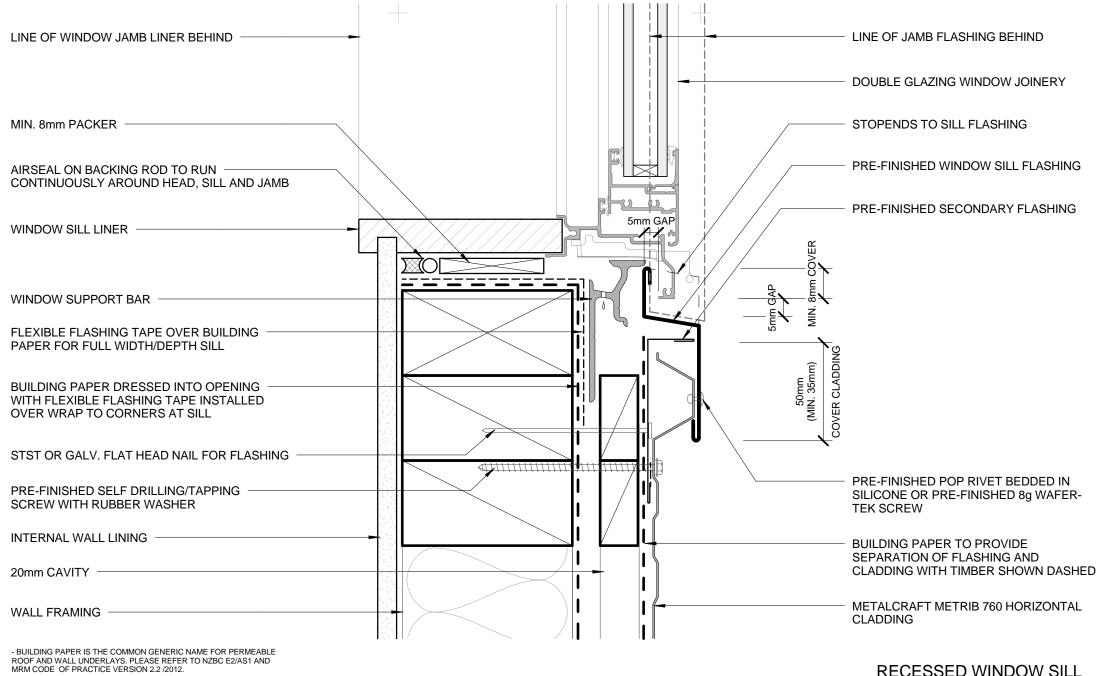
MRM CODE OF PRACTICE VERSION 2.2 /2012.



DISCLAIMER: All details are to be used for indicative purposes only and the designer should consult both the MRM code of pratice version 2.2./2012, E2 and all other relevant building codes Details of the supporting mechanisms are indicative only. Compliance of the supporting mechanisms

is the responsibility of the designer. Construction detail can vary for wall cladding. The underlay is detailed as a single line for simplicity and is indicative only. Building paper type and method of installation should comply with underlay manufacturers recommendations and NZBC regulations.

Metrib 760		RESIDENTIAL HO	ORIZONTAL CLADDING
Reference RHMR760	Date 2014	Scale 1 : 2	Sheet 06 / 23



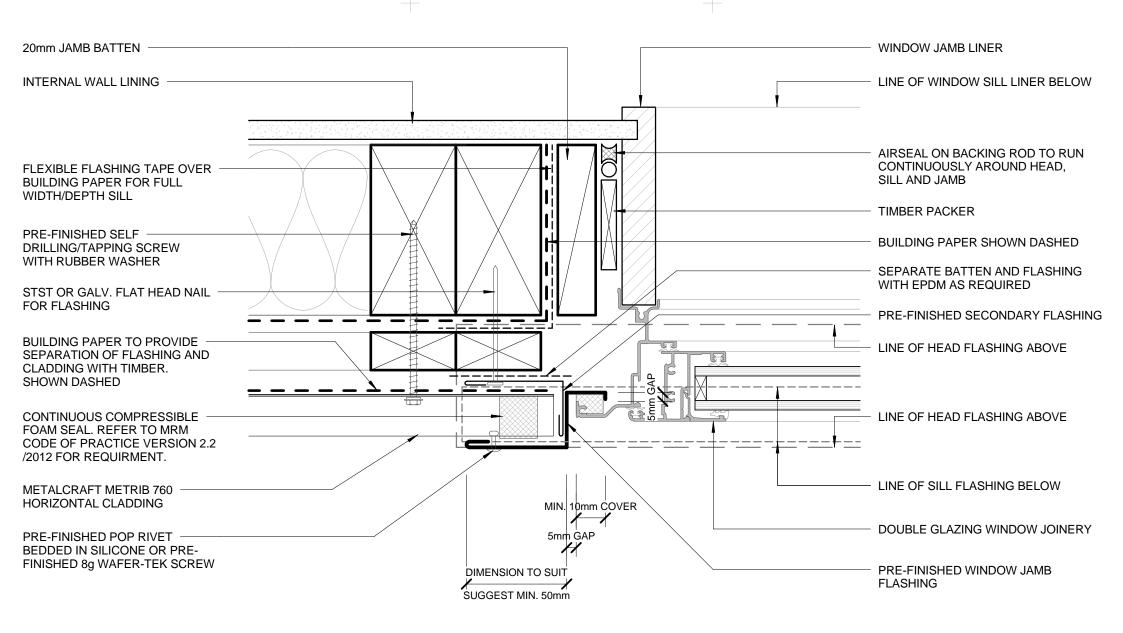
MRM CODE OF PRACTICE VERSION 2.2 /2012.



DISCLAIMER: All details are to be used for indicative purposes only and the designer should consult both the MRM code of pratice version 2.2 /2012, E2 and all other relevant building codes Details of the supporting mechanisms are indicative only. Compliance of the supporting mechanisms

is the responsibility of the designer. Construction detail can vary for wall cladding. The underlay is detailed as a single line for simplicity and is indicative only. Building paper type and method of installation should comply with underlay manufacturers recommendations and NZBC regulations.

Metrib 760		RESIDENTIAL HO	ORIZONTAL CLADDING
Reference RHMR760	Date 2014	Scale 1 : 2	Sheet 07 / 23



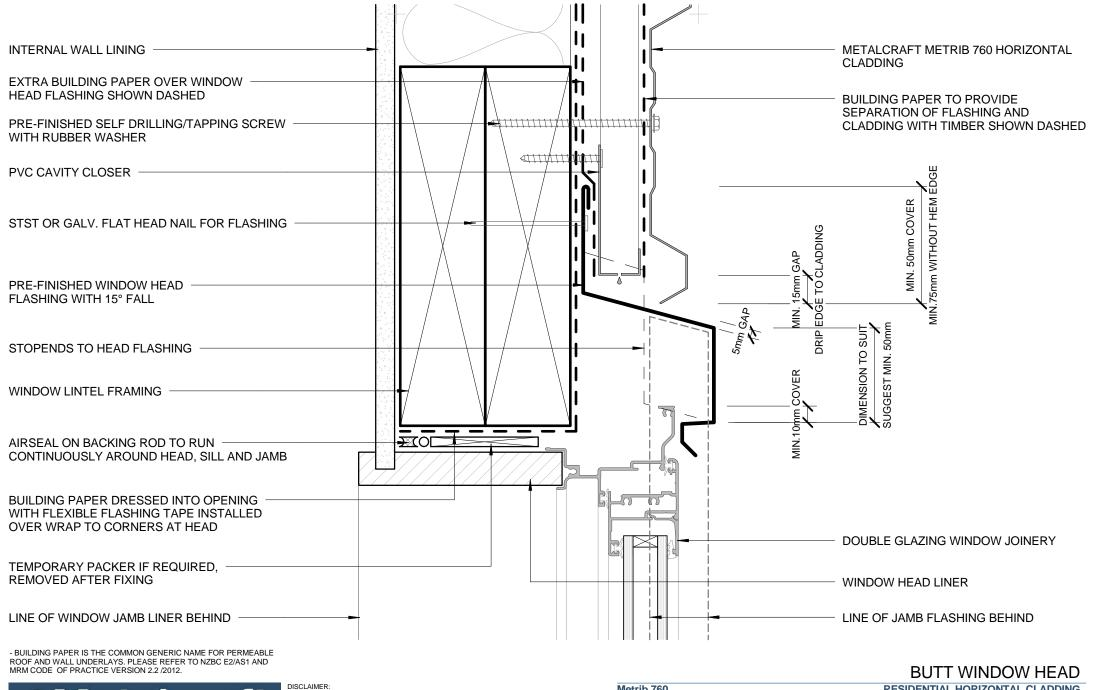
DISCLAIMER:

All details are to be used for indicative purposes only and the designer should consult both the MRM code of pratice version 2.2 /2012, E2 and all other relevant building codes

Details of the supporting mechanisms are indicative only. Compliance of the supporting mechanisms is the responsibility of the designer. Construction detail can vary for wall cladding. The underlay is detailed as a single line for simplicity and is indicative only. Building paper type and method of installation should comply with underlay manufacturers recommendations and NZBC regulations.

Metrib 760	RESIDENTIAL HORIZONTAL CLADDI		ORIZONTAL CLADDING
Reference RHMR760	Date 2014	Scale 1:2	Sheet 08 / 23

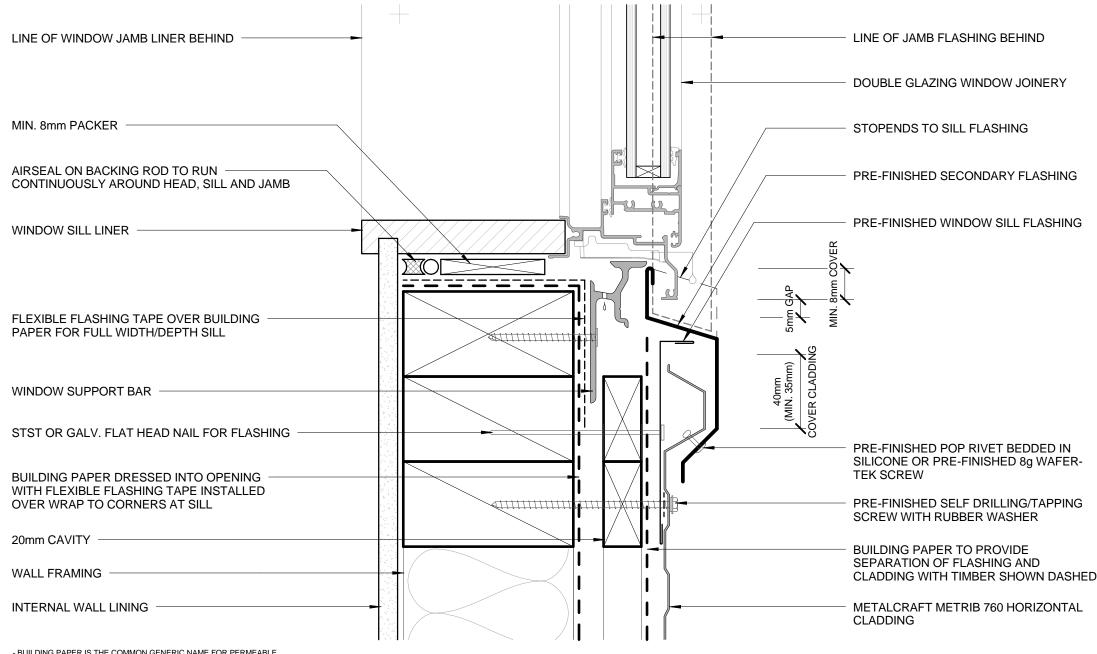
RECESSED WINDOW JAMB



All details are to be used for indicative purposes only and the designer should consult both the MRM code of pratice version 2.2 /2012, E2 and all other relevant building codes Details of the supporting mechanisms are indicative only. Compliance of the supporting mechanisms

Details of the supporting mechanisms are indicative only. Compliance of the supporting mechanism is the responsibility of the designer. Construction detail can vary for wall cladding. The underlay is detailed as a single line for simplicity and is indicative only. Building paper type and method of installation should comply with underlay manufacturers recommendations and NZBC regulations.

Metrib 760 RESIDENTIAL HORIZON			ORIZONTAL CLADDING
Reference RHMR760	Date 2014	Scale 1:2	Sheet 09/23



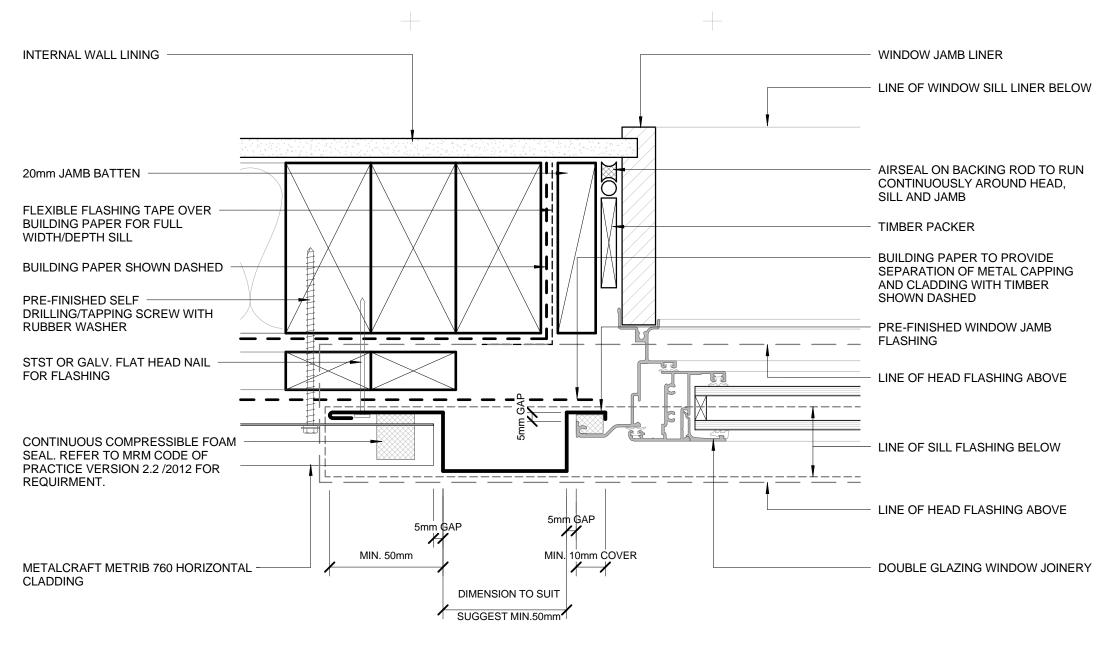


DISCLAIMER: All details are to be used for indicative purposes only and the designer should consult both the MRM code of pratice version 2.2./2012, E2 and all other relevant building codes Details of the supporting mechanisms are indicative only. Compliance of the supporting mechanisms

Details of the supporting mechanisms are indicative only. Compliance of the supporting mechanism is the responsibility of the designer. Construction detail can vary for wall cladding. The underlay is detailed as a single line for simplicity and is indicative only. Building paper type and method of installation should comply with underlay manufacturers recommendations and NZBC regulations.

Metrib 760		RESIDENTIAL HO	ORIZONTAL CLADDING
Reference RHMR760	Date 2014	Scale 1 : 2	Sheet 10/23

BUTT WINDOW SILL



Motrib 760

- BUILDING PAPER IS THE COMMON GENERIC NAME FOR PERMEABLE ROOF AND WALL UNDERLAYS. PLEASE REFER TO NZBC E2/AS1 AND MRM CODE OF PRACTICE VERSION 2.2 /2012.

BUTT WINDOW JAMB

RESIDENTIAL HORIZONTAL CLADDING

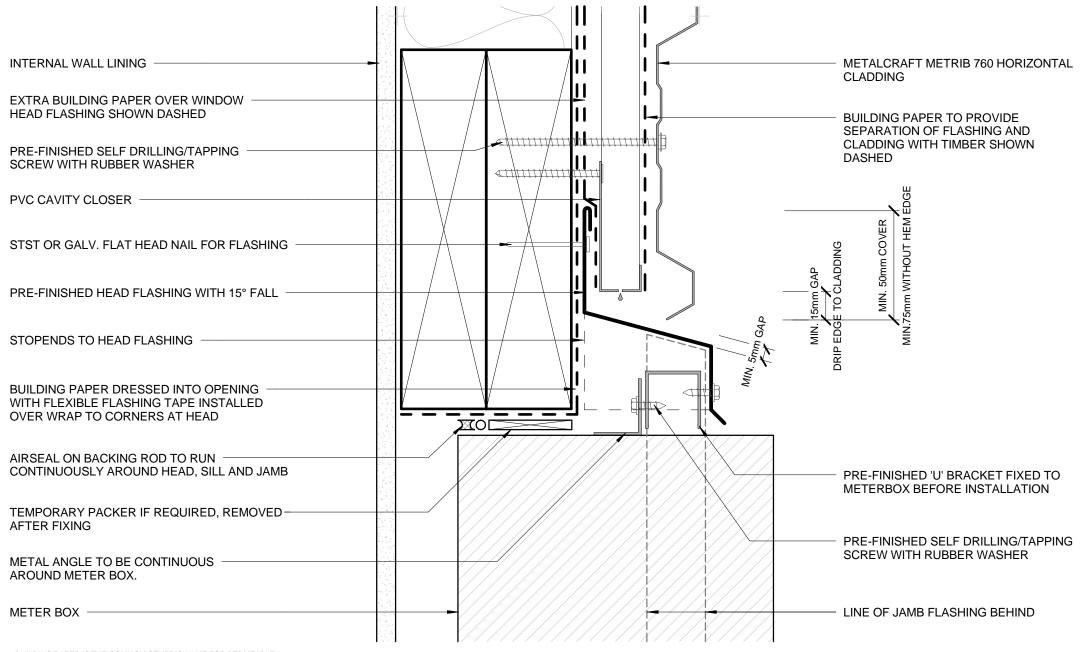


All details are to be used for indicative purposes only and the designer should consult both the MRM code of pratice version 2.2/2012, E2 and all other relevant building codes Details of the supporting mechanisms are indicative only. Compliance of the supporting mechanisms

DISCLAIMER:

Details of the supporting indetains are motivated only. Compliance of the supporting interclarity is the responsibility of the designer. Construction detail can vary for wall cladding. The underlay is detailed as a single line for simplicity and is indicative only. Building paper type and method of installation should comply with underlay manufacturers recommendations and NZEC regulations.

		RESIDENTIALTIC	
Reference RHMR760	Date 2014	Scale 1 : 2	Sheet 11/23

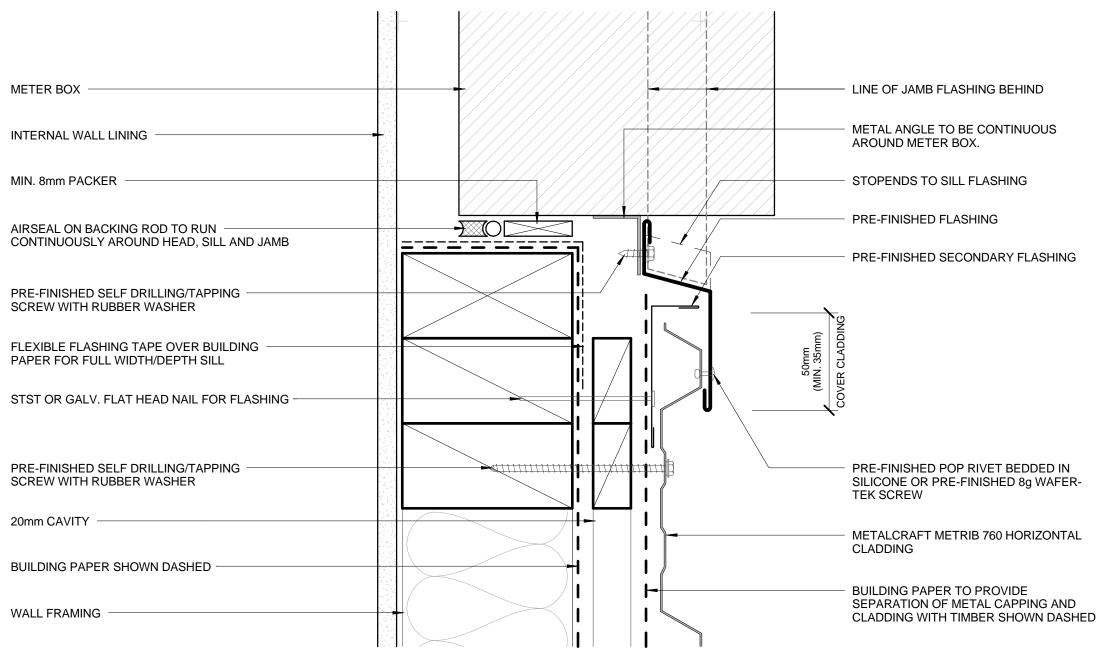


DISCLAIMER: All details are to be used for indicative purposes only and the designer should consult both the MRM code of pratice version 2.2 /2012, E2 and all other relevant building codes Details of the supporting mechanisms are indicative only. Compliance of the supporting mechanisms

Details of the supporting mechanisms are indicative only. Compliance of the supporting mechanism: is the responsibility of the designer. Construction detail can vary for wall cladding. The underlay is detailed as a single line for simplicity and is indicative only. Building paper type and method of installation should comply with underlay manufacturers recommendations and NZBC regulations.

Metrib 760			DRIZONTAL CLADDING
Reference RHMR760	Date 2014	Scale 1 : 2	Sheet 12/23

METERBOX HEAD



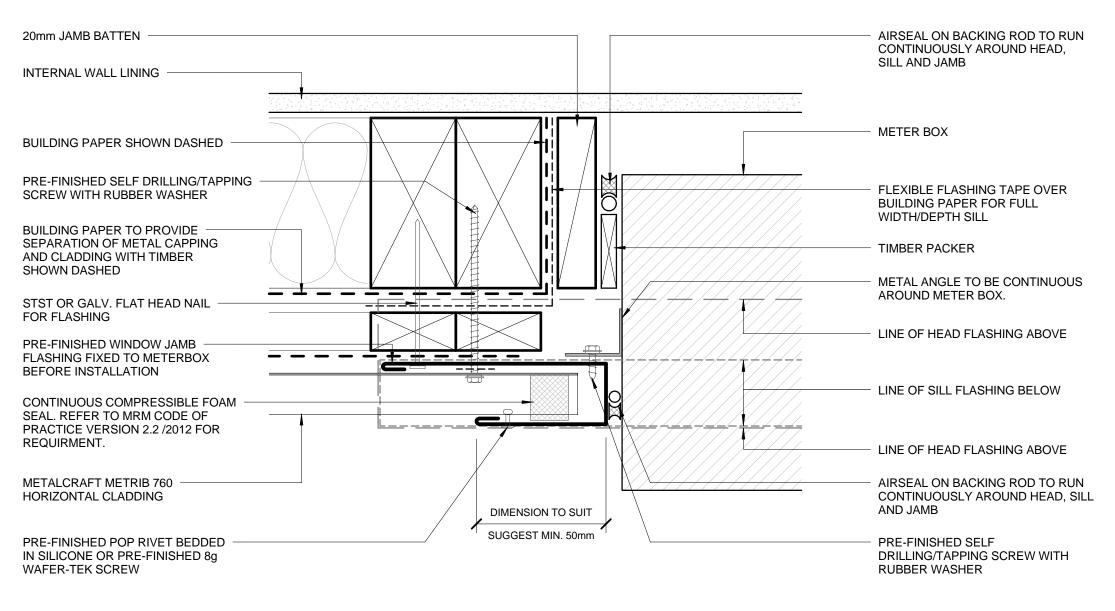


DISCLAIMER: All details are to be used for indicative purposes only and the designer should consult both the MRM code of pratice version 2.2./2012, E2 and all other relevant building codes Details of the supporting mechanisms are indicative only. Compliance of the supporting mechanisms

Details of the supporting mechanisms are indicative only. Compliance of the supporting mechanism: is the responsibility of the designer. Construction detail can vary for wall cladding. The underlay is detailed as a single line for simplicity and is indicative only. Building paper type and method of installation should comply with underlay manufacturers recommendations and NZBC regulations.

		IVI	ETERBOX SILL
Metrib 760		RESIDENTIAL H	ORIZONTAL CLADDING
Reference RHMR760	Date 2014	Scale 1 : 2	Sheet 13/23

METERROV OUL



Motrib 760

- BUILDING PAPER IS THE COMMON GENERIC NAME FOR PERMEABLE ROOF AND WALL UNDERLAYS. PLEASE REFER TO NZBC E2/AS1 AND MRM CODE OF PRACTICE VERSION 2.2 /2012.

METERBOX JAMB

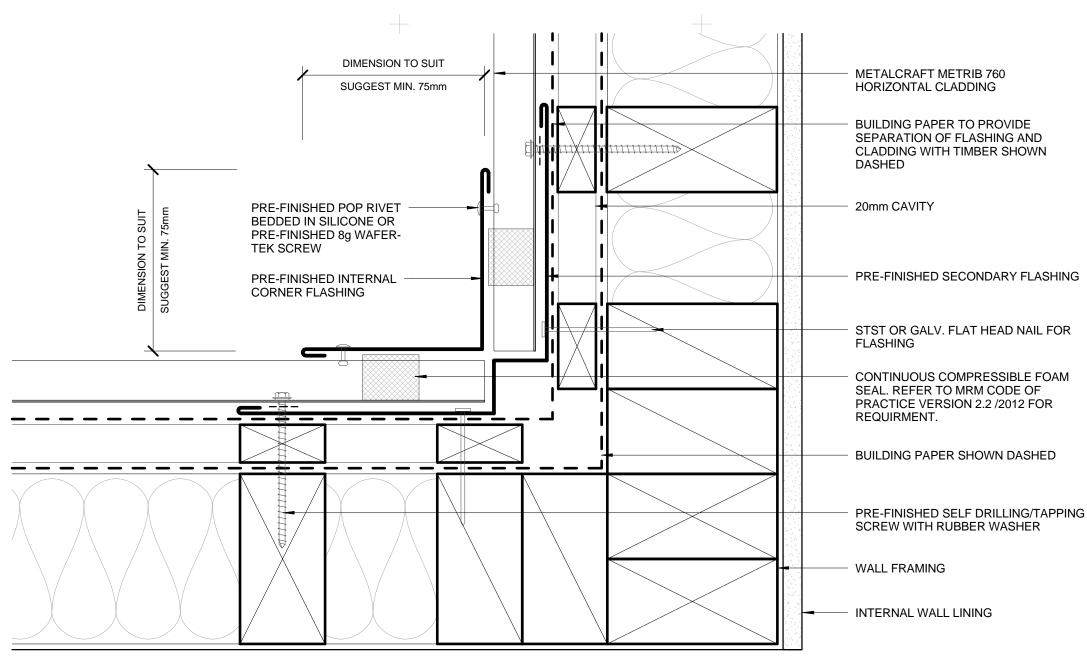


All details are to be used for indicative purposes only and the designer should consult both the MRM code of pratice version 2.2 /2012, E2 and all other relevant building codes Details of the supporting mechanisms are indicative only. Compliance of the supporting mechanisms

DISCLAIMER:

Details of the supporting mechanisms are indicative only. Compliance of the supporting mechanism is the responsibility of the designer. Construction detail can vary for wall cladding. The underlay is detailed as a single line for simplicity and is indicative only. Building paper type and method of installation should comply with underlay manufacturers recommendations and NZBC regulations.

		RESIDENTIAL HO		
Reference RHMR760	Date 2014	Scale 1 : 2	Sheet 14 /	23



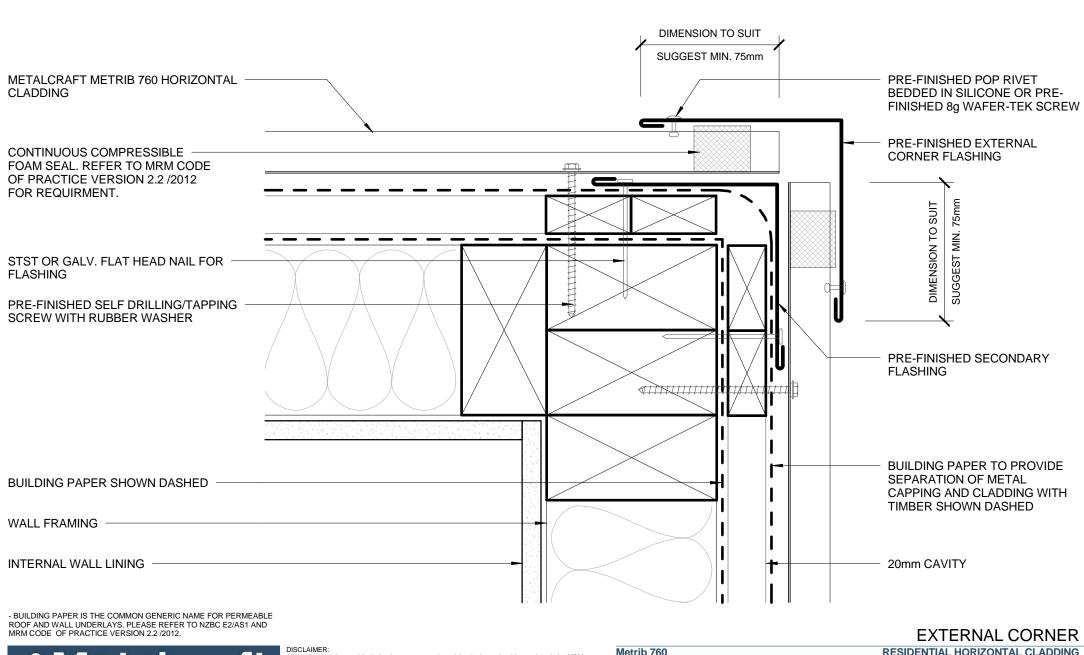


DISCLAIMER: All details are to be used for indicative purposes only and the designer should consult both the MRM code of pratice version 2.2 /2012, E2 and all other relevant building codes Details of the supporting mechanisms are indicative only. Compliance of the supporting mechanisms

Details of the supporting mechanisms are indicative only. Compliance of the supporting mechanism is the responsibility of the designer. Construction detail can vary for wall cladding. The underlay is detailed as a single line for simplicity and is indicative only. Building paper type and method of installation should comply with underlay manufacturers recommendations and NZBC regulations.

Metrib 760		RESIDENTIAL HORIZ	ONTAL	CLADDING
Reference RHMR760	Date 2014	Scale 1 : 2	Sheet	15 / 23

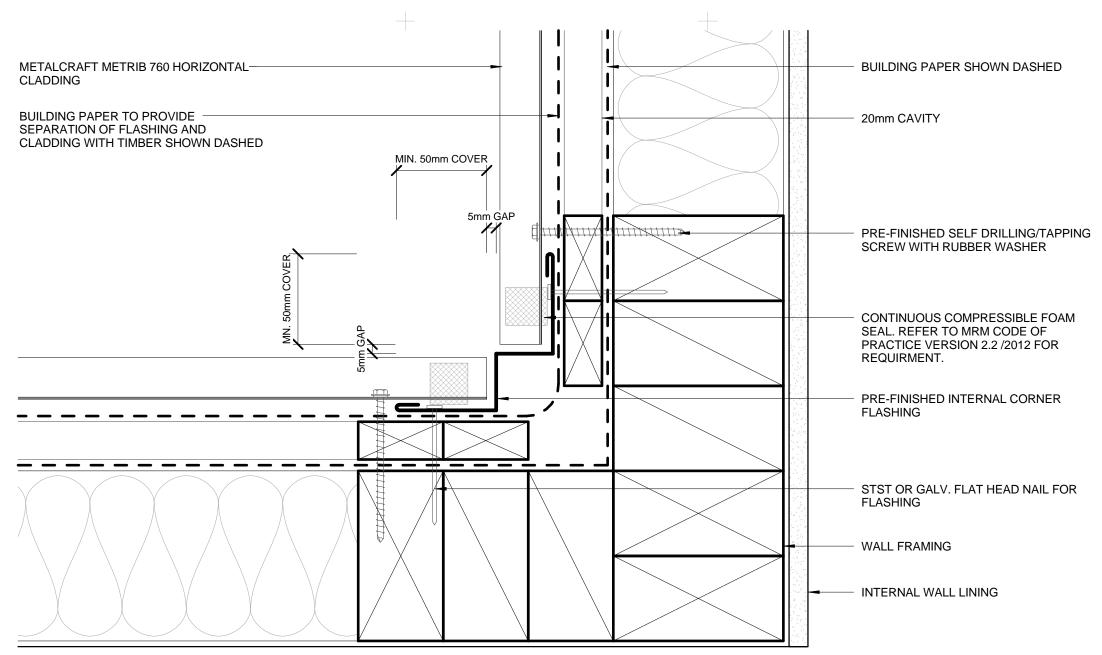
INTERNAL CORNER



DISCLAIMER: All details are to be used for indicative purposes only and the designer should consult both the MRM code of pratice version 2.2 /2012, E2 and all other relevant building codes Details of the supporting mechanisms are indicative only. Compliance of the supporting mechanisms

Details of the supporting mechanisms are indicative only. Compliance of the supporting mechanism is the responsibility of the designer. Construction detail can vary for wall cladding. The underlay is detailed as a single line for simplicity and is indicative only. Building paper type and method of installation should comply with underlay manufacturers recommendations and NZBC regulations.

		RESIDENTIALTI	
Reference RHMR760	Date 2014	Scale 1 : 2	Sheet 16 / 23



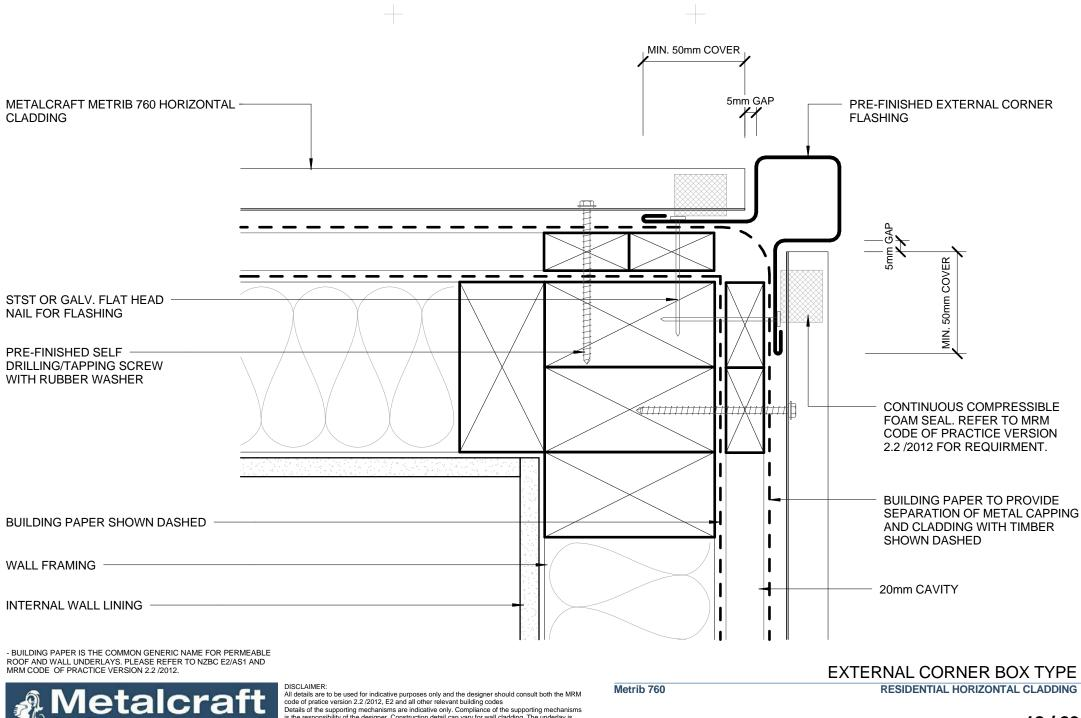


DISCLAIMER: All details are to be used for indicative purposes only and the designer should consult both the MRM code of pratice version 2.2 /2012, E2 and all other relevant building codes Details of the supporting mechanisms are indicative only. Compliance of the supporting mechanisms is the responsibility of the designer. Construction detail can vary for wall cladding. The underlay is

detailed as a single line for simplicity and is indicative only. Building paper type and method of installation should comply with underlay manufacturers recommendations and NZBC regulations.

Metrib 760		RESIDENTIAL HORIZ	ONTAL CLADDING
Reference RHMR760	Date 2014	Scale 1 : 2	Sheet 17/23

INTERNAL CORNER BOX TYPE

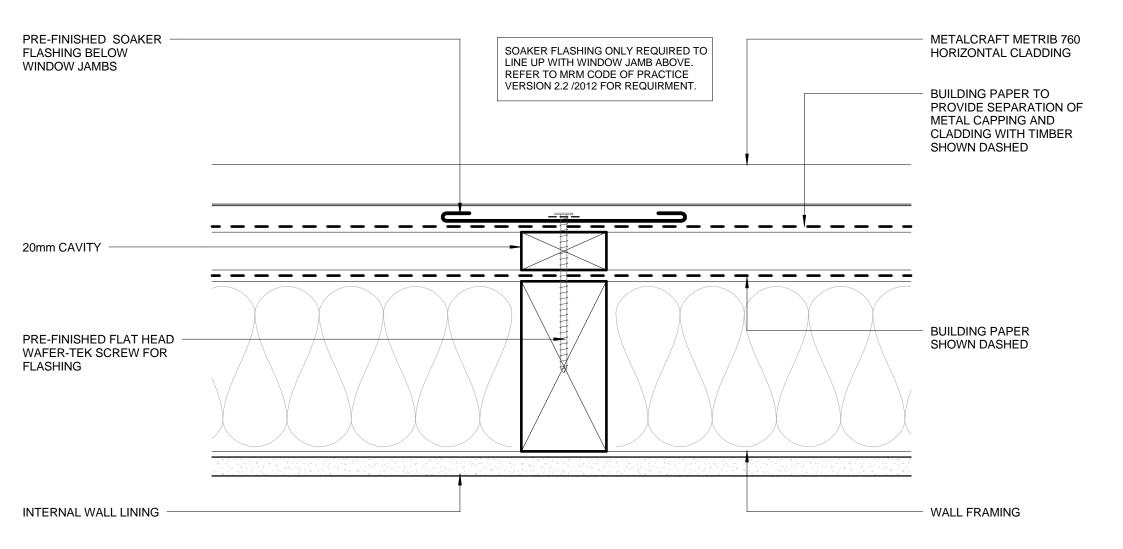


Details of the supporting mechanisms are indicative only. Compliance of the supporting mechanism is the responsibility of the designer. Construction detail can vary for wall cladding. The underlay is detailed as a single line for simplicity and is indicative only. Building paper type and method of installation should comply with underlay manufacturers recommendations and NZBC regulations.

Roofing

Reference RHMR760	Date 2014	Scale 1 : 2	Sheet	18/
Reference Tri livir 700	Dale 2014	Scale 1.2	Sheet	107

23



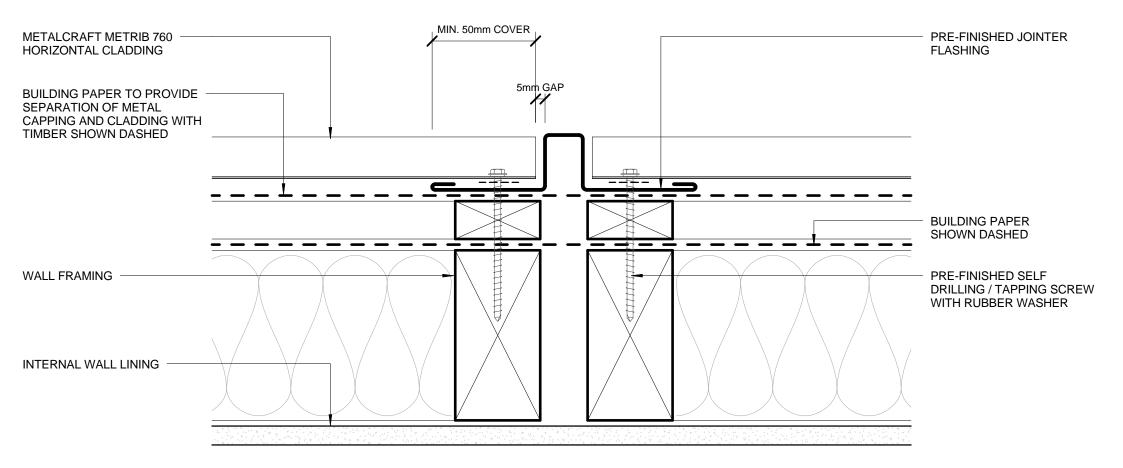
SOAKER FLASHING



DISCLAIMER: All details are to be used for indicative purposes only and the designer should consult both the MRM code of pratice version 2.2 /2012, E2 and all other relevant building codes Details of the supporting mechanisms are indicative only. Compliance of the supporting mechanisms is the responsibility of the designer. Construction detail can vary for wall cladding. The underlay is

detailed as a single line for simplicity and is indicative only. Building paper type and method of installation should comply with underlay manufacturers recommendations and NZBC regulations.

Metrib 760		RESIDENTIAL HO	ORIZONTAL CLADDING
Reference RHMR760	Date 2014	Scale 1 : 2	Sheet 19/23



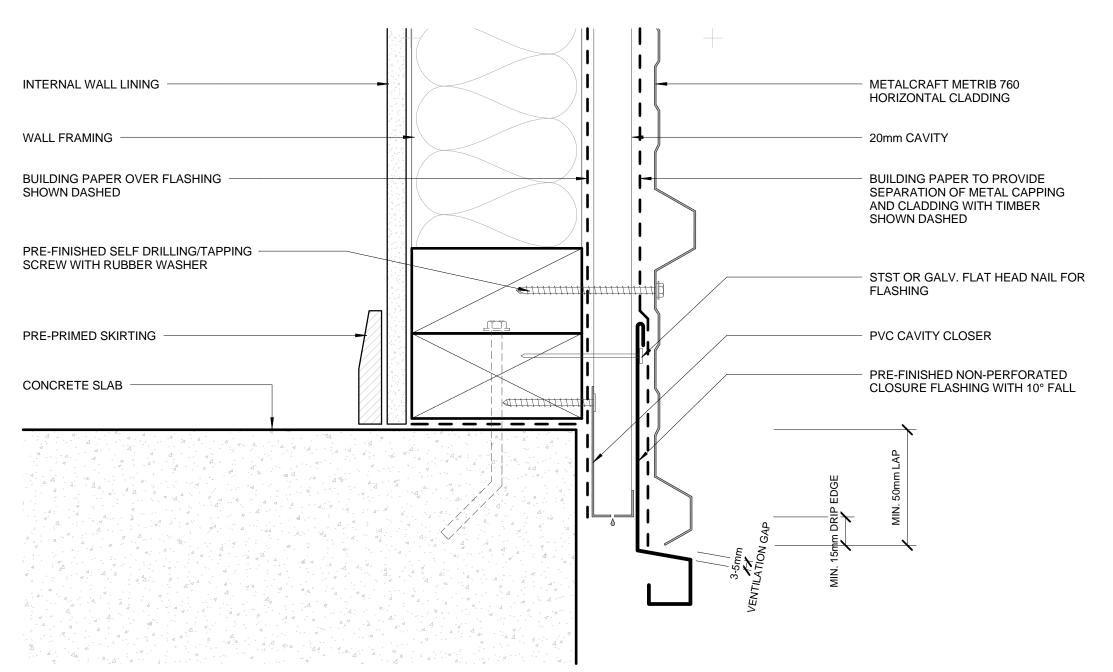


DISCLAIMER: All details are to be used for indicative purposes only and the designer should consult both the MRM code of pratice version 2.2 /2012, E2 and all other relevant building codes Details of the supporting mechanisms are indicative only. Compliance of the supporting mechanisms is the responsibility of the designer. Construction detail can vary for wall cladding. The underlay is

detailed as a single line for simplicity and is indicative only. Building paper type and method of installation should comply with underlay manufacturers recommendations and NZBC regulations.

	RESIDENTIAL H	ORIZONTAL CLADDING
Date 2014	Scale 1 : 2	Sheet 20 / 23
	Date 2014	RESIDENTIAL H

VERTICAL BUTT JOINT



Metrib 760

- BUILDING PAPER IS THE COMMON GENERIC NAME FOR PERMEABLE ROOF AND WALL UNDERLAYS. PLEASE REFER TO NZBC E2/AS1 AND MRM CODE OF PRACTICE VERSION 2.2 /2012.

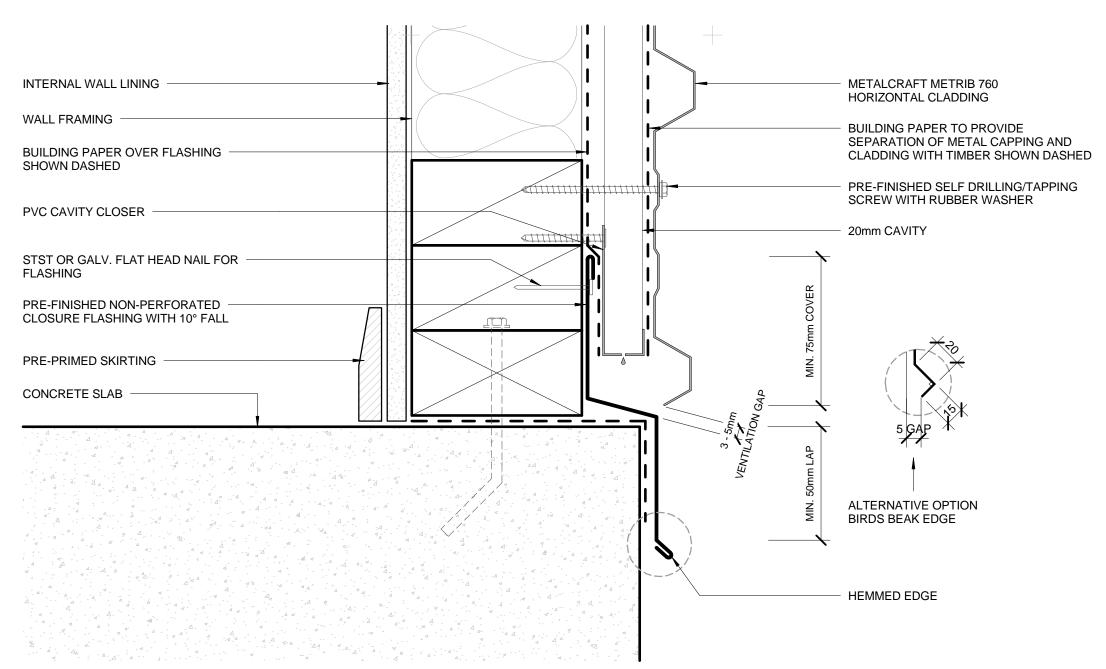


DISCLAIMER: All details are to be used for indicative purposes only and the designer should consult both the MRM code of pratice version 2.2 /2012, E2 and all other relevant building codes Details of the supporting mechanisms are indicative only. Compliance of the supporting mechanisms is the responsibility of the designer. Construction detail can vary for wall cladding. The underlay is

detailed as a single line for simplicity and is indicative only. Building paper type and method of installation should comply with underlay manufacturers recommendations and NZBC regulations.

BOTTOM OF CLADDING (FLUSH) **RESIDENTIAL HORIZONTAL CLADDING**

Reference RHMR760	Date 2014	Scale 1 : 2	Sheet 21 / 23

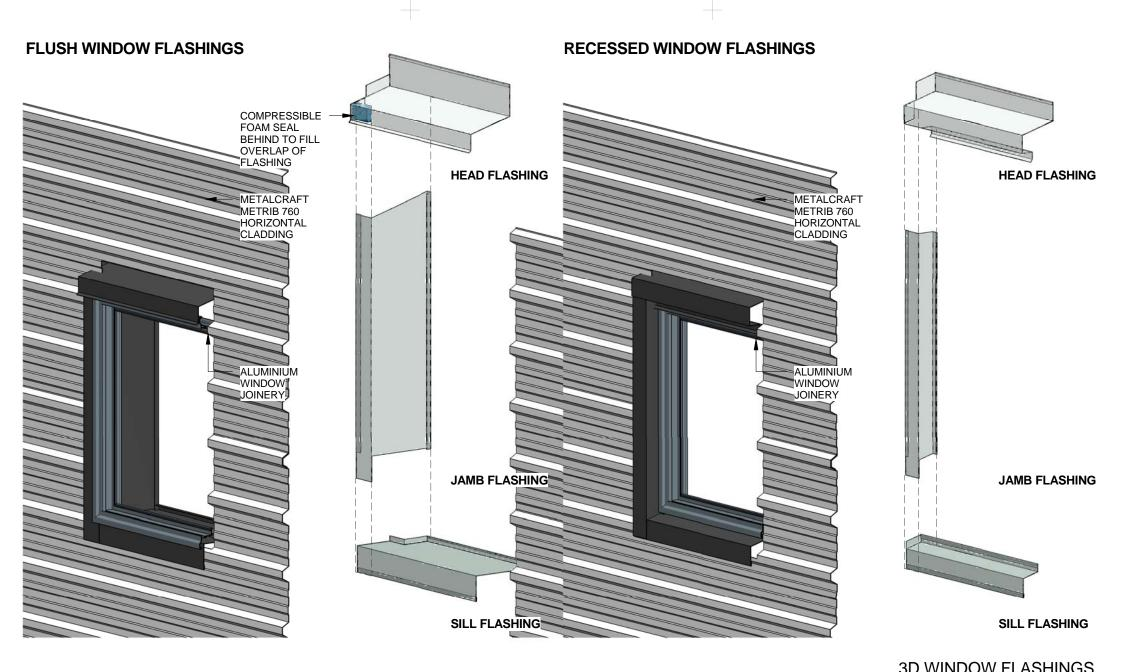




DISCLAIMER: All details are to be used for indicative purposes only and the designer should consult both the MRM code of pratice version 2.2 /2012, E2 and all other relevant building codes Details of the supporting mechanisms are indicative only. Compliance of the supporting mechanisms is the responsibility of the designer. Construction detail can vary for wall cladding. The underlay is detailed as a single line for simplicity and is indicative only. Building paper type and method of installation should comply with underlay manufacturers recommendations and NZBC regulations.

BOTTON		G(RECESSED)
	RESIDENTIAL HO	ORIZONTAL CLADDING
Date 2014	Scale 1:2	Sheet 22/23

POTTOM OF CLADDING (DECESSED)





DISCLAIMER: All details are to be used for indicative purposes only and the designer should consult both the MRM code of pratice version 2.2 /2012, E2 and all other relevant building codes Details of the supporting mechanisms are indicative only. Compliance of the supporting mechanisms is the responsibility of the designer. Construction detail can vary for wall cladding. The underlay is detailed as a single line for simplicity and is indicative only. Building paper type and method of installation should comply with underlay manufacturers recommendations and NZBC regulations.

Metrib 760 RESIDENTIAL HORIZONTAL CLADDING Reference RHMR760 Date 2014 Scale Sheet 23 / 23				
Reference RHMR760 Date 2014 Scale Sheet 23 / 23	Metrib 760		RESIDENTIAL	HORIZONTAL CLADDING
	Reference RHMR760	Date 2014	Scale	Sheet 23/23