SAFELITE STF Glass

POSIGLAZE SYSTEM

SAFELITE® STF (Sentry®) 13.52mm

PANEL WIDTH NOTES:

Balustrade stiffener brackets or interlinking rail required for panels <1700mm.

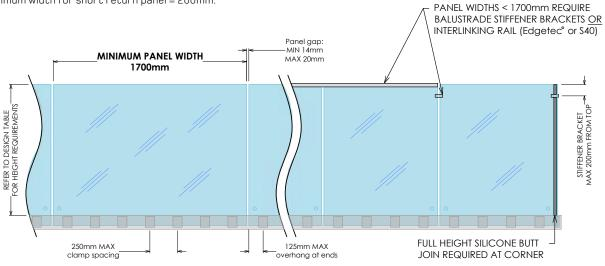
Minimum panel width where two or more panels are in a straight line = $1000\,\mathrm{mm}$.

Minimum width for short return panel = 200mm.

Residential & Commercial Occupancy types A, A other, C3, B and E.

GLASS & FIXING SPECIFICATIONS:

Refer to design table for maximum glass height, maximum fixing spacing and design loads to structure.



POSIGLAZE SYSTEM

SAFELITE® STF (Sentry®) 17.52mm, 21.52mm

PANEL WIDTH NOTES:

Balustrade stiffener brackets or interlinking rail required for panels $<1100\,\mathrm{mm}.$

Minimum panel width where two or more panels are in a straight line = $1000\,\mathrm{mm}$.

Minimum width for short return panel = 200mm.

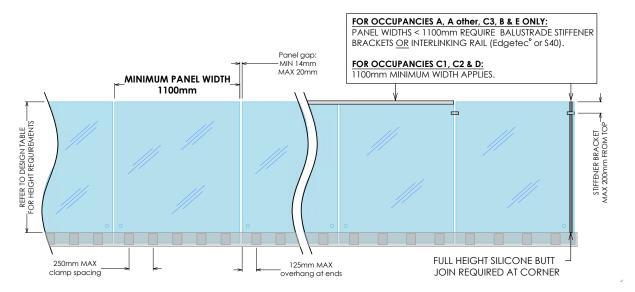
17.52mm - Residential & Commercial Occupancy types A, A other, C3, B and E.

21.52mm - Commercial

Occupancy types C1, C2 and D.

GLASS & FIXING SPECIFICATIONS:

Refer to design table for maximum glass height, maximum fixing spacing and design loads to structure.



SAFELITE EVA Glass

POSIGLAZE SYSTEM

SAFELITE® EVA 15.2mm, 17.2mm

PANEL WIDTH NOTES:

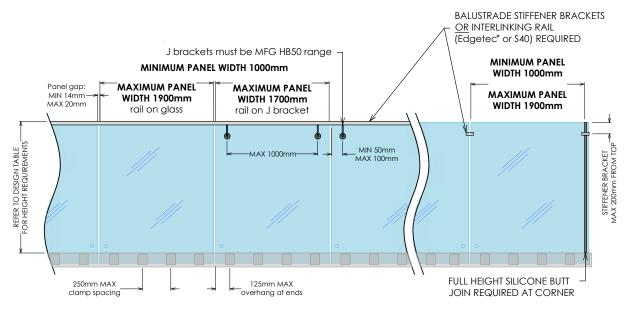
Minimum panel width where two or more panels are in a straight line = 1000mm.

Minimum width for short return panel = 200mm.

Residential & Commercial Occupancy types A, A other, C3, B and E.

GLASS & FIXING SPECIFICATIONS:

Refer to design table for maximum glass height, maximum fixing spacing and design loads to structure.



POSIGLAZE SYSTEM

SAFELITE® EVA 19.2mm

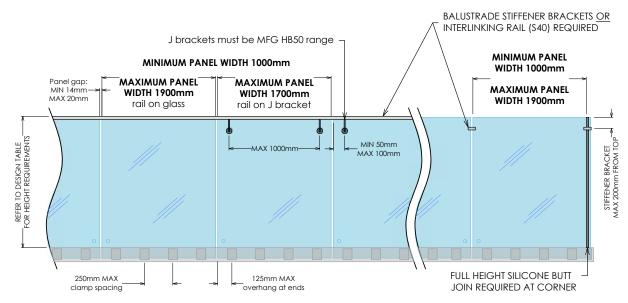
PANEL WIDTH NOTES:

Minimum panel width where two or more panels are in a straight line = 1000mm.

Minimum width for short return panel = 200mm.

Residential & Commercial Occupancy types A, A other, C3, B and E.

GLASS & FIXING SPECIFICATIONS: Refer to design table for maximum glass height, maximum fixing spacing and design loads to structure.





TEMPAFLOAT Glass

POSIGLAZE SYSTEM

TEMPAFLOAT® 12mm

PANEL WIDTH NOTES:

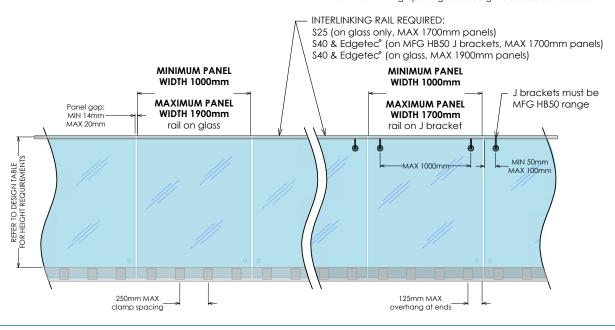
Minimum panel width where two or more panels are in a straight line = 1000mm.

Minimum width for short return panel = 200mm.

Residential & Commercial Occupancy types A, A other, C3, B and E.

GLASS & FIXING SPECIFICATIONS:

Refer to design table for maximum glass height, maximum fixing spacing and design loads to structure.



POSIGLAZE SYSTEM

TEMPAFLOAT® 15mm

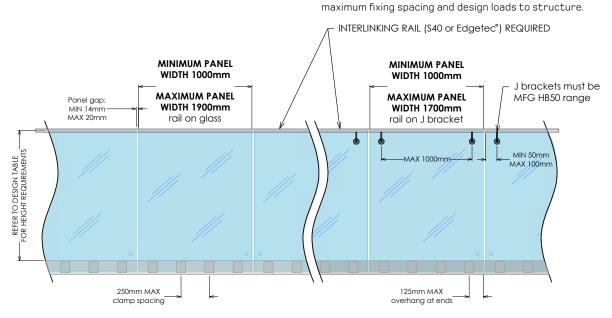
PANEL WIDTH NOTES:

Minimum panel width where two or more panels are in a straight line = 1000mm.

Minimum width for short return panel = 200mm.

Residential & Commercial Occupancy types A, A other, C3, B and E.

GLASS & FIXING SPECIFICATIONS: Refer to design table for maximum glass height,





Pool Fence

POSIGLAZE SYSTEM

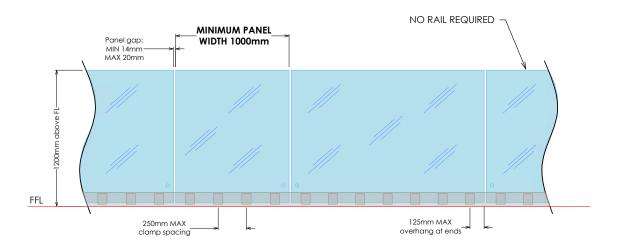
POOL FENCE ONLY (BASE FIX)

GLASS & FIXING SPECIFICATIONS:

Refer to design table for maximum glass height, maximum fixing spacing and design loads to structure.

APPLIES TO FREE STANDING POOL FENCES NOT PROTECTING A FALL OF > 1000mm.

As of Jan 2017, complies with Building Code clause F9 ϑ section 162C of the building Act.



POSIGLAZE SYSTEM

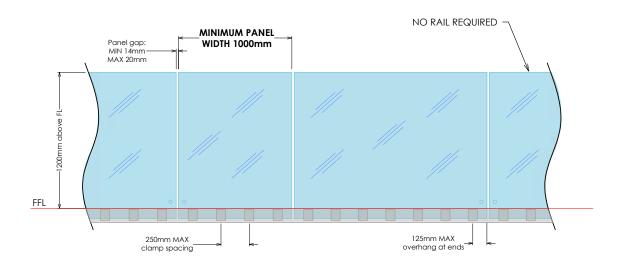
POOL FENCE ONLY (SIDE FIX)

GLASS & FIXING SPECIFICATIONS:

Refer to design table for maximum glass height, maximum fixing spacing and design loads to structure.

APPLIES TO FREE STANDING POOL FENCES NOT PROTECTING A FALL OF > 1000mm.

As of Jan 2017, complies with Building Code clause F9 8 section 162C of the building Act.





Stair Balustrade

POSIGLAZE SYSTEM

STAIR BALUSTRADE

GLASS & FIXING SPECIFICATIONS:

Refer to design table for maximum glass height, maximum fixing spacing and design loads to structure.

The specifier must ensure that the handrail requirements are for stairways as per the NZ Building Code are complied with.

