

CABRIS 1000 Square Moulded Wall Shower Enclosure – White

LEVCA10X2MWWH

Features:

- Pivot hinge door
- Solid chrome on brass handle
- Extra height (1860mm door)
- Complete with glue, silicone & waste trap
- Magnetic close door
- Centre waste

Specifications:

- 1000mm x 1000mm
- European sanitary grade acrylic
- 35mm tray upstand
- Left or Right hand moulding
- Safety glass AS/NZS 2208:1996

Parts Description:

- LEVNL1221N10WH (Doors)
- LEVWL102SMW (Wall)
- LEVAUF100 (Tray)
- LEVGP1 (Glue pack)
- LEVGD6 (Trap)

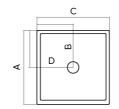
Colour:


White/Clear Glass

Size:

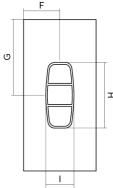
A = 1000mm B = 500mm C = 1000mm D = 500mm E = 1940mm F = 500mm G = 930mm H = 790mm

I = 340 mm









Warranty:

- 10 years on Acrylic walls, tray and doors
- 2 years on shower seals

ACCESSORIES, WASTES AND TAPWARE NOT INCLUDED UNLESS STATED. PLEASE NOTE MEASUREMENTS ARE NOMINAL ONLY. PLEASE MEASURE PRODUCT ON SITE