MC700

COVER SHEET

RESIDENTIAL HORIZONTAL CLADDING

DETAIL LIST

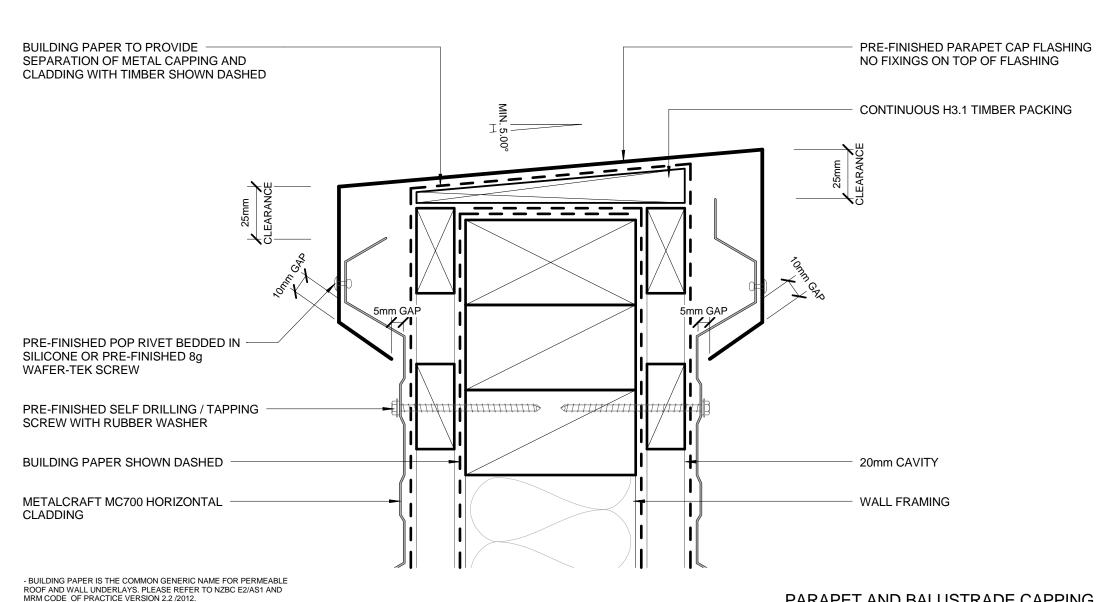
00 / 23

NG
)
•

0800 ROOFNZ (0800 766 369) www.metalcraftroofing.co.nz

Architectural / Specification Enquiries
Ph: 09 274 0408
Mobile: 027 603 1096
Email: Frances.charles@unitedindustries.co.nz





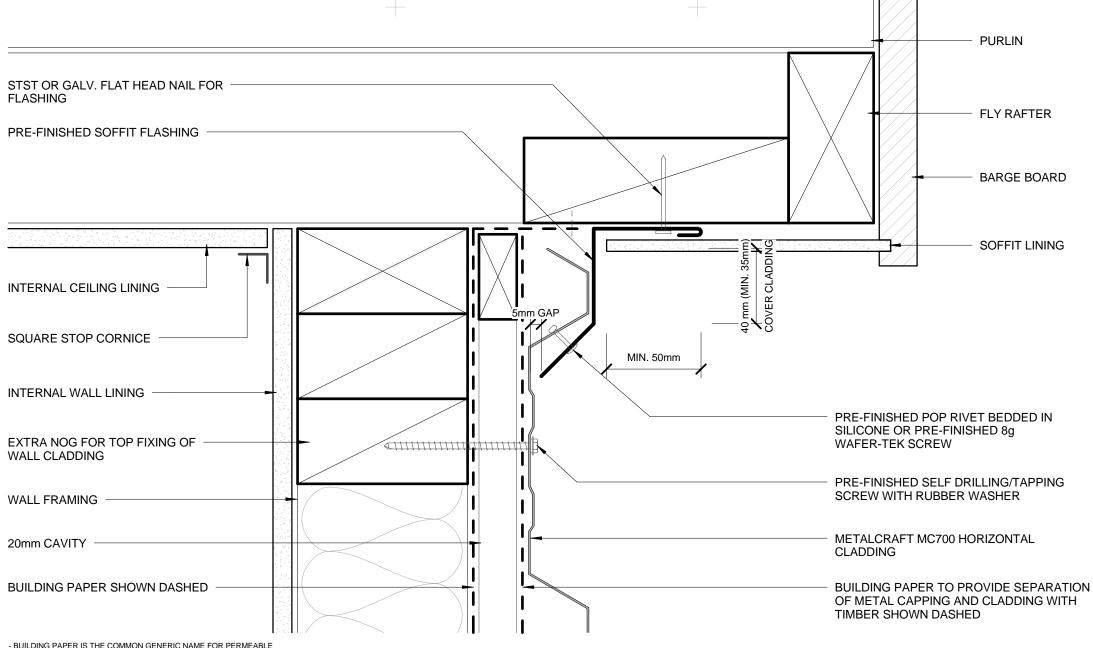
Metalcraft

DISCLAIMER:
All details are to be used for indicative purposes only and the designer should consult both the MRM code of pratice version 2.2 /2012, E2 and all other relevant building codes
Details of the supporting mechanisms are indicative only. Compliance of the supporting mechanisms is the responsibility of the designer. Construction detail can vary for wall cladding. The underlay is detailed as a single line for simplicity and is indicative only. Building paper type and method of

PARAPET AND BALUSTRADE CAPPING

MC700 RESIDENTIAL HORIZONTAL CLADDING

Sheet **01 / 23** Reference RHMC700 Date 2014 Scale 1:2



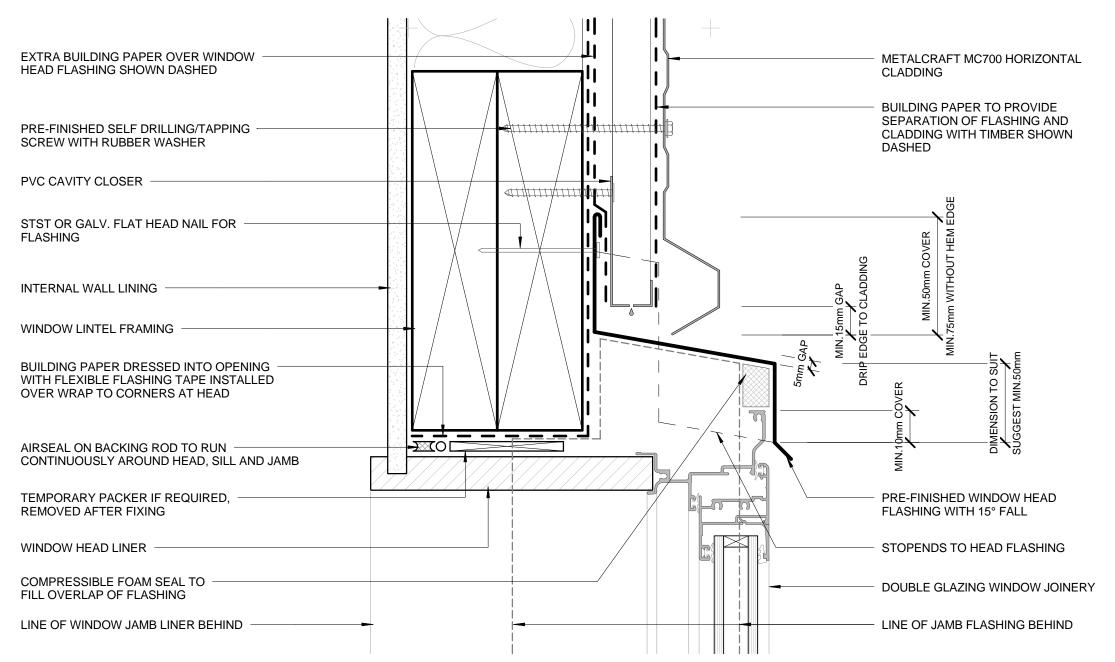


DISCLAIMER:
All details are to be used for indicative purposes only and the designer should consult both the MRM code of pratice version 2.2 /2012, E2 and all other relevant building codes Details of the supporting mechanisms are indicative only. Compliance of the supporting mechanisms is the responsibility of the designer. Construction detail can vary for wall cladding. The underlay is detailed as a single line for simplicity and is indicative only. Building paper type and method of installation should comply with underlay manufacturers recommendations and NZBC regulations.

SOFFIT

MC700 RESIDENTIAL HORIZONTAL CLADDING

Sheet **02 / 23** Reference RHMC700 Date 2014 Scale 1:2





DISCLAIMER:

All details are to be used for indicative purposes only and the designer should consult both the MRM code of pratice version 2.2 /2012, E2 and all other relevant building codes

Details of the supporting mechanisms are indicative only. Compliance of the supporting mechanisms is the responsibility of the designer. Construction detail can vary for wall cladding. The underlay is detailed as a single line for simplicity and is indicative only. Building paper type and method of installation should comply with underlay manufacturers recommendations and NZBC regulations

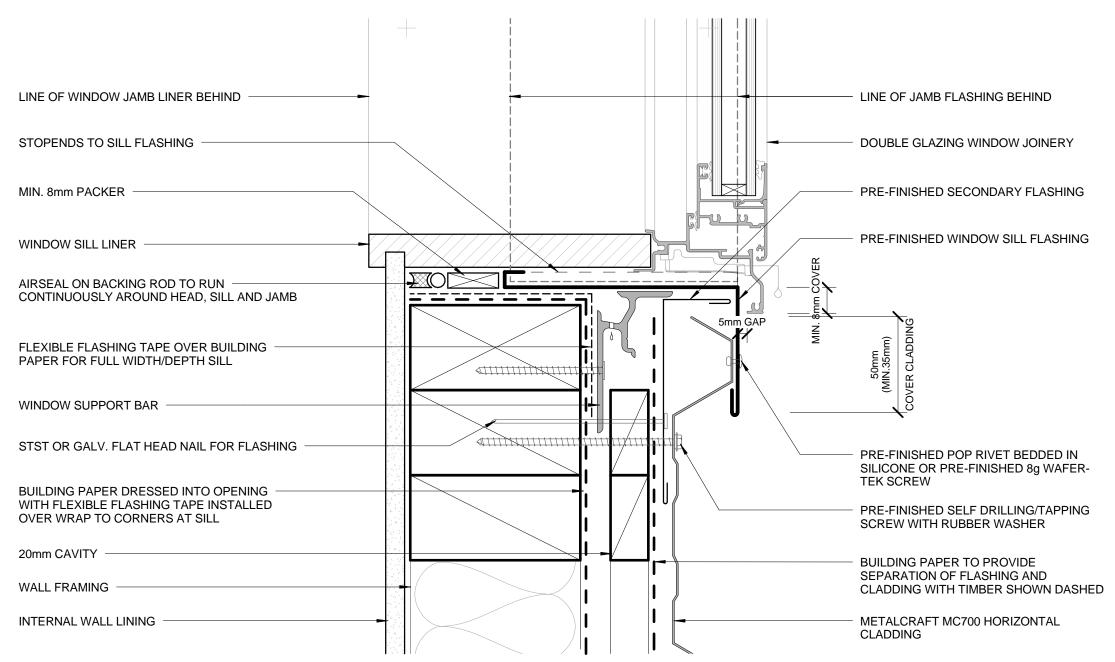
FLUSH WINDOW HEAD

Reference RHMC700 Date 2014 Scale 1:2

MC700

Sheet **03 / 23**

RESIDENTIAL HORIZONTAL CLADDING





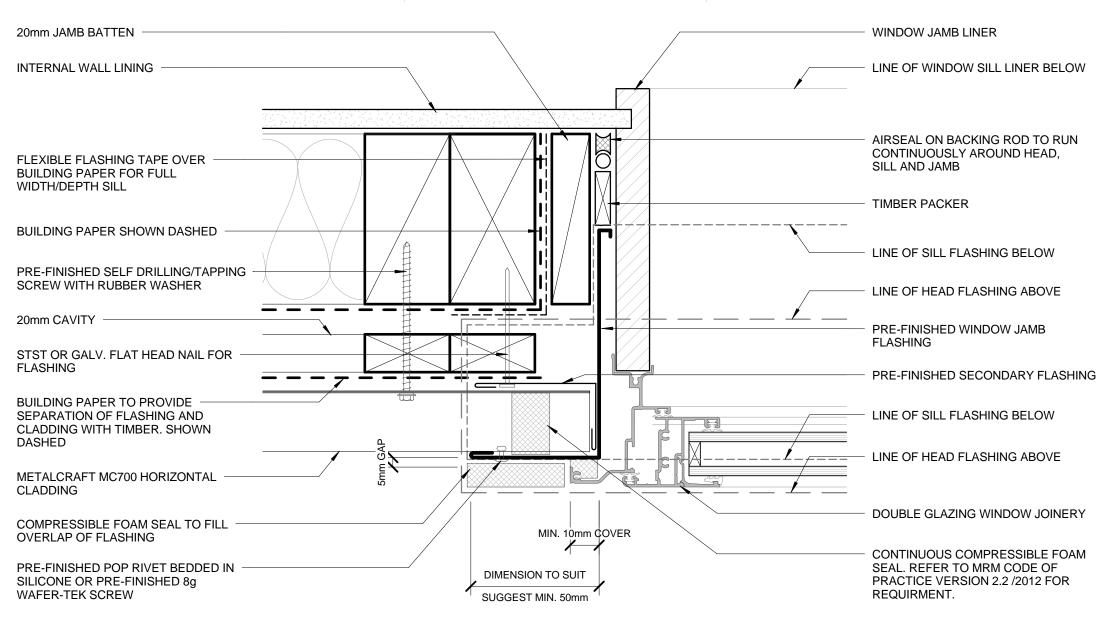
All details are to be used for indicative purposes only and the designer should consult both the MRM code of pratice version 2.2 /2012, E2 and all other relevant building codes

Details of the supporting mechanisms are indicative only. Compliance of the supporting mechanisms is the responsibility of the designer. Construction detail can vary for wall cladding. The underlay is detailed as a single line for simplicity and is indicative only. Building paper type and method of installation should comply with underlay manufacturers recommendations and NZBC regulations

FLUSH WINDOW SILL

MC700 RESIDENTIAL HORIZONTAL CLADDING

Sheet **04 / 23** Reference RHMC700 Date 2014 Scale 1:2



MC700

- BUILDING PAPER IS THE COMMON GENERIC NAME FOR PERMEABLE ROOF AND WALL UNDERLAYS. PLEASE REFER TO NZBC E2/AS1 AND MRM CODE OF PRACTICE VERSION 2.2 /2012.



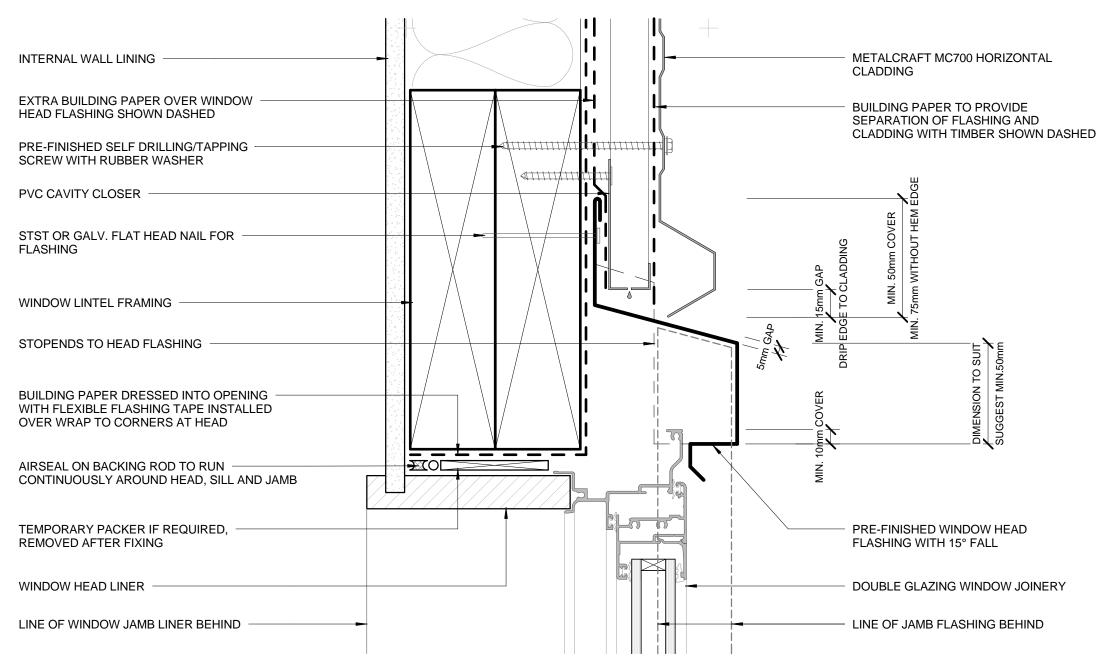
DISCLAIME

All details are to be used for indicative purposes only and the designer should consult both the MRM code of pratice version 2.2 /2012, E2 and all other relevant building codes
Details of the supporting mechanisms are indicative only. Compliance of the supporting mechanisms is the responsibility of the designer. Construction detail can vary for wall cladding. The underlay is detailed as a single line for simplicity and is indicative only. Building paper type and method of installation should comply with underlay manufacturers recommendations and NZBC regulations.

FLUSH WINDOW JAMB

RESIDENTIAL HORIZONTAL CLADDING

Reference RHMC700 Date 2014 Scale 1:2 Sheet **05 / 23**





DISCLAIMER:

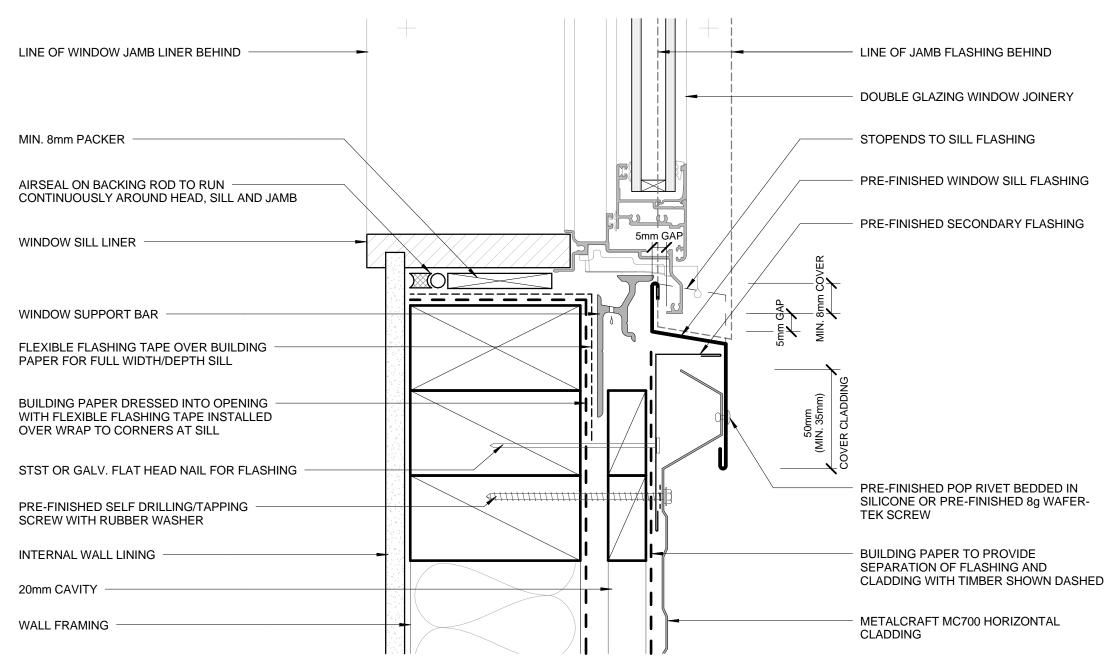
All details are to be used for indicative purposes only and the designer should consult both the MRM code of pratice version 2.2 /2012, E2 and all other relevant building codes

Details of the supporting mechanisms are indicative only. Compliance of the supporting mechanisms is the responsibility of the designer. Construction detail can vary for wall cladding. The underlay is detailed as a single line for simplicity and is indicative only. Building paper type and method of installation should comply with underlay manufacturers recommendations and NZBC regulations.

RECESSED WINDOW HEAD

MC700 RESIDENTIAL HORIZONTAL CLADDING

Sheet 06 / 23 Reference RHMC700 Date 2014 Scale 1:2



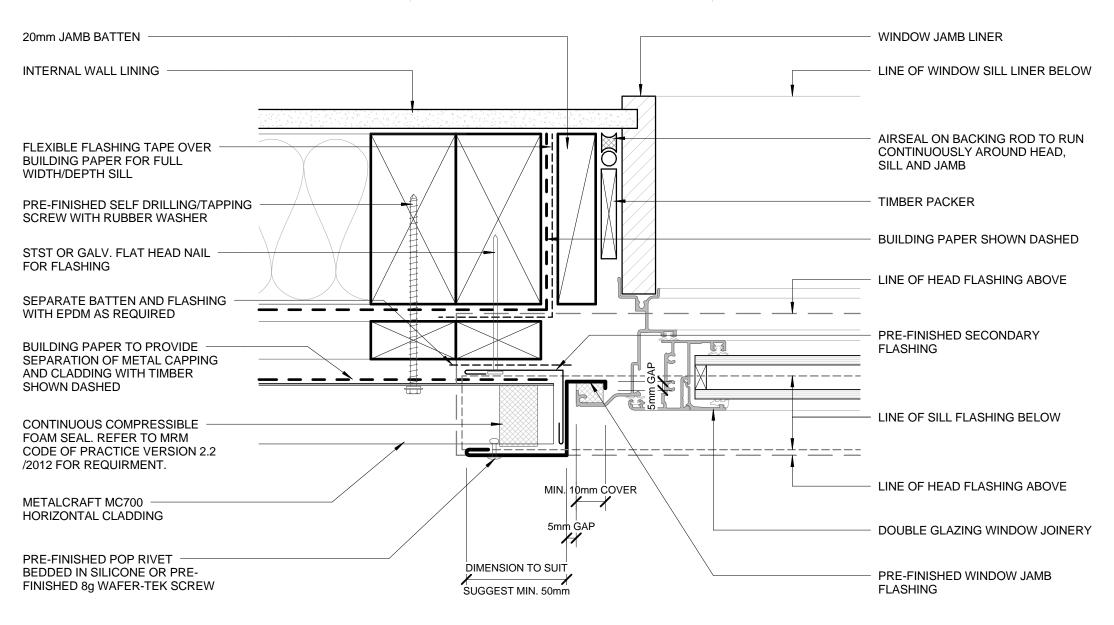


All details are to be used for indicative purposes only and the designer should consult both the MRM code of pratice version 2.2 /2012, E2 and all other relevant building codes Details of the supporting mechanisms are indicative only. Compliance of the supporting mechanisms is the responsibility of the designer. Construction detail can vary for wall cladding. The underlay is detailed as a single line for simplicity and is indicative only. Building paper type and method of installation should comply with underlay manufacturers recommendations and NZBC regulations

RECESSED WINDOW SILL

MC700 RESIDENTIAL HORIZONTAL CLADDING

Sheet **07 / 23** Reference RHMC700 Date 2014 Scale 1:2





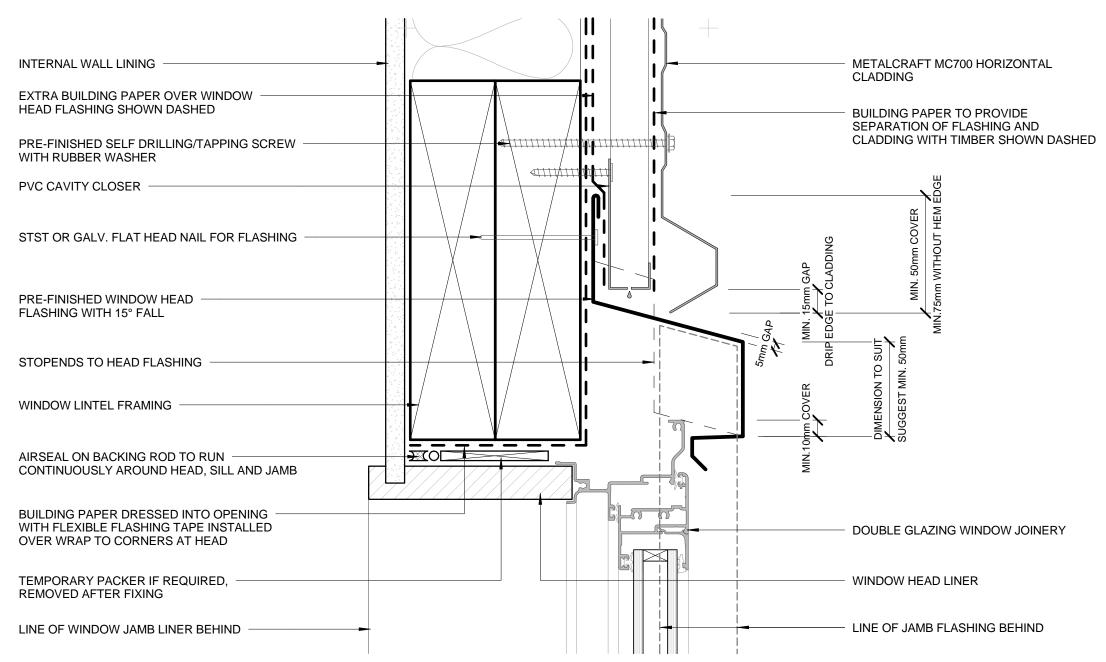
DISCLAIMER:

All details are to be used for indicative purposes only and the designer should consult both the MRM code of pratice version 2.2 (2012, E2 and all other relevant building codes Details of the supporting mechanisms are indicative only. Compliance of the supporting mechanisms is the responsibility of the designer. Construction detail can vary for wall cladding. The underlay is detailed as a single line for simplicity and is indicative only. Building paper type and method of installation should comply with underlay manufacturers recommendations and NZBC regulations.

RECESSED WINDOW JAMB

MC700 RESIDENTIAL HORIZONTAL CLADDING

Reference RHMC700 Date 2014 Scale 1:2 Sheet **08 / 23**





DISCLAIMER:

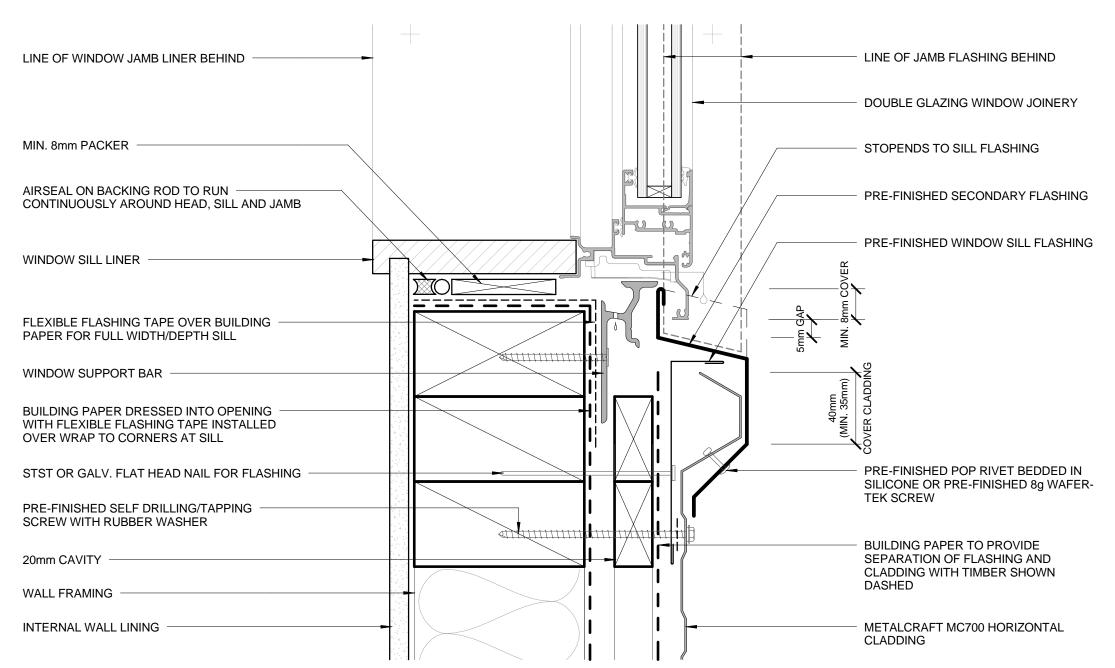
All details are to be used for indicative purposes only and the designer should consult both the MRM code of pratice version 2.2 /2012, E2 and all other relevant building codes

Details of the supporting mechanisms are indicative only. Compliance of the supporting mechanisms is the responsibility of the designer. Construction detail can vary for wall cladding. The underlay is detailed as a single line for simplicity and is indicative only. Building paper type and method of installation should comply with underlay manufacturers recommendations and NZBC regulations.

BUTT WINDOW HEAD

MC700 RESIDENTIAL HORIZONTAL CLADDING

Sheet **09 / 23** Reference RHMC700 Date 2014 Scale 1:2



MC700

- BUILDING PAPER IS THE COMMON GENERIC NAME FOR PERMEABLE ROOF AND WALL UNDERLAYS. PLEASE REFER TO NZBC E2/AS1 AND MRM CODE OF PRACTICE VERSION 2.2 /2012.



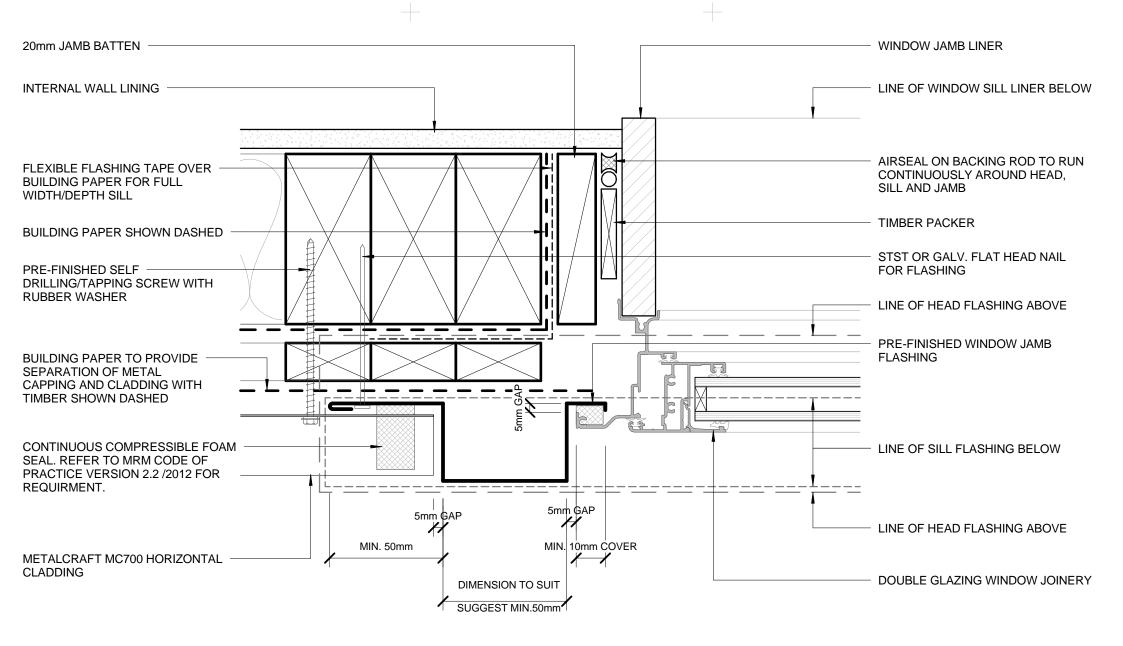
DISCLAIMER:

All details are to be used for indicative purposes only and the designer should consult both the MRM code of pratice version 2.2 /2012, E2 and all other relevant building codes

Details of the supporting mechanisms are indicative only. Compliance of the supporting mechanisms is the responsibility of the designer. Construction detail can vary for wall cladding. The underlay is detailed as a single line for simplicity and is indicative only. Building paper type and method of installation should comply with underlay manufacturers recommendations and NZBC regulations.

BUTT WINDOW SILL RESIDENTIAL HORIZONTAL CLADDING

Reference RHMC700 Date 2014 Scale 1:2 Sheet 10 / 23





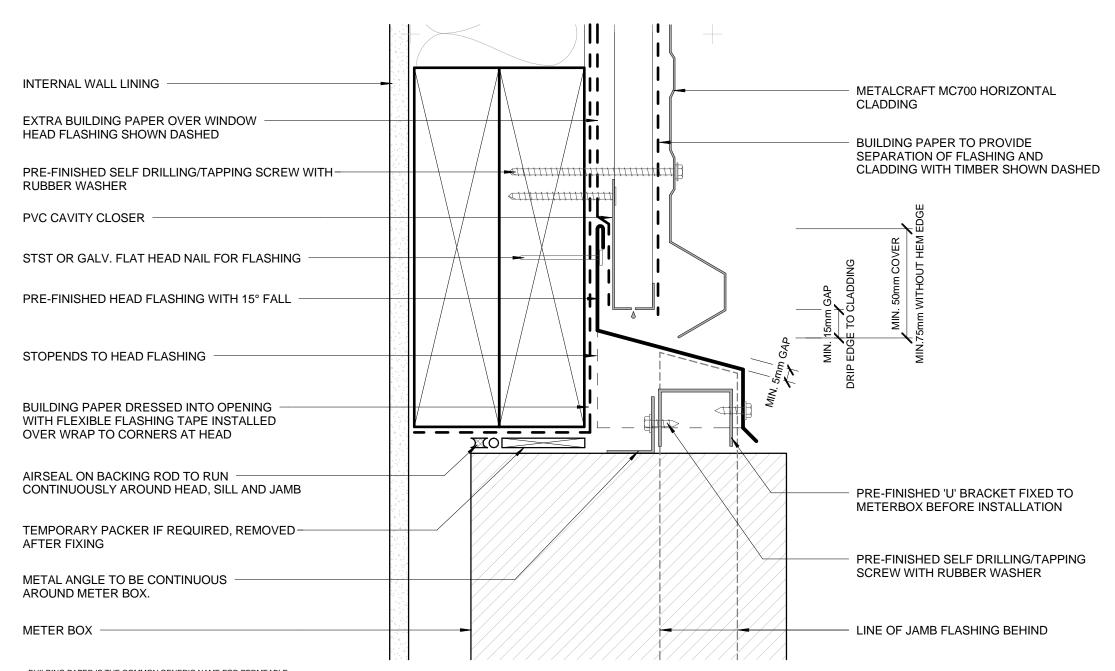
DISCLAIMER:

All details are to be used for indicative purposes only and the designer should consult both the MRM code of pratice version 2.2 /2012, E2 and all other relevant building codes Details of the supporting mechanisms are indicative only. Compliance of the supporting mechanisms is the responsibility of the designer. Construction detail can vary for wall cladding. The underlay is detailed as a single line for simplicity and is indicative only. Building paper type and method of installation should comply with underlay manufacturers recommendations and NZBC regulations.

BUTT WINDOW JAMB

MC700 RESIDENTIAL HORIZONTAL CLADDING

Reference RHMC700 Date 2014 Scale 1:2 Sheet 11/23





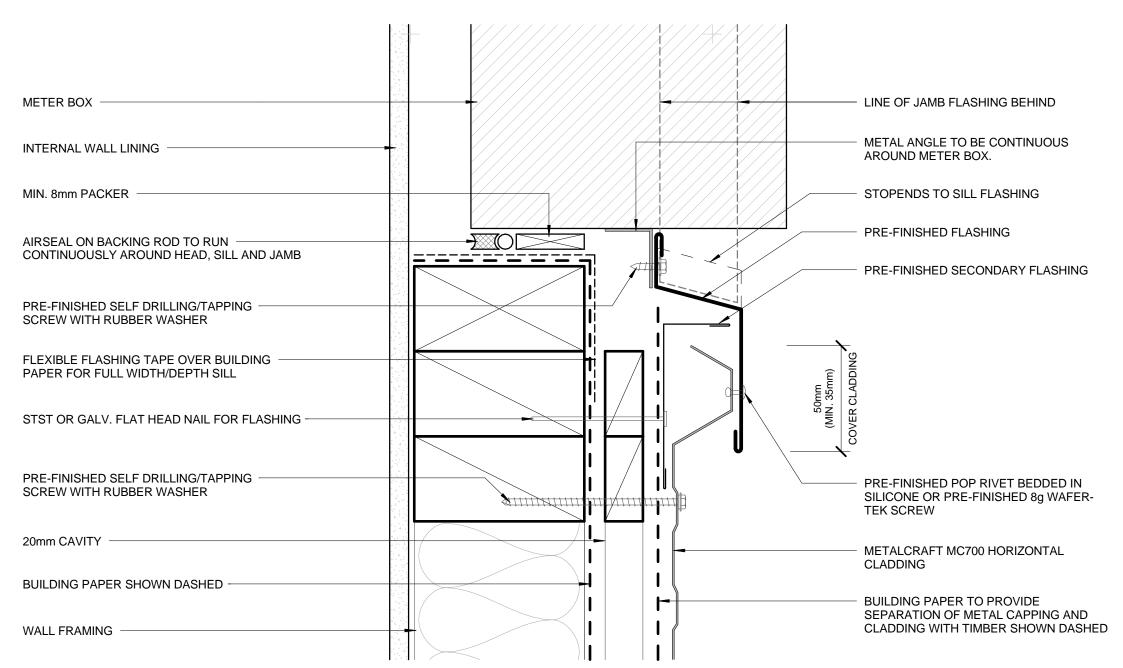
All details are to be used for indicative purposes only and the designer should consult both the MRM code of pratice version 2.2 /2012, E2 and all other relevant building codes

Details of the supporting mechanisms are indicative only. Compliance of the supporting mechanisms is the responsibility of the designer. Construction detail can vary for wall cladding. The underlay is detailed as a single line for simplicity and is indicative only. Building paper type and method of installation should comply with underlay manufacturers recommendations and NZBC regulations.

METERBOX HEAD

MC700 RESIDENTIAL HORIZONTAL CLADDING

Sheet 12 / 23 Reference RHMC700 Date 2014 Scale 1:2





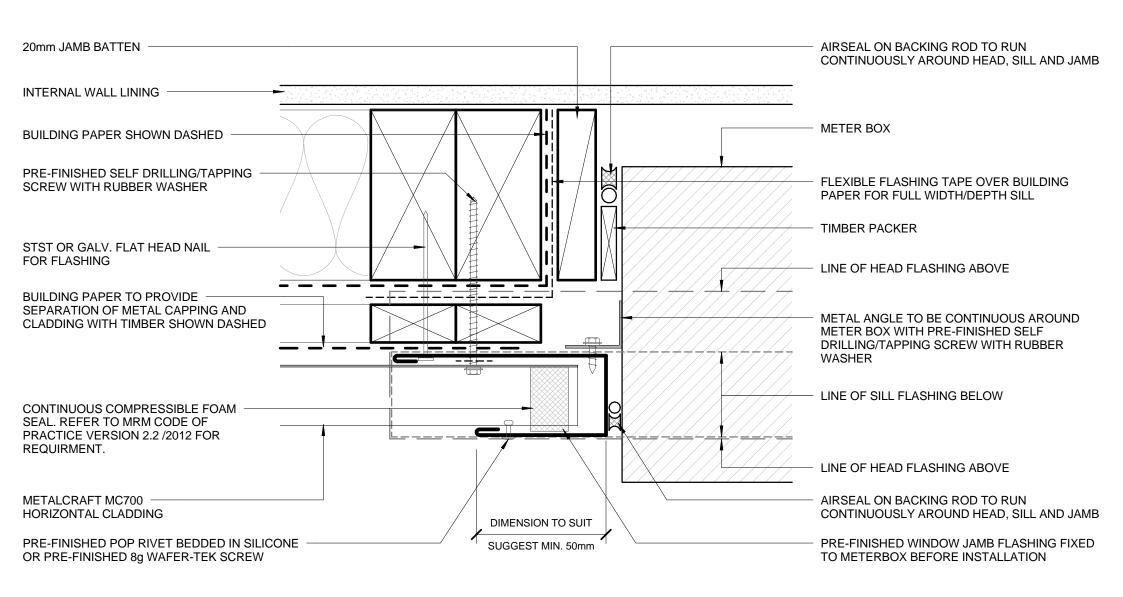
All details are to be used for indicative purposes only and the designer should consult both the MRM code of pratice version 2.2 /2012, E2 and all other relevant building codes

Details of the supporting mechanisms are indicative only. Compliance of the supporting mechanisms is the responsibility of the designer. Construction detail can vary for wall cladding. The underlay is detailed as a single line for simplicity and is indicative only. Building paper type and method of installation should comply with underlay manufacturers recommendations and NZBC regulations.

METERBOX SILL

MC700 RESIDENTIAL HORIZONTAL CLADDING

Sheet 13 / 23 Reference RHMC700 Date 2014 Scale 1:2





DISCLAIMER

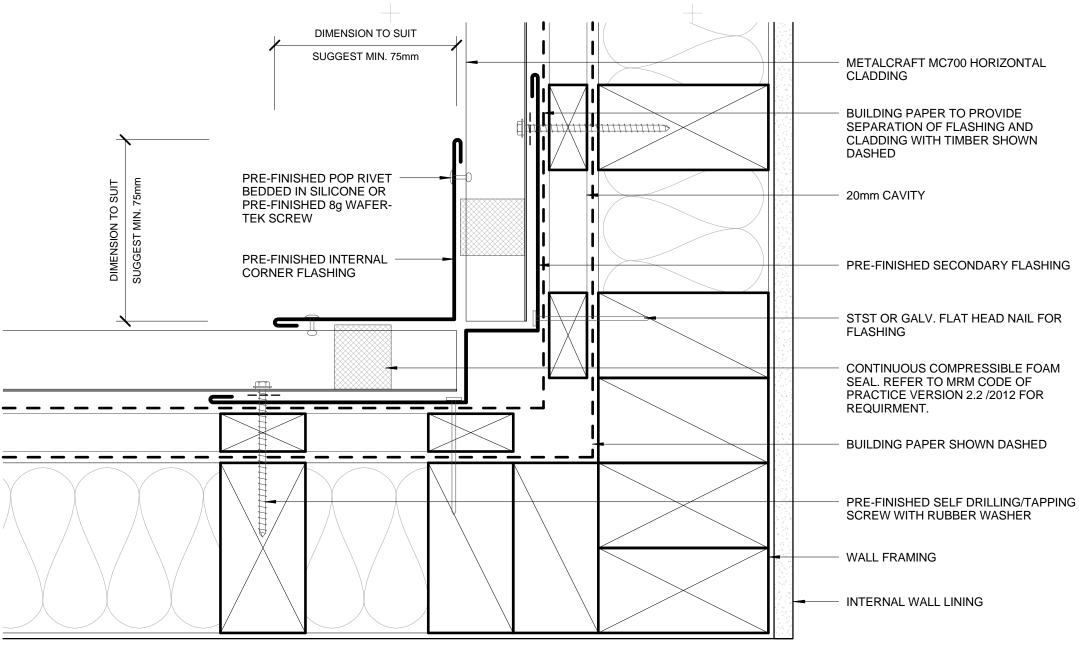
All details are to be used for indicative purposes only and the designer should consult both the MRM code of pratice version 2.2 /2012, E2 and all other relevant building codes
Details of the supporting mechanisms are indicative only. Compliance of the supporting mechanisms is the responsibility of the designer. Construction detail can vary for wall cladding. The underlay is detailed as a single line for simplicity and is indicative only. Building paper type and method of installations building and NTPG conditions.

METERBOX JAMB

MC700 RESIDENTIAL HORIZONTAL CLADDING

Reference RHMC700 Date 2014 Scale 1:2 Sheet 1

Sheet 14 / 23





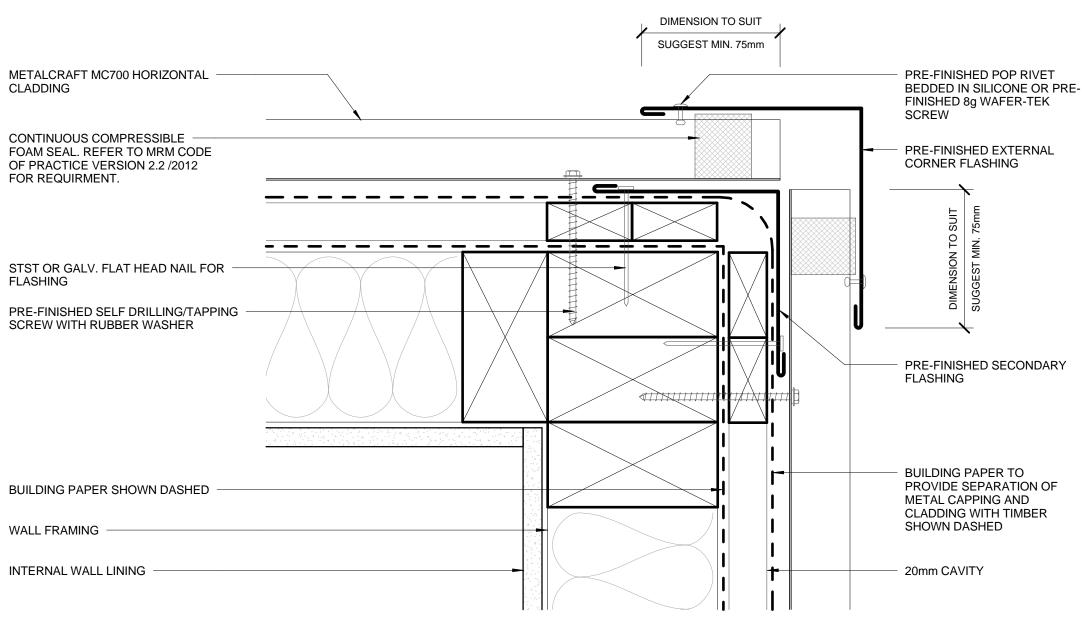
DISCLAIMER:
All details are to be used for indicative purposes only and the designer should consult both the MRM code of pratice version 2.2 /2012, E2 and all other relevant building codes
Details of the supporting mechanisms are indicative only. Compliance of the supporting mechanisms

is the responsibility of the designer. Construction detail can vary for wall cladding. The underlay is detailed as a single line for simplicity and is indicative only. Building paper type and method of installation should comply with underlay manufacturers recommendations and NZBC regulations.

INTERNAL CORNER

MC700 RESIDENTIAL HORIZONTAL CLADDING

Sheet 15 / 23 Reference RHMC700 Date 2014 Scale 1:2





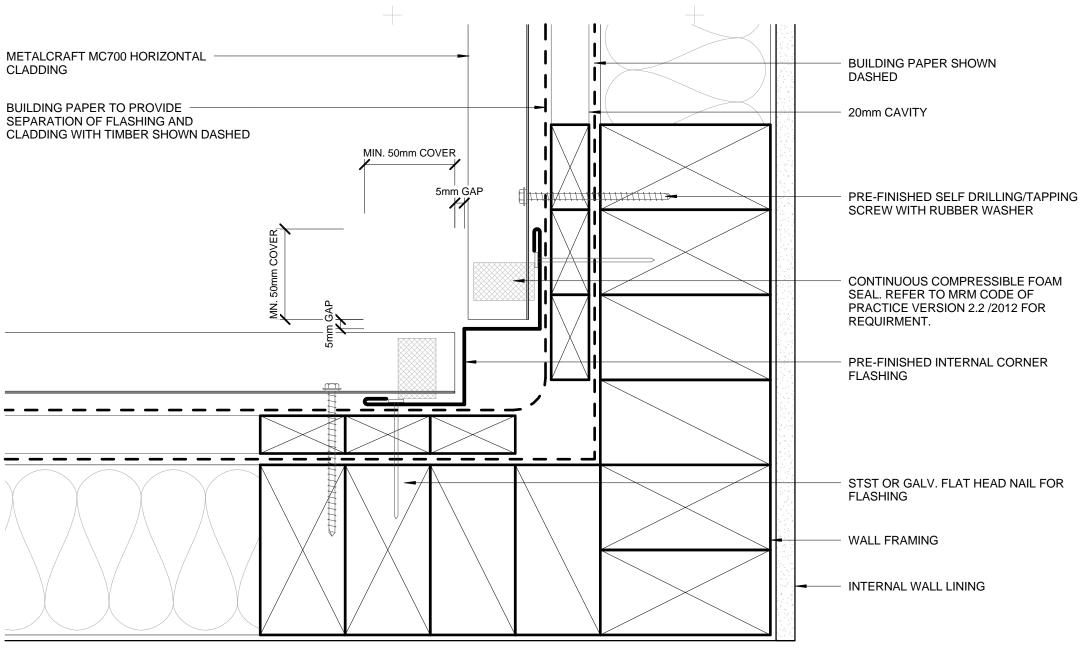
DISCLAIMER:
All details are to be used for indicative purposes only and the designer should consult both the MRM code of pratice version 2.2 /2012, E2 and all other relevant building codes Details of the supporting mechanisms are indicative only. Compliance of the supporting mechanisms is the responsibility of the designer. Construction detail can vary for wall cladding. The underlay is detailed as a single line for simplicity and is indicative only. Building paper type and method of installation should comply with underlay manufacturers recommendations and NZBC regulations.

MC700

EXTERNAL CORNER RESIDENTIAL HORIZONTAL CLADDING

Reference RHMC700 Date 2014 Scale 1:2

Sheet 16 / 23





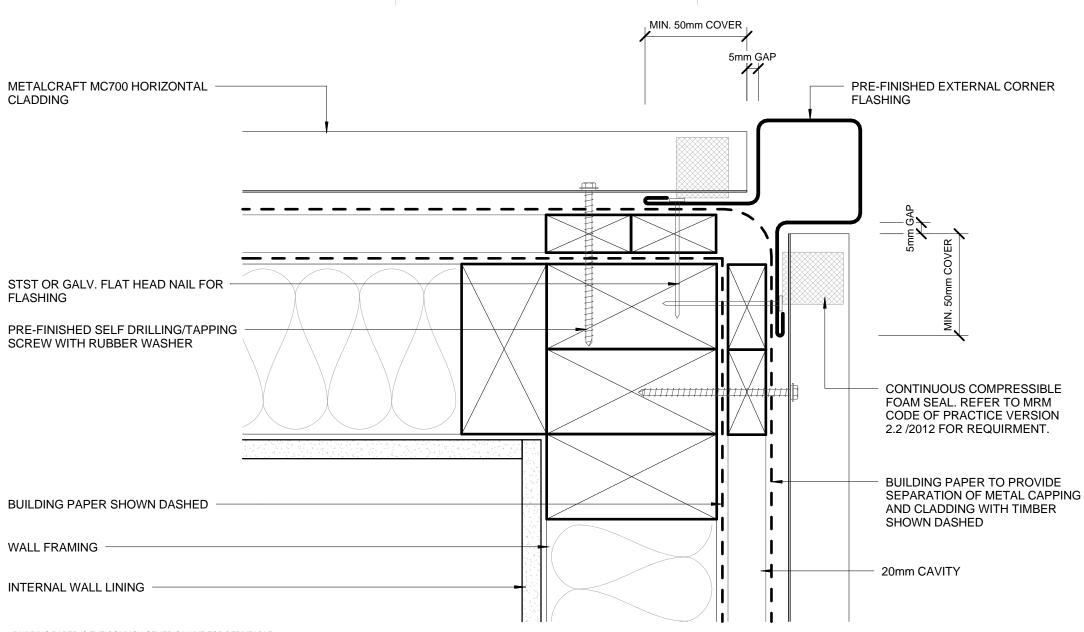
DISCLAIMER:
All details are to be used for indicative purposes only and the designer should consult both the MRM code of pratice version 2.2 /2012, E2 and all other relevant building codes
Details of the supporting mechanisms are indicative only. Compliance of the supporting mechanisms is the responsibility of the designer. Construction detail can vary for wall cladding. The underlay is

detailed as a single line for simplicity and is indicative only. Building paper type and method of installation should comply with underlay manufacturers recommendations and NZBC regulations.

INTERNAL CORNER BOX TYPE

MC700 RESIDENTIAL HORIZONTAL CLADDING

Sheet 17 / 23 Reference RHMC700 Date 2014 Scale 1:2





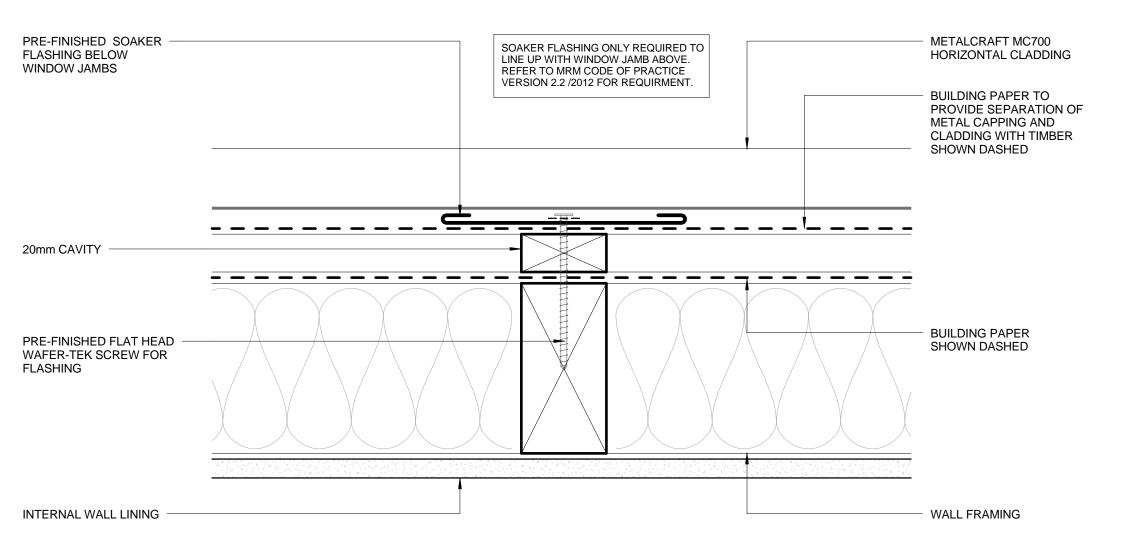
DISCLAIMER:
All details are to be used for indicative purposes only and the designer should consult both the MRM code of pratice version 2.2 /2012, E2 and all other relevant building codes
Details of the supporting mechanisms are indicative only. Compliance of the supporting mechanisms is the responsibility of the designer. Construction detail can vary for wall cladding. The underlay is detailed as a single line for simplicity and is indicative only. Building paper type and method of installation should comply with underlay manufacturers recommendations and NZBC regulations.

EXTERNAL CORNER BOX TYPE

MC700

RESIDENTIAL HORIZONTAL CLADDING

Sheet 18 / 23 Reference RHMC700 Date 2014 Scale 1:2



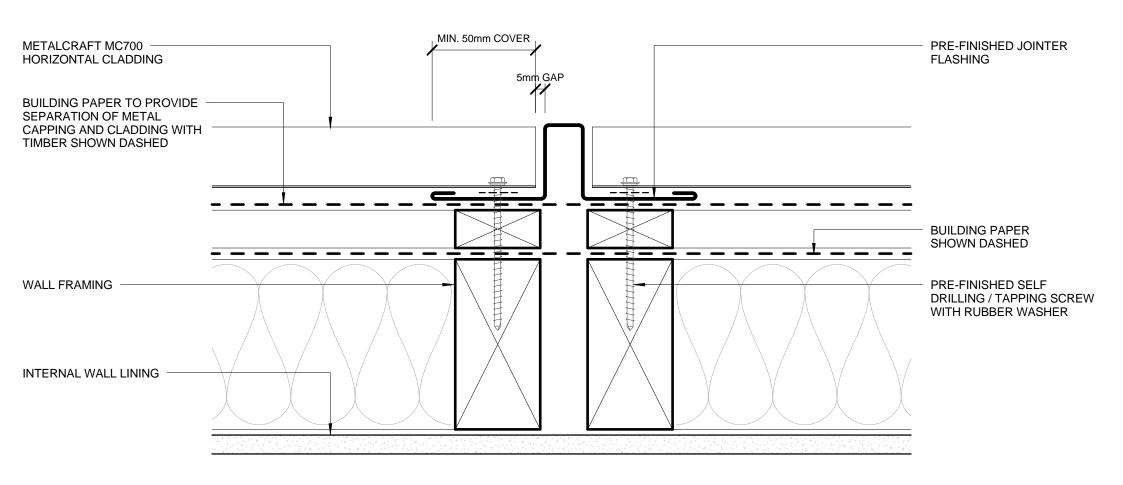


DISCLAIMER:
All details are to be used for indicative purposes only and the designer should consult both the MRM code of pratice version 2.2 /2012, E2 and all other relevant building codes
Details of the supporting mechanisms are indicative only. Compliance of the supporting mechanisms is the responsibility of the designer. Construction detail can vary for wall cladding. The underlay is detailed as a single line for simplicity and is indicative only. Building paper type and method of installation should comply with underlay manufacturers recommendations and NZBC regulations.

SOAKER FLASHING

MC700 RESIDENTIAL HORIZONTAL CLADDING

Sheet 19 / 23 Reference RHMC700 Date 2014 Scale 1:2



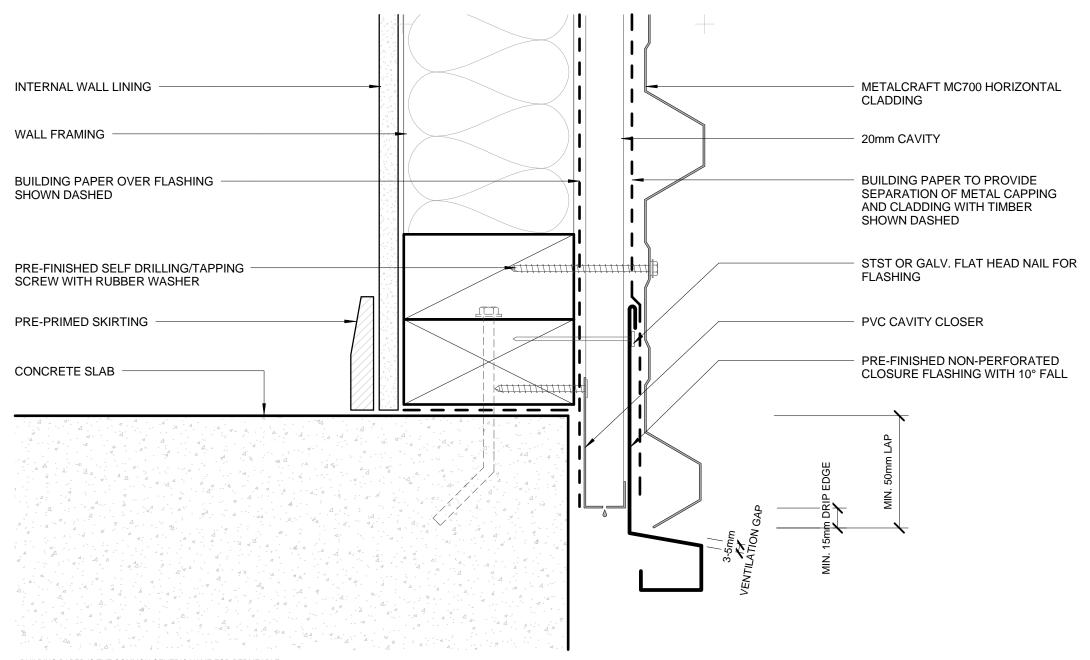


DISCLAIMER:
All details are to be used for indicative purposes only and the designer should consult both the MRM code of pratice version 2.2 /2012, E2 and all other relevant building codes
Details of the supporting mechanisms are indicative only. Compliance of the supporting mechanisms is the responsibility of the designer. Construction detail can vary for wall cladding. The underlay is detailed as a single line for simplicity and is indicative only. Building paper type and method of installation should comply with underlay manufacturers recommendations and NZBC regulations.

VERTICAL BUTT JOINT

MC700 RESIDENTIAL HORIZONTAL CLADDING

Sheet **20 / 23** Reference RHMC700 Date 2014 Scale 1:2





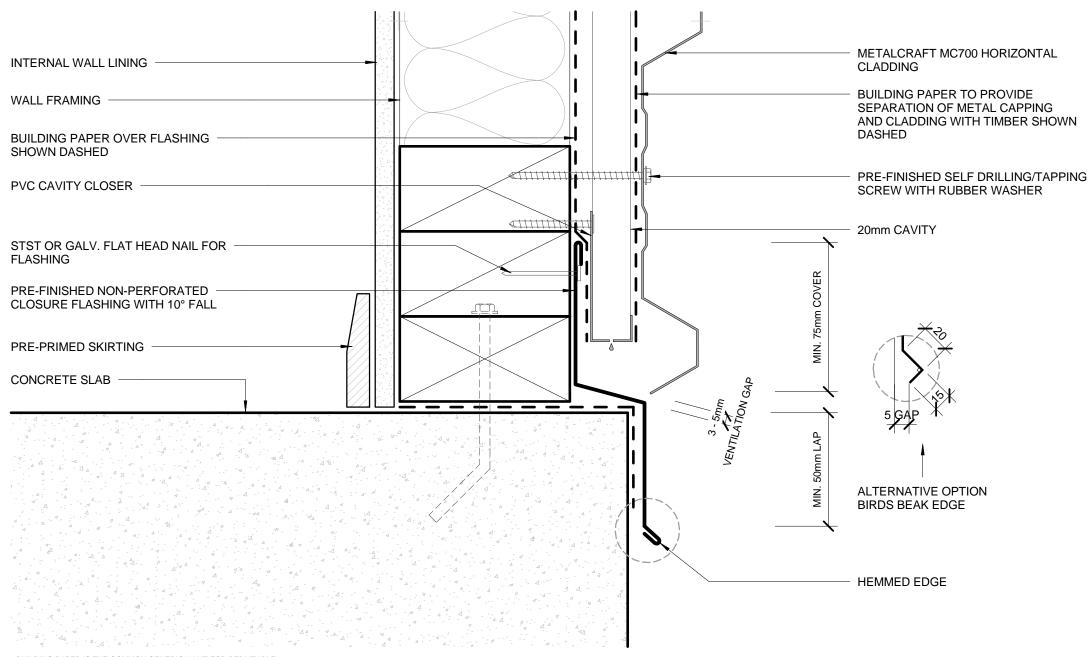
DISCLAIMER:
All details are to be used for indicative purposes only and the designer should consult both the MRM code of pratice version 2.2 /2012, E2 and all other relevant building codes
Details of the supporting mechanisms are indicative only. Compliance of the supporting mechanisms is the responsibility of the designer. Construction detail can vary for wall cladding. The underlay is detailed as a single line for simplicity and is indicative only. Building paper type and method of installation should comply with underlay manufacturers recommendations and NZBC regulations.

BOTTOM OF CLADDING (FLUSH)

MC700

RESIDENTIAL HORIZONTAL CLADDING

Sheet **21 / 23** Reference RHMC700 Date 2014 Scale 1:2



MC700

- BUILDING PAPER IS THE COMMON GENERIC NAME FOR PERMEABLE ROOF AND WALL UNDERLAYS. PLEASE REFER TO NZBC E2/AS1 AND MRM CODE OF PRACTICE VERSION 2.2 /2012.



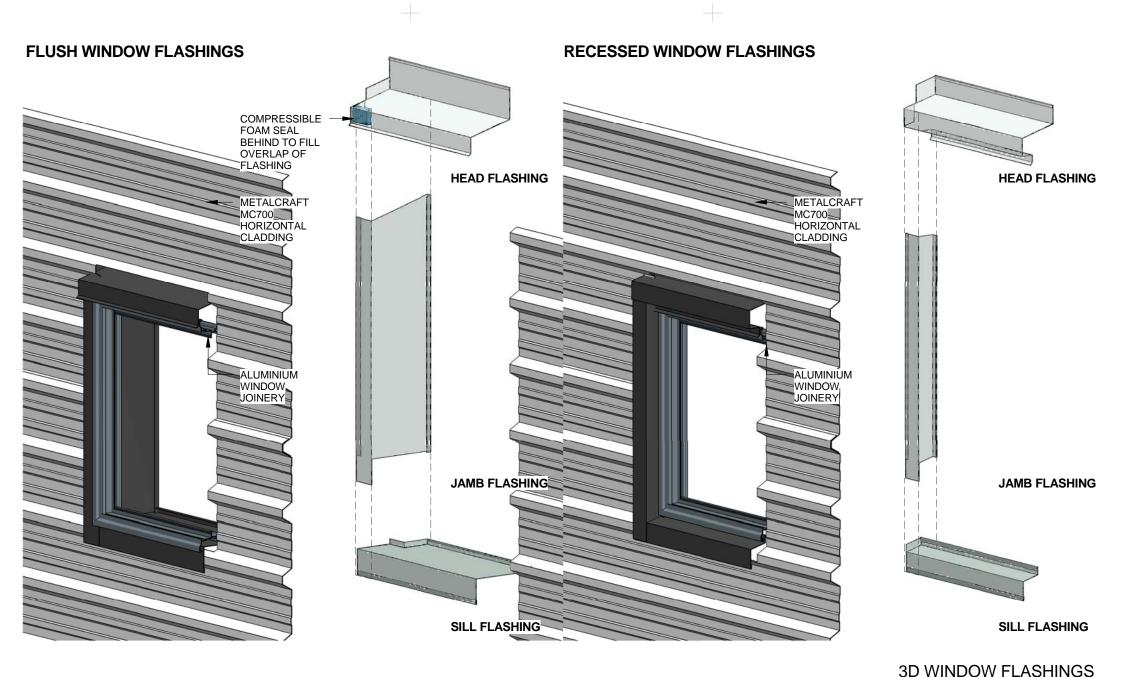
DISCLAIMER:
All details are to be used for indicative purposes only and the designer should consult both the MRM code of pratice version 2.2 /2012, E2 and all other relevant building codes
Details of the supporting mechanisms are indicative only. Compliance of the supporting mechanisms is the responsibility of the designer. Construction detail can vary for wall cladding. The underlay is detailed as a single line for simplicity and is indicative only. Building paper type and method of

installation should comply with underlay manufacturers recommendations and NZBC regulations.

BOTTOM OF CLADDING (RECESSED)

RESIDENTIAL HORIZONTAL CLADDING

Sheet **22 / 23** Reference RHMC700 Date 2014 Scale 1:2





DISCLAIMER:
All details are to be used for indicative purposes only and the designer should consult both the MRM code of pratice version 2.2 /2012, E2 and all other relevant building codes
Details of the supporting mechanisms are indicative only. Compliance of the supporting mechanisms is the responsibility of the designer. Construction detail can vary for wall cladding. The underlay is detailed as a single line for simplicity and is indicative only. Building paper type and method of

MC700

RESIDENTIAL HORIZONTAL CLADDING

Sheet **23 / 23** Reference RHMC700 Date 2014